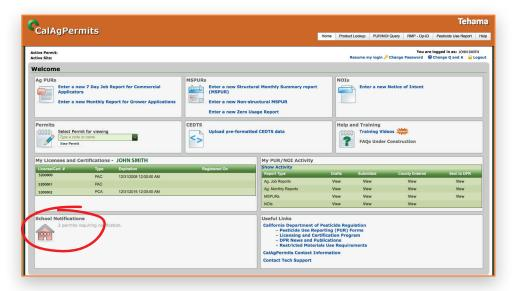
calagpermits.org

Pesticide Use Near Schools and Child Care Facilities Easy-to-use Quick Overview



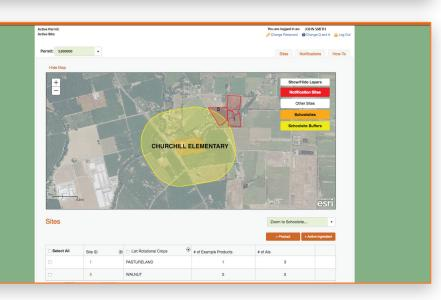
Login to calagpermits.org

Once you log-in, you will notice a new panel for School Notifications that will tell you how many of your permits require schoolsite notifications.

Click on the School Notifications icon to begin; Growers and their Authorized Representatives can complete this process.

If you don't have a login, contact your County Agricultural Commissioner to get one.

CalAgPermits Home Query• RMP - Op-ID Pesticide Use Report• Maps• Admin• Help▼ Active Permi Active Site: You are logged in as: JOHN SMITH and A 🔒 Log Ou Permit: 5200000 Startup Wizard Welcome to the Pesticide Use Near Schools and Child Care Facilities notification generator. The notification rules require you to identify all pesticide active ingredients (registered and exempt, including spray adjuvants) that you plan to use during the upcoming notification period (July 2018 - June 2019), and to identify one or more example products for each active ingredient. This process helps you to build those lists based on the pesticides listed on your permit and pesticide products you have used in the last two years. Once this init process is complete, you will need to use the Sites to labove right) to review each site for which you max to fully a school or child care facility to ensure that all pesticides you plan to use are listed. Then you can prepare, review, and submit your notifications using the Notifications tab. Check the How To tab for more detailed instructions on using this notifications generator. To get started, use the settings below to help pre-populate your notification(s) based on products from your current permit and past Pesticide Use Reports (PUR) Select settings to begin Include all Pesticides associated with my current active permit: 🔵 Yes 🔘 No Include products based on past Pesticide Use Reports Yes No Select Next



Startup Wizard

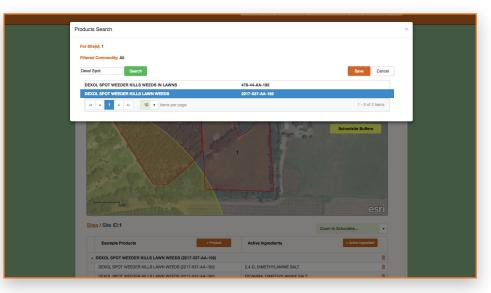
If this is the first time using the School Notifications Module, the Startup Wizard will appear and guide you though filling out your notification based on your current permit and previous Pesticide Use Reports.

Follow the on-screen instructions to get started.

Sites

After the Startup Wizard, review your Sites and click either the add Product or add Active Ingredient button. All selections made will be applied to the checked Sites.

Each Site must list all Active Ingredients and example products expected to be applied during the upcoming notification period. This includes all registered **and** exempt (25b) products.



CalAgPermite									
CalAgPermits		Home	Query ¥	RMP - Op-ID	Pesticide Use R	Report ¥	Maps v	Admin 🔻	Help 🔻
e Permit: e Site:							s: JOHN SI		🔒 Log Out
rmit: 5200000 🔻					S	ites	Notificati	ons	How-To
0-1									
Schoolsites									
School	Status		Action		Amended				
CHURCHILL ELEMENTARY		Submitted		Amend		0			
CHURCHILL ELEMENTARY		Not Submitted		Create		0			
CHURCHILL ELEMENTART		NOT SUD	mitteu		eate	U			
н ч 1 н н 10	 items per page 						1 - 2 c	f 2 items	
Notifications Sent									
Date	School					Туре			
12/20/2017	CHURCHILL ELEMENTARY					Annual		View	
н н 1 р н 10	✓ items per page						1-10	f 1 items	

<u>_</u>	CalAgPermits		Tehama					
CalAgPermits			Query *	RMP - Op-ID	Pesticide Use Report ¥	Марь 🔻	Admin ¥	Help ¥
Active Permit: Active Site:					You are logged in Change Passwor			🔒 Log Out
					Sites	Notificat	ions	How-To
Verify Contact Information								
Please verify the contact information below and	l update as necessary. This contact informat	tion is use	d ONLY for	school notificat	ions and does not affec	t the inform	nation on ye	our permit
or operator id. The contact information present details for someone in your organization who is	ed here will be shared with the schools and	child care	facilities to	whom you send	i notifications, so please			
Grower Name:	JOHN SMITH							
Attention:	John Haasbeek							
Address1:	25179 68TH AVENUE							
Address2:								
City:	LOS MOLINOS							
Zip:	CA							
Zip:	96055							
Phone:	530-555-1234							
Email:								
	Continue	Cano	al					

Sites

When adding a new product, all active ingredients will automatically be included for your convenience. When adding an active ingredient, a sample product needs to be manually selected.

Information flags provide additional suggestions or indicate if any product information is incomplete.

Notifications

Once all product information has been added, an annual or amended notification can be automatically generated and submitted.

Just click the Create or Amend link from the Schoolsites grid to generate the required notification PDF file.

Please be sure to review all information and assure that it is correct before approving and sending to the appropriate schoolsite.

Verify Contact Information

When prompted, verify your contact information and update if necessary. This contact information is used **ONLY** for school notifications and does not affect the information on your permit or operator id. The contact information presented here will be shared with the schools and child care facilities to whom you send notifications, so please make sure to provide contact details for someone in your organization who is familiar with the notification contents and can answer questions if contacted by a school.

For more information about Pesticide Use Near Schools please contact your County Agricultural Commissioner or visit: **www.cdpr.ca.gov/schoolnotify**