BURLINGAME HILLS SEWER MAINTENANCE DISTRICT

Information on Proposed Sewer Service Rate Increase for Fiscal Year 2020-21

To be Considered by the County of San Mateo Board of Supervisors during a Public Hearing on:

Tuesday, July 21, 2020 at 9:00 a.m.
Board of Supervisors Chambers
Hall of Justice and Records
400 County Center, Redwood City



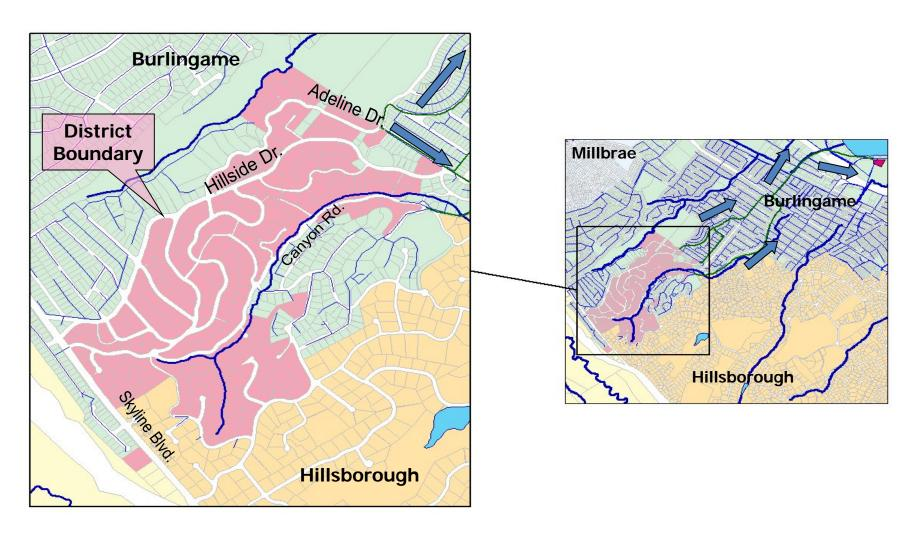
<u>OVERVIEW</u>

- District Information
- District Funding
- Programs, Services and Compliance
- Elements of the Sewer Service Rates
 - In District Costs
 - Out of District Costs
- Proposed Rate for Consideration
- Rate Setting Timeline



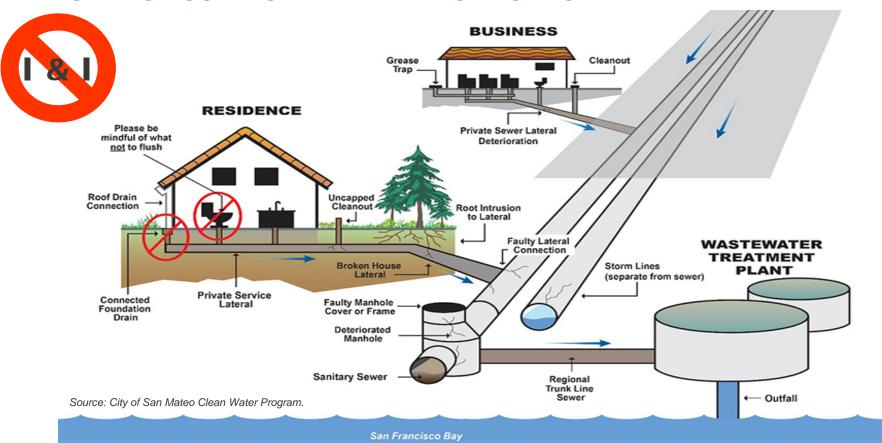
DISTRICT INFORMATION

SEWAGE FLOWS THROUGH CITY OF BURLINGAME TO THE CITY'S SEWAGE TREATMENT PLANT AT 1103 AIRPORT BOULEVARD FOR TREATMENT



DISTRICT INFORMATION – HOW DOES A SEWER SYSTEM WORK?

EACH DISTRICT RELIES ON DOWNSTREAM AGENCIES TO TRANSPORT SEWAGE COLLECTED BY THE DISTRICT TO THE TREATMENT PLANT





DISTRICT SPECIFIC STATISTICS

District	Age (yrs) *	Number of Connections	Equivalent Residential Units **	Downstream Transport Agency	Treatment Facility
Burlingame SMD	84	424	440	City of Burlingame	City of Burlingame

^{*}Age based on District formation date

District	Miles of Pipe	Percentage in Easements	Percentage in Streets
Burlingame SMD	6.6	40.57%	59.43%



^{**} Based on 2019-20 Sewer Service Charge Report

SEWER/SANITATION DISTRICTS IN COUNTY GOVERNMENT

EACH DISTRICT IS AN INDEPENDENT ENTITY WITH ITS OWN SEPARATE BUDGET

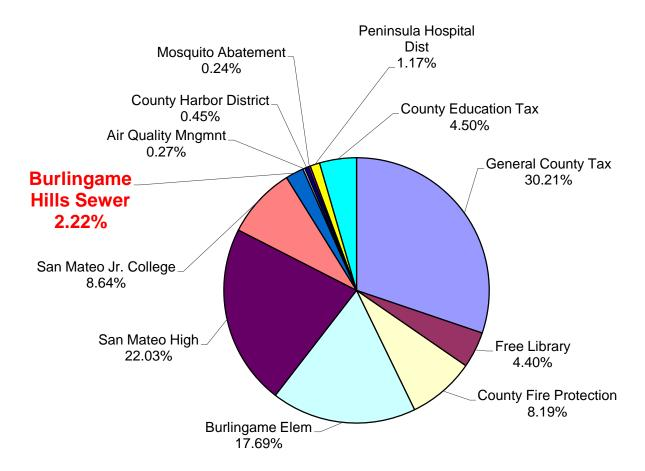
- Each District's Governing Board is the Board of Supervisors
- ➤ The District receives Sewer Service Charges and limited property taxes within the District boundaries to fund sewer service
- ➤ The Sewer Service Charges are a Fee For Service, Not a Tax
- ➤ The District collects Sewer Service Charges on the Tax Bill because it is least costly way to collect the fee



WHERE DOES MY PROPERTY TAX MONEY

GO?

BHSMD Sample Property Tax Allocation (TRA 054-004)



Note: BHSMD allocation of a portion (2.22%) of the property tax is approximately \$75,400 per year.



- Regular financial and operational updates to representatives of the Burlingame Hills Improvements Association (BHIA)
- Construction completed on 23 critical spot repairs
- Paid \$95,637 annual loan payment to the State Revolving Fund for the completed Adeline Drive/Canyon Road Sewer Capacity Improvement Project (\$2.3 million loan)
- Contributed to the purchase of shared maintenance equipment (Vac-Con flusher-vacuum truck)
- Sanitary Sewer Overflow (SSO) Response, Reporting, Water Quality Monitoring, and Public Awareness Program
- Continue to provide 24/7 emergency response to clear blockages in private laterals and services during COVID-19 pandemic



CRITICAL SPOT REPAIRS COMPLETED IN 2019

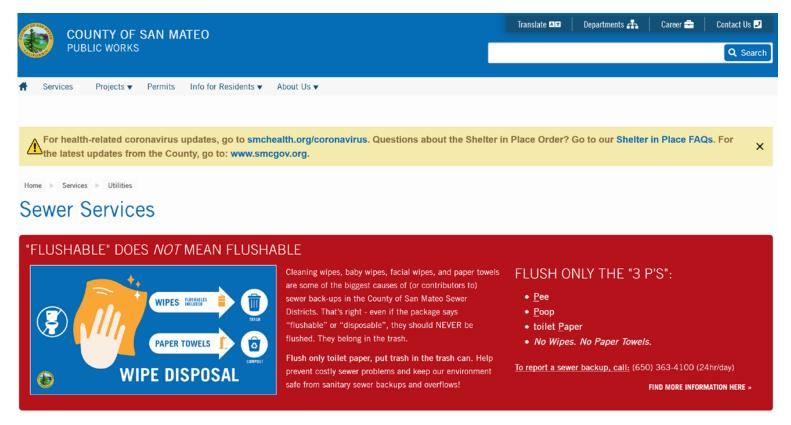




Repaired 23 sewer main pipe defects identified by Closed Circuit Television (CCTV) inspection and uncovered previously inaccessible manholes under landscaping or fences. Most defects were located in easements and involved working in private properties and difficult terrain.



POLLUTION PREVENTION/PUBLIC AWARENESS PROGRAM




In May 2020 due to COVID-19 shelter-in-place orders and to increase awareness about not flushing cleaning and sanitizing "flushable wipes" the above message was added to the sewer district website: http://www.smcgov.org/sewers



POLLUTION PREVENTION/PUBLIC AWARENESS PROGRAM





Beginning in 2012, brochures have been distributed to customers during service calls and mailed to customers upstream of a sanitary sewer overflow. Copies are also available on website at http://www.smcgov.org/sewers



SANITARY SEWER OVERFLOWS (SSO)

District	2015	2016	2017	2018	2019	2020 (to date)
BHSMD	1	2	1	2	2	0

Primary Causes of SSOs: Roots, Paper Towels, and Heavy Wipes. Preventative maintenance on District sewer mains is being performed at 6 month frequencies.



The toilet is only meant to flush the three P's-pee, poop and paper.

DISTRICT EXPENSES

IN DISTRICT COSTS:

- Operation and Maintenance
- > Regulation Compliance
- > District Projects



OUT OF DISTRICT COSTS:

- Sewage Transport and Treatment
- > Downstream Agency Capital Improvement Projects



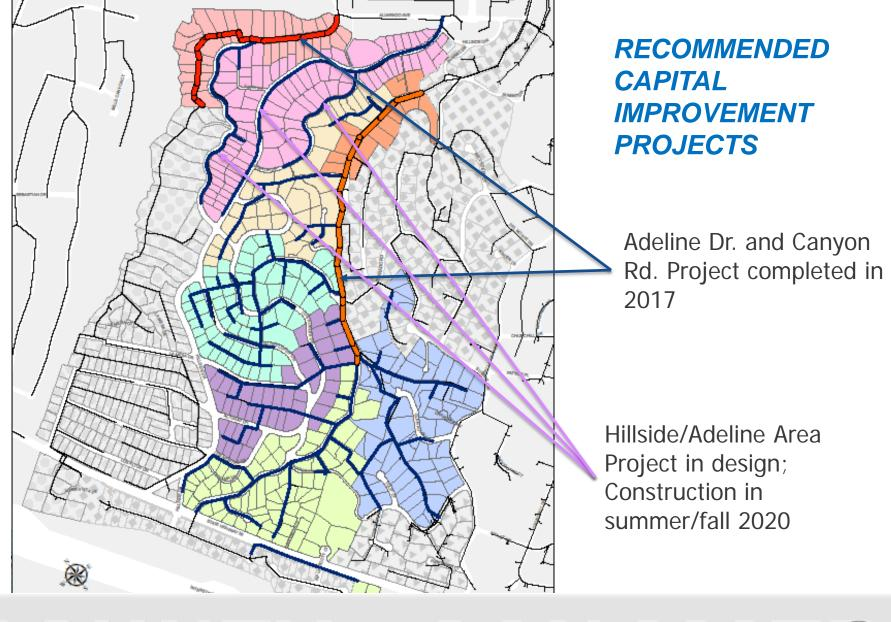


ELEMENTS OF THE SEWER SERVICE RATES - CAPITAL IMPROVEMENT PROJECTS (CIP)

HIGH PRIORITY CIPS IDENTIFIED THROUGH CONDITION ASSESSMENTS

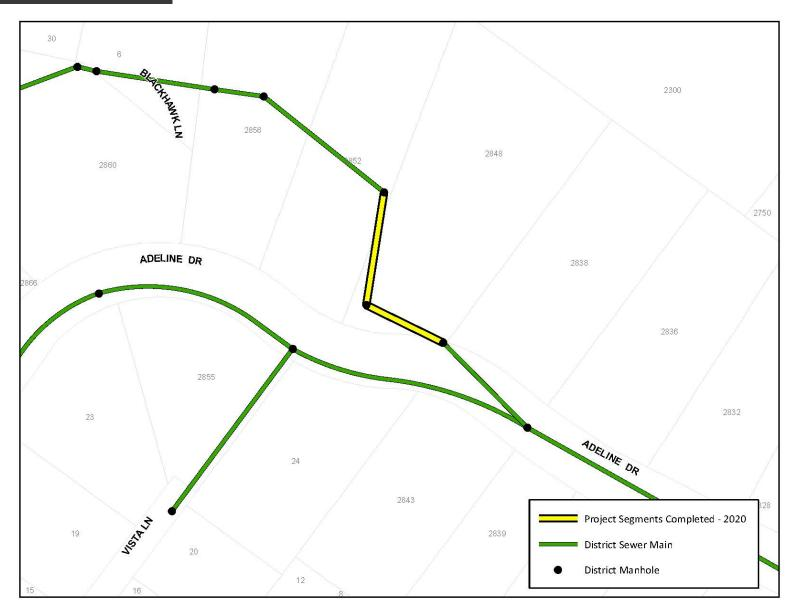
- > Improvements are recommended based on the following:
 - Lack of capacity in pipe
 - Excessive maintenance costs
 - Structural defects in pipe
- Portions of your Sewer Service Charges collected are used to pay for improvements.







COMPLETED CAPITAL IMPROVEMENT PROJECTS



<u>ELEMENTS OF THE SEWER SERVICE RATES</u> <u>- FUTURE PLANNING</u>

PRIORITY OF REMAINING CAPITAL IMPROVEMENT PROJECTS:

Project Location	Estimated Cost
Hillside/Adeline Area (~ 6,800 feet) (in design)	\$2.6 M
Upper Canyon Area (~ 6,400 feet)	\$2.7 M
Fey Area (~ 6,100 feet)	\$2.8 M
Tiara Area (~ 4,600 feet)	\$2.3 M
Alturas/La Mesa Area (~ 3,700 feet)	\$2.0 M
Lower Canyon Area (~ 3,200 feet)	\$1.9 M
Total Cost to Replace ~ 31,000 feet of Pipe (90% of District mains)	\$14.3 M



<u>ELEMENTS OF THE SEWER SERVICE RATES</u> – OUT OF DISTRICT COSTS

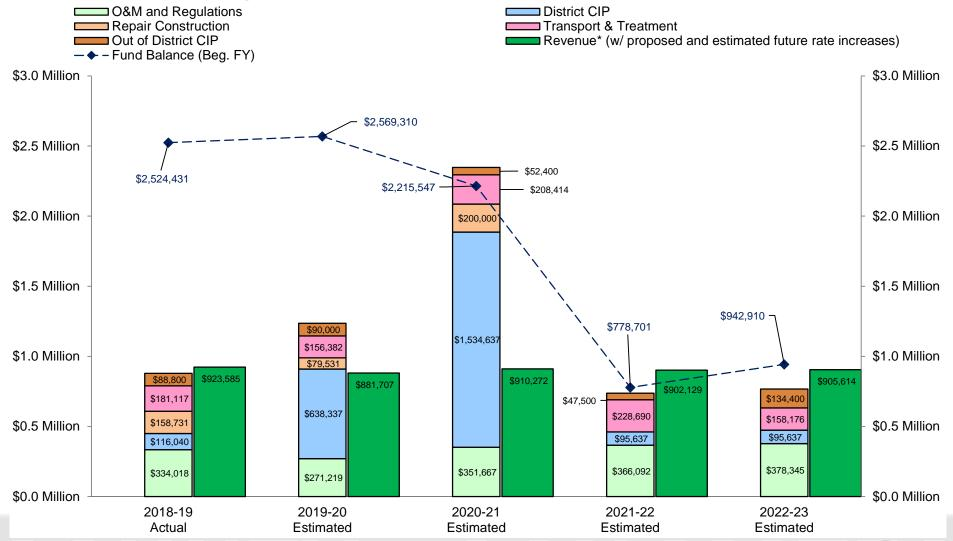
DOWNSTREAM AGENCY CAPITAL IMPROVEMENT PROJECTS

- > The City of Burlingame in 2018 implemented capital improvement projects on its sewer collection system and at its wastewater treatment plant.
- These projects are estimated to cost over \$23 million from FY 2018-19 thru FY 2022-23, which the District must pay a share of in accordance with the agreement with Burlingame. The District's share is estimated at approximately \$740,000.



ELEMENTS OF THE SEWER SERVICE RATES

Burlingame Hills SMD Expenditure & Revenue Comparison





PROPOSED RATE

	Sewer Service Rate (\$/Year Per Residential Unit)		
		Proposed Rate	
	FY 2019-20	FY 2020-21	
Burlingame Hills Sewer Maintenance District	\$1,675	\$1,742 (+ \$67/yr or \$5.58/mo)	

The proposed rate includes a 4% increase, equating to an \$67/equivalent residential unit or \$5.58/month/equivalent residential unit increase.

The proposed rate increase is not sufficient to adequately address the capital improvement needs of the BHSMD, but helps address the increased costs of providing sewer service.



RATE SETTING TIMELINE

Key Dates	Actions
June 2, 2020	Introduce Ordinance with proposed sewer service rate and set Public Hearing for July 21, 2020.
June 5, 2020	Send Proposition 218 notice (45 days prior to public hearing) to property owners with proposed rate.
July 21, 2020	Hold public hearing, adopt Ordinance setting rate, and adopt FY 2020-21 Sewer Service Charges Report based on the adopted rate.



Emergency Response 24 Hours a Day, 7 Days a Week

Mainline (Blockage)

Customer Sewer Laterals

Call (650) 363-4100 to Report Sewer Overflows



THANK YOU!

Please e-mail comments and questions to: sewers@smcgov.org

Information is available on our website at: http://www.smcgov.org/sewers



The toilet is only meant to flush the three P's-pee, poop and paper.

