## PROPERTY OWNERS MEETING SEWER SERVICE RATES

Harbor Industrial Sewer Maintenance District (District)

San Carlos Library 610 Elm Street, 2nd Floor San Carlos, CA

*April 29, 2019 6:30 P.M.* 

**Department of Public Works** 

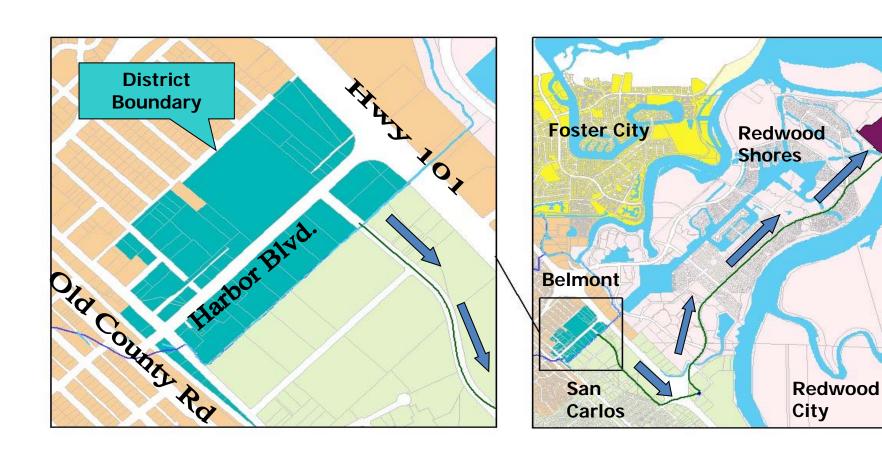
# COUNTY OF SAN MATEO

### **OVERVIEW OF TONIGHT'S MEETING**

- District Information
- District Funding
- > Programs, Services and Compliance
- > Elements of the Sewer Service Rates
  - In District Costs
  - Out of District Costs
- Proposed Rate for Consideration
- Rate Setting Timeline
- Questions and Comments

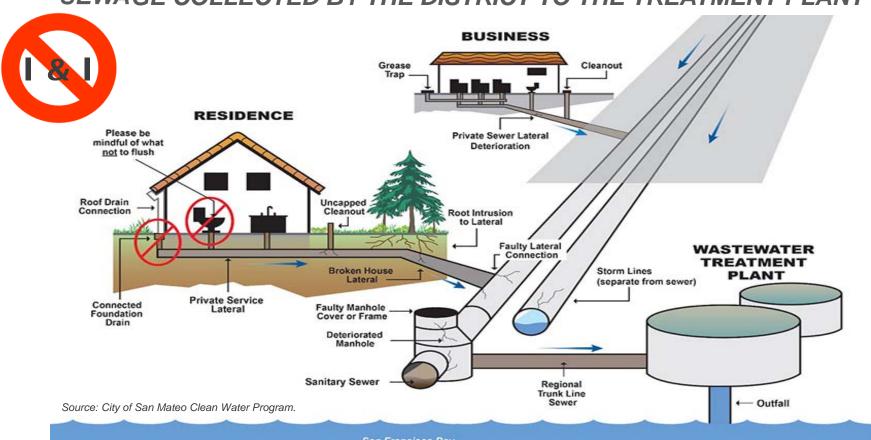
### **DISTRICT INFORMATION**

SEWAGE FLOWS THROUGH CITY OF SAN CARLOS TO THE SILICON VALLEY CLEAN WATER (SVCW) TREATMENT PLANT IN REDWOOD SHORES FOR TREATMENT



## DISTRICT INFORMATION – HOW DOES A SEWER SYSTEM WORK?

EACH DISTRICT RELIES ON DOWNSTREAM AGENCIES TO TRANSPORT SEWAGE COLLECTED BY THE DISTRICT TO THE TREATMENT PLANT



San Francisco Bay



### **DISTRICT SPECIFIC STATISTICS**

District	Age (Years) *	Number of Connections **	Equivalent Residential Units **	Downstream Transport Agency	Treatment Facility
Harbor Industrial Sewer Maintenance District	68	63	227	City of San Carlos	Silicon Valley Clean Water (SVCW)

<sup>\*</sup> Age based on District formation date

District	Miles of Pipe (Feet)	Percentage of Pipe in Easements	Percentage of Pipe in Streets
Harbor Industrial Sewer Maintenance District	0.9 (4,750 feet)	15.80%	84.20%

<sup>\*\*</sup> Based on 2018-19 Sewer Service Charge Report

## SEWER/SANITATION DISTRICTS IN COUNTY GOVERNMENT

## EACH DISTRICT IS AN INDEPENDENT ENTITY WITH ITS OWN SEPARATE BUDGET

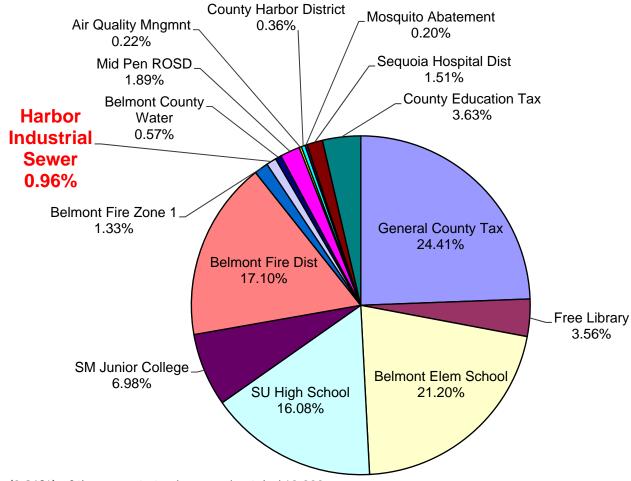
- Each District's Governing Board is the Board of Supervisors
- ➤ The District receives Sewer Service Charges and limited property taxes within the District boundaries to fund sewer service
- ➤ The Sewer Service Charges are a Fee For Service, Not a Tax
- ➤ The District collects Sewer Service Charges on the Tax Bill because it is least costly way to collect the fee

## Controlled to the control of the con

### WHERE DOES MY PROPERTY TAX MONEY

GO?

#### **HISMD Sample Property Tax Allocation (TRA 053-017)**



Note: HISMD allocation of a portion (0.96%) of the property tax is approximately \$10,000 per year.



- > Sanitary Sewer Overflow (SSO) Response, Reporting, Water Quality Monitoring, and Public Awareness Program
- Provide 24/7 emergency response to clear blockages in private laterals

# Surrior SAW Alega BE SAW ALEGA

#### SANITARY SEWER OVERFLOWS (SSO)

District	2014	2015	2016	2017	2018	2019 (to date)
HISMD	0	0	0	0	1	0

There has been one sanitary sewer overflow for the past 6 years.


Closed circuit television inspection of the entire District's sewer mains was completed in 2017 to assess pipe conditions and needed pipe repairs or replacements.

Preventative maintenance on District sewer mains is being performed at frequencies ranging from 12 to 18 months, depending on conditions.




The toilet is only meant to flush the three P's-pee, poop and paper.

#### POLLUTION PREVENTION/PUBLIC AWARENESS PROGRAM







Beginning in 2012, brochures have been distributed to customers during service calls and mailed to customers upstream of a sanitary sewer overflow. Copies are also available on website at <a href="http://www.smcgov.org/sewers">http://www.smcgov.org/sewers</a>



#### **REGULATORY COMPLIANCE:**

- State Water Resources Control Board
  - Development and continuous updating of Sewer System Management Plan (SSMP)
  - Reporting to State Office of Emergency Services certain types of SSO's within 2 hours
  - Sampling of water within 48 hours when SSO enters a creek or stream
  - Training maintenance staff on SSO response
- San Francisco Bay Regional Water Quality Control Board (Regional Board)
  - Inspection of restaurants and food service establishments for proper fats, oils, and grease (FOG) disposal



### **DISTRICT EXPENSES**

#### IN DISTRICT COSTS:

- Operation and Maintenance
- > Regulation Compliance
- > District Projects



#### **OUT OF DISTRICT COSTS:**

Sewage Transport and Treatment



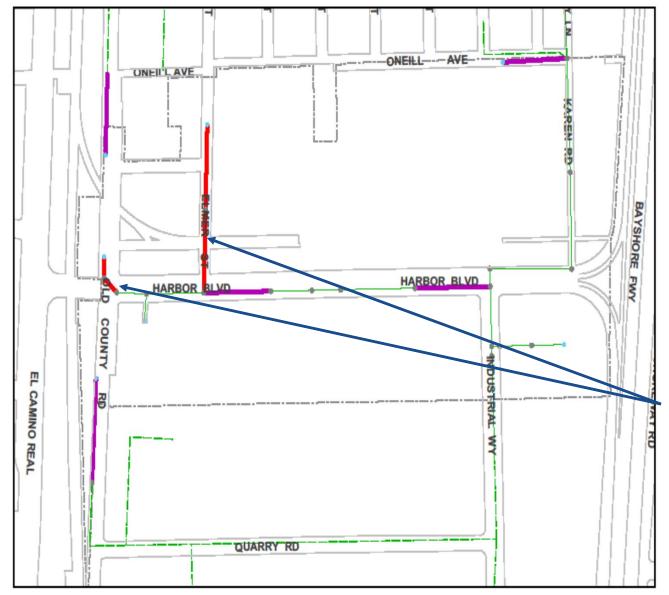




## ELEMENTS OF THE SEWER SERVICE RATES - CAPITAL IMPROVEMENT PROJECTS (CIP)

HIGH PRIORITY CIPS IDENTIFIED THROUGH CONDITION ASSESSMENTS

- > Improvements are recommended based on the following:
  - Lack of capacity in pipe
  - Excessive maintenance costs
  - Structural defects in pipe
- Portions of your Sewer Service Charges collected are used to pay for improvements.



## Recommended Capital Improvement Projects

LegendMay/June 2019Future Projects

Old County Rd. and Elmer St. Projects. Awarded April 23, 2019. Construction to begin in May/June 2019.

#### PRIORITY OF CAPITAL IMPROVEMENT PROJECTS:

<b>Project Location</b>	<b>Estimated Cost</b>
Construction in Summer 2019	
Elmer St (~ 620 feet)	\$201,000
Old County Rd (~ 160 feet)	\$51,900
Subtotal	\$252,900
Future Projects	
Harbor Blvd (~ 630 feet)	\$195,300
Old County Rd (~ 690 feet)	\$213,900
Oneill Ave (~280 feet)	\$86,800
Subtotal	\$496,000
Total Cost to Replace ~ 2,380 feet of Pipe (50% of District mains)	\$748,100



## <u>ELEMENTS OF THE SEWER SERVICE RATES</u> – OUT OF DISTRICT COSTS

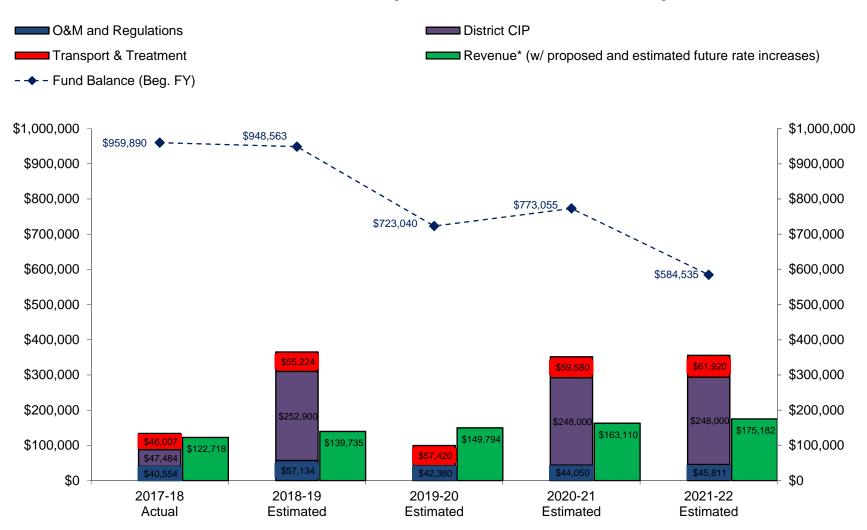
## PAYING FOR SEWAGE TRANSPORT, TREATMENT, AND DISPOSAL

- SVCW charges member agencies (Redwood City, San Carlos, Belmont, and West Bay Sanitary District) for sewage treatment
- Agreement with the City of San Carlos for sewage transport through City pipes with treatment and disposal at the SVCW
- Harbor Industrial SMD pays a portion of the City's allocable share of SVCW expenditures for treatment and transport
  - a) The City's costs are estimated to increase by 4.5% for FYs 2019-22
  - b) Based on quantity and quality of flow for Harbor Industrial SMD



## <u>ELEMENTS OF THE SEWER SERVICE RATES</u> <u>- CAPITAL IMPROVEMENT PROJECTS (CIP)</u>

#### **Harbor Industrial SMD Expenditure & Revenue Comparison**



<sup>\*</sup> Revenue may include: property taxes, interest, HOPTR, Sewer Service Charges, miscellaneous fees.

## PROPOSED RATE

	Sewer Service Rate		
	(\$/Year Per Equivalent Residential Unit)		
	EV 2040 40	Proposed Rate	
	FY 2018-19	FY 2019-20	
Harbor Industrial SMD	<b>\$505</b>	\$555	
Harbor illuustrial Sivid	\$505	(+ \$50/yr or \$4.17/mo )	

## **RATE SETTING TIMELINE**

Key Dates	Actions
April 11	Sent all property owners information about proposed rates and timing of meeting with property owners.
April 29	Meeting with property owners to discuss the proposed rate, factors involved in establishing rate, and seek property owner input.
June 4	Introduce Ordinance with proposed sewer service rate and set Public Hearing for July 23.
June 7	Send Prop 218 notice (45 days prior to public hearing) to property owners with proposed rate.
July 23	Hold public hearing, adopt Ordinance setting rate, and adopt FY 2019-20 Sewer Service Charges Report based on the adopted rate.



## Emergency Response 24 Hours a Day, 7 Days a Week

Mainline (Blockage)

**Customer Sewer Laterals** 

Call (650) 363-4100 to Report Sewer Overflows



### **CONTACT INFORMATION**

Please e-mail your comments and questions to:

sewers@smcgov.org

Information is available on our website at:

http://www.smcgov.org/sewers

# STY OF SAV MARIE STATE OF SAV MARIE SAV MARIE STATE OF SAV MARIE SAV

## THANK YOU!

### **QUESTIONS?**



The toilet is only meant to flush the three P's-pee, poop and paper.

## COUNTY OF SAN MATEO