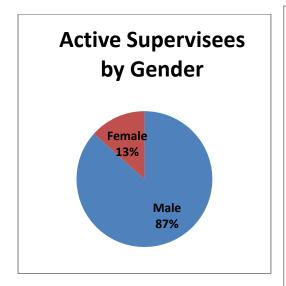
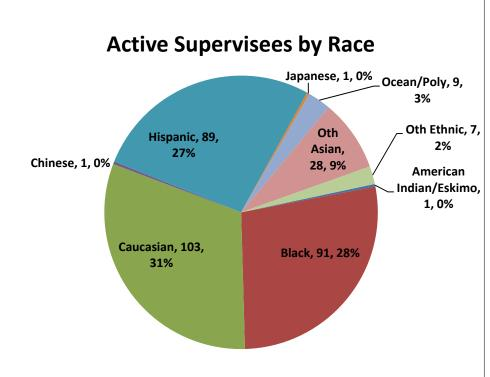
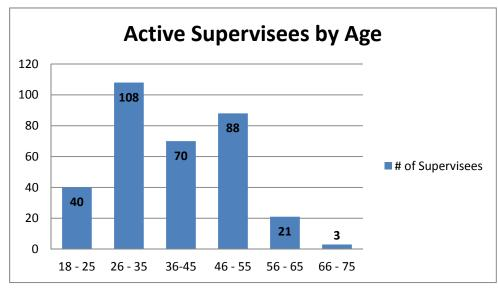
Active AB109 Caseload Report: 330 Supervisees

(cumulative quarter end, as of April 1, 2014)



City of Residence	# of Supervisees
Redwood City	52
Daly City	40
East Palo Alto	38
San Mateo	20
South San Francisco	14
San Bruno	12
Menlo Park	12
Pacifica	11
Burlingame	3
Belmont	2
Half Moon Bay	6
San Carlos	3
Foster City	4
Millbrae	3
Atherton	1
Emerald Hills	1
Montara	1
Woodside	1
Pescadero	1
Transient/Homeless	34
Out of County	73



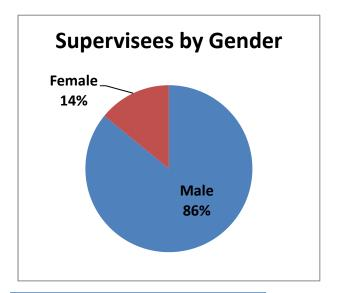


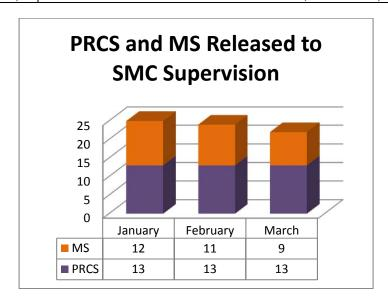
San Francisco County	29
Santa Clara County	13
Alameda County	12
Contra Costa County	6
Sacramento County	6
Other County in State	5
Out of State	2

Quarterly Post-Release Community and Mandatory Supervision Update January – March 2014: 71 New Supervisees

Third Quarter Highlights and Year-to-Date (YTD) totals:

- 71 new supervisees (YTD: 222)
- PRCS supervisees outnumbered MS supervisees
- 35% of supervisees live out of county (YTD: 33%)
- 59 revocations were filed (YTD: 152)
- 27% of voilations were property crimes (YTD: 25%)
- 68% of terminations were successful (YTD: 64%)



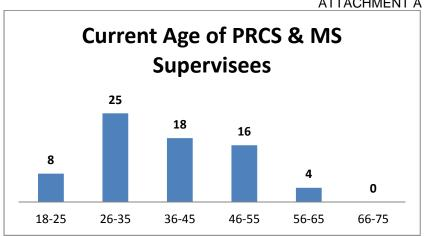


City of Residence	# of
	Supervisees
East Palo Alto	9
Redwood City	9
Atherton	1
Belmont	2
Daly City	5
San Bruno	3
San Mateo	4
S. San Francisco	4
Burlingame	1
Pacifica	1
San Carlos	1
Transient	6
Out of County	<mark>25</mark>
	1

Supe	rvisees by Race
Ocean/ poly14%	Other Ethnic 3% Black 23%
Hispanic24% Other Asian7%	Caucasian 35%

Out of County	# of Supervisees	
San Francisco County	11	
Alameda County	7	
Contra Costa County	2	
Santa Clara County	2	
Other County in State	3	





Terminations, Revocations and Flashes

There were forty-seven (47) terminations during the reporting period. Over half of them were successful.

Total # of Supervisees Suc	cessfully Terminated	- Control of the Cont	isees Unsuccessfully minated
PRCS – 21Early Terminations: 5Normal Terminations:16	MS − 11 • Normal Termination: 11	PRCS – 2	MS – 13

In the reporting period, we filed a total of fifty-nine (59) revocations. Of those, twenty-nine (29) were PRCS revocations and thirty (30) were MS revocations. The breakdown by violation category is below:

Violation Type	PRCS	MS	Percent of Violations
Property	6	10	27%
Drug/Alcohol	10	4	24%
Technical	6	14	34%
Other Crimes	7	2	15%
TOTAL	29	30	

Generally, the population is reoffending by committing crimes similar to those for which they are on Realignment, namely non-serious, non-violent, non-serious sex related crimes. More than half of revocations filed, a combined 51%, were for new law violations involving property and drug/alcohol related crimes. The percentage of revocations filed (34%) for technical violations declined when compared to the previous quarter. Technical violations of supervision are filed when supervisees absconde or fail to abstain from substance use. A very small percentage involves other crimes such as robbery, battery, criminal threats and/or evading a peace officer.

There were twenty-five (25) flashes during this reporting period.

AB109 In-Custody Monthly-January 2014

PC 1170(h): 40 cases

	This Month (Jan 2014)	Year Ago (Jan 2013)	Last Month (Dec 2013)	This Year Total (Oct '13-Sep '14)	2nd Year Total (Oct '12-Sep '13)	1st Year Total (Oct '11-Sep '12)
Number of sentenced cases	40	31	31	136	350	220
Total days to be served	6,901	5,291	5,276	26,154	57,645	34,773
Non-PC1170 total days to be served	9,851	11,221	5,850	31,809	108,014	65,649*
Percent increase in sentenced days due to PC1170	70%	47%	90%	82%	53%	53%*

^{*} Figures marked by asterisk do not include days served by self-surrenders entering custody

40 inmates (30 men, 10 women) were sentenced to the County jail under PC 1170(h) during January. After credits, these inmates are expected to serve a total of 6,901 days, or on average 173 days each. 11 of these inmates have split sentences, (6 men and 5 women). 10 inmates were sentenced on mandatory supervision cases.

For comparison, 234 persons (including self-surrenders) were sentenced to terms in the San Mateo County jail exclusive of the PC 1170(h) cases. After credits, these inmates are expected to serve a total of 9,851 days, or on average 42 days each.

Post-Release Community Supervision: 28 cases

There were 28 local PRCS bookings in January. PRCS inmates were in custody 806 days this month. Cumulatively there have been 95 PRCS bookings since October 2013 totaling 3,613 days in custody. The average time in custody is 38 days.

Parole Revocation: 7 cases

There were 7 parole revocation hearings in January. 7 inmates were given revocation sentences and are expected to serve a total of 311 revocation days in custody, or on average 44 days each. The cumulative total of revocation hearings since October 2013 is 21 cases which are expected to serve a total of 825 days.

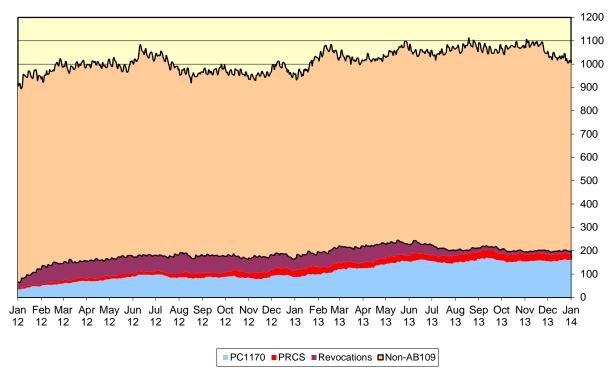
As of July 1, 2013, responsibility for the adjudication of parole violations moved from the Board of Parole to the courts. As a result, Parole will defer to the DA if the defendant has an on-view case and a 3056 hold by dropping their hold. Since this change became effective there has been a decrease in the Parole revocation sentences and hearings.

AB109 Totals

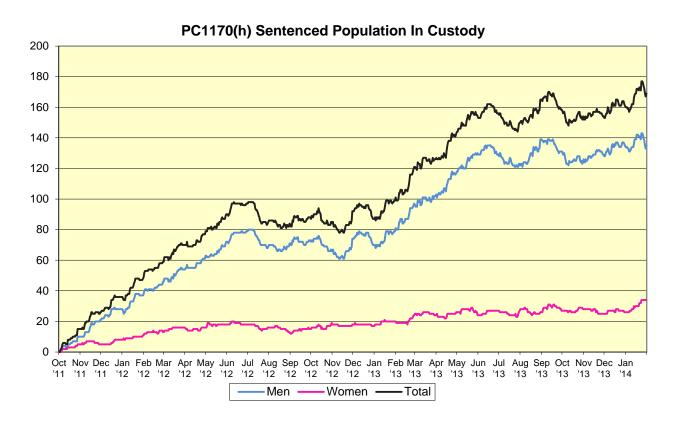
AB109 Stats		Current Year	Prior Year (Oct '12-Sep '13)			
	Cases Since	Days in	In Custody	% of Population	No. of Cases	Days in
	10/1/13	Custody	1/31/14	1/31/14		Custody
PC1170(h)	136	26,154	169	16.0%	350	57,645
PC3056 revocations	21	825	12	1.1%	429	12,701
PRCS	95	3,613	28	2.6%	297	10,587
Total AB109	252	30,592	209	19.7%	1,076	80,933

AB109 Grand Totals Since October 2011									
No. of Cases Days in Custody Avg. Length of Sta									
PC1170(h)	706	118,572	168 days						
PC3056 revocations	1,043	34,115	33 days						
PRCS	580	18,484	32 days						
Total AB109	2,329	171,171	73 days						

AB109 Inmates--Population in Custody



The above chart shows the daily in-custody population (MCF+WCC+MTF+WTF) and what portion is due to AB109 inmates.



The above chart shows the trending for the PC1170(h) population since October 2011.

AB109 In-Custody Monthly-February 2014

PC 1170(h): 16 cases

	This Month (Feb 2014)	Year Ago (Feb 2013)	Last Month (Jan 2014)	This Year Total (Oct '13-Sep '14)	2nd Year Total (Oct '12-Sep '13)	1st Year Total (Oct '11-Sep '12)
Number of sentenced cases	16	36	40	152	350	220
Total days to be served	2,051	6,881	6,901	28,205	57,645	34,773
Non-PC1170 total days to be served	8,072	7,682	9,851	39,881	108,014	65,649*
Percent increase in sentenced days due to PC1170	25%	90%	70%	71%	53%	53%*

^{*} Figures marked by asterisk do not include days served by self-surrenders entering custody

16 inmates (14 men, 2 women) were sentenced to the County jail under PC 1170(h) during February. After credits, these inmates are expected to serve a total of 2,051 days, or on average 128 days each. 7 of these inmates have split sentences and all 7 are men.

Note: 5 of the 16 inmates were sentenced on mandatory supervision revocation cases.

For comparison, 198 persons (including self-surrenders) were sentenced to terms in the San Mateo County jail exclusive of the PC 1170(h) cases. After credits, these inmates are expected to serve a total of 8,072 days, or on average 41 days each.

Post-Release Community Supervision: 26 cases

There were 26 local PRCS bookings in February. PRCS inmates were in custody 910 days this month. Cumulatively there have been 121 PRCS bookings since October 2013 totaling 4,523 days in custody. The average time in custody is 37 days.

Parole Revocation: 2 cases

There were 2 parole revocation hearings in February. 2 inmates were given revocation sentences and are expected to serve a total of 61 revocation days in custody, or on average 31 days each. The cumulative total of revocation hearings since October 2013 is 23 cases which are expected to serve a total of 886 days.

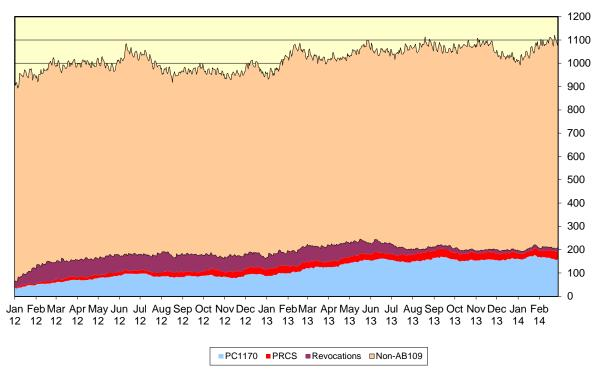
As of July 1, 2013, responsibility for the adjudication of parole violations moved from the Board of Parole to the courts. As a result, Parole will defer to the DA if the defendant has an on-view case and a 3056 hold by dropping their hold. **Since this change became effective there has been a decrease in the Parole revocation sentences and hearings.

AB109 Totals

AB109 Stats		Current Year	Prior Year (Oct '12-Sep '13)			
	Cases Since	Days in	In Custody	% of Population	No. of Cases	Days in
	10/1/13	Custody	2/28/14	2/28/14	No. or cases	Custody
PC1170(h)	152	28,205	159	14.8%	350	57,645
PC3056 revocations	23	886	13	1.2%	429	12,701
PRCS	121	4,523	36	3.3%	297	10,587
Total AB109	296	33,614	208	19.3%	1,076	80,933

AB109 Grand Totals Since October 2011					
	No. of Cases	Days in Custody	Avg. Length of Stay		
PC1170(h)	722	120,623	167 days		
PC3056 revocations	1,045	34,176	33 days		
PRCS	606	19,394	32 days		
Total AB109	2,373	174,193	73 days		





The above chart shows the daily in-custody population (MCF+WCC+MTF+WTF) and what portion is due to AB109 inmates.

PC1170(h) Sentenced Population In Custody



The above chart shows the trending for the PC1170(h) population.

AB109 In-Custody Monthly-March 2014

PC 1170(h): 20 cases

	This Month (Mar 2014)	Year Ago (Mar 2013)	Last Month (Feb 2014)	This Year Total (Oct '13-Sep '14)	2nd Year Total (Oct '12-Sep '13)	1st Year Total (Oct '11-Sep '12)
Number of sentenced cases	20	31	16	172	350	220
Total days to be served	4,321	4,167	2,051	32,526	57,645	34,773
Non-PC1170 total days to be served	7,064	10,998	8,072	46,945	108,014	65,649*
Percent increase in sentenced days due to PC1170	61%	38%	25%	69%	53%	53%*

^{*} Figures marked by asterisk do not include days served by self-surrenders entering custody

20 inmates (19 men, 1 woman) were sentenced to the County jail under PC 1170(h) during March. After credits, these inmates are expected to serve a total of 4,321 days, or an average of 216 days each. 5 (25%) of these inmates have split sentences and all are men.

Mandatory Supervision Revocations: In March, 3 mandatory supervisees were revoked (1 revoked/reinstated, 2 revoked/terminated). They are expected to serve a total of 629 days, or an average of 210 days each. (These numbers are not reflected in the above 1170(h) table.)

For comparison, 164 people (including self-surrenders) were sentenced to terms in the Sheriff's Office Correctional Facilities exclusive of the PC 1170(h) cases in March. These inmates are expected to serve a total of 7,064 days, or an average of 43 days each.

Post-Release Community Supervision: 26 cases

There were 26 local PRCS bookings in March. All PRCS inmates in custody at the end of March accounted for 992 custody days. Cumulatively, there have been 147 PRCS bookings since October 2013 (Year 3) totaling 5,515 days in custody. The average time in custody is 38 days.

Parole Revocation: 8 cases

There were 8 parole revocation hearings in March. 8 inmates were given revocation sentences and are expected to serve a total of 398 revocation days in custody, or an average of 50 days each. Since October 2013, a total of 31 parolees have been sentenced on a revocation; the total number of days in custody is 1,284 days or an average of 41 days each.

As of July 1, 2013, responsibility for the adjudication of parole violations moved from the Board of Parole to the Courts. Since this change became effective there has been a decrease in the number of Parole revocation hearings and sentences.

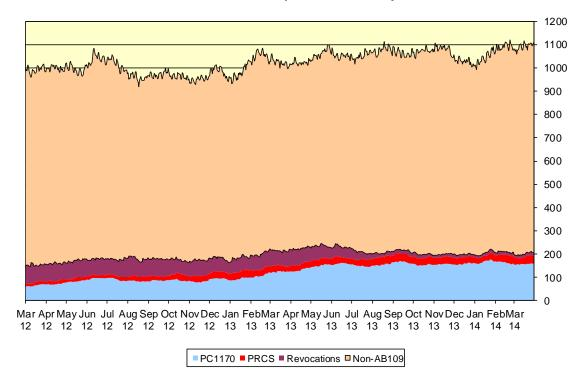
AB109 Totals

AB109 Stats	Current Year (Oct '13-Sep '14)				Prior Year (Oct '12-Sep '13)	
	Cases Since 10/1/13	Days in Custody	In Custody 3/31/14	% of Population 3/31/14	No. of Cases	Days in Custody
PC1170(h)	172	32,526	158	14.3%	350	57,645
PC3056 revocations	31	1,284	14	1.3%	429	12,701
PRCS	147	5,515	35	3.2%	297	10,587
Total AB109	350	39,325	207	18.8%	1,076	80,933

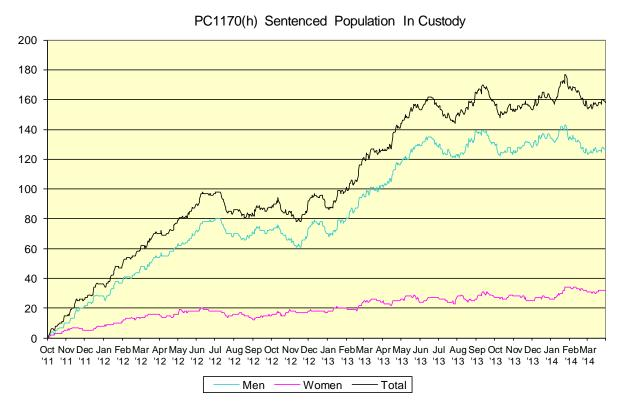
AB109 Grand Totals Since October 2011					
	No. of Cases	Days in Custody	Avg. Length of Stay		
PC1170(h)	742	124,944	168 days		
PC3056 revocations	1,053	34,574	33 days		
PRCS	632	20,386	32 days		
Total AB109	2,427	179,904	74 days		

Note: All custody days shown in this report are after credits.





The above chart shows the daily in-custody population (MCF+WCC+MTF+WTF) and what portion is due to AB109 inmates. Mandatory supervisees serving revocation time are represented in the PC1170 population.



The above chart shows the trending for the PC1170(h) population (includes mandatory supervision revocations).

COUNTY OF SAN MATEO HUMAN SERVICES AGENCY

Inter-Departmental Memo

DATE: June 18, 2014

TO: San Mateo County Community Corrections Partnership

FROM: John Joy, Director of San Mateo County WORKS, Human Services Agency

SUBJECT: AB 109-Quarterly Report to the Community Corrections Partnership (1/1/14 –

3/31/14)

This quarter, the HSA Service Connect data report has been pared down significantly to more efficiently convey key trends. In future reports, we look forward to utilizing more graphical representations of the below data.

Exciting news from the CWDA Budget Update #4, released June 16, 2014: Repealing Lifetime Ban on Drug Felons in CalWORKs and CalFresh – Both Budget Committees approved \$9 million to repeal the lifetime ban on drug felons in the CalWORKs and CalFresh programs. This item remains in the budget adopted by the Legislature.

 Number of Supervisees reporting to Service Connect - Post Release Community Supervision (PRCS) and Mandatory Supervision (MS)

 $\underline{Q3} - (1/1/14 - 3/31/14)$: 62 total supervisees (20 classified as PRCS; 34 classified as MS; 8 with unknown classification)

<u>Cumulative (10/1/11 - 3/31/14):</u> 576 total supervisees (353 classified as PRCS; 215 classified as MS; 8 with unknown classification)

• Number screened for assistance & number enrolled in services

Q3 - (1/1/14 - 3/31/14):

37 participants (60% of new supervisees) screened for eligibility in 117 programs*, with 23 programs approved (see below)

^{*} Effective January 1, 2014 the Service Connect Benefit Analyst began to screen individuals for eligibility for programs under Health Care Reform/Affordable Care Act.

	Emergency Food Stamps/ CalFresh	Food Stamps/ CalFresh	General Assistance	CalWORKs	Medi-Cal	ACE Referrals
1/1/14 - 3/31/14 Screened	0	36	42	1	38	0

	Emergency Food Stamps/ CalFresh	Food Stamps/ CalFresh	General Assistance	CalWORKs	Medi-Cal	ACE/ MCE Referrals
1/1/14 - 3/31/14 Approved	0	8	0	0	15	0

Cumulative (10/1/11-3/31/14):

	Emergency Food Stamps/ CalFresh	Food Stamps/ CalFresh	General Assistance	CalWORKs	Medi-Cal	ACE/ MCE Referrals
Cumulative Approvals 10/1/11- 3/31/14	143	105	80	0	35	261

On January 1, 2014 all individuals eligible to continue to receive ACE/MCE converted into a parallel program under the Affordable Care Act (ACA). The Access to Care for Everyone (ACE) Program provides a set of health benefits for uninsured adult residents of San Mateo County, age 19 and older, who have low incomes and who are ineligible for health coverage through Medi-Cal or Covered CA. No new referrals were made to ACE in the third quarter, as all clients were found eligible or remain in a pending status for Medi-Cal coverage under the new HCR/ACA.

Number of Supervisees found ineligible for assistance programs[†]

	Emergency Food Stamps/ CalFresh	Food Stamps/ CalFresh	General Assistance	CalWORKs	Medi-Cal
1/1/14 - 3/31/14 DENIALS	0	25	34	1	3

⁻

[†] The most common reason for denial for the CalFresh Program is a prior drug felony conviction. Ineligibility for General Assistance (GA) is usually because applicants have property or income above the program limits, and ineligibility for CalWORKs is usually due to having property or income above the program limits and/or if applicants do not have dependent children.

	Emergency Food Stamps/ CalFresh	Food Stamps/ CalFresh	General Assistance	CalWORKs	Medi-Cal
Cumulative DENIALS 10/1/11- 3/31/14	30	136	124	5	343

Services provided to Supervisees

Employment Services- 550 Jobs!‡

	Prior to 550 Jobs! (10/2011 – 10/2012)	Post 550 Jobs! (10/2012 – 3/31/2014)
Number of Persons Referred to Vocational Rehabilitation Services (VRS)	102	138
Number of persons who participated	28 (27%)	129 (93%)
Number of job placements	17 (17%)	78 (57%)

 $\underline{\text{Q3}}$ – (1/1/14 - 3/31/14): 38 participants referred to 550 Jobs!, out of 138 total 550 Jobs! program referrals

During Q3, a total of twenty one (21) clients of the thirty-eight (38) referred in the quarter (55%) were placed in jobs. Out of the twenty one (21) placed, ten (10) were in community employment and eleven (11) were placed in the offsite training programs, Re-Entry Employment Preparation Program (REEP) and South Bay Recycle (SBR). The industry areas include: warehouse, food services, driver, construction/trades, and office work. The pay range was \$9.00-\$30.00. Supervisees were hired as: Demonstrator, Server, Park Aide, Waste Water Operator, Mechanical Engineer, Warehouse Operations Assistant, Tow Truck Driver, Recycle Sorter, Home Appliance Repair, Sous Chef and Real Estate Assistant. Of the twenty one (21) clients placed, eighteen (18) earned \$11.00 or more per hour.

Support Groups and Moral Reconation Therapy

Supervisees are encouraged to participate in weekly support and/or Moral Reconation Therapy (MRT) groups, which are hosted by Service Connect staff. During the report period 18 (eighteen) support groups and 19 (nineteen) MRT groups were held. Additionally, a new MRT group in Redwood City was started on January 8, 2014.

_

^{‡ 550} Jobs! is a short-term, subsidized employment program that provides participants with part-time (30-hours per week) employment at \$8.00/hr., starting as early as the Monday following their release.

Ongoing Supportive Services

Individuals who are actively engaged in services can receive on-going supportive services, including but not limited to, bus tickets/passes, food totes, auxiliary payments, educational support, and/or other applicable forms of assistance.

HEALTH SYSTEM UPDATE Behavioral Health and Recovery Services (BHRS)

What is the flow of clients at Service Connect?

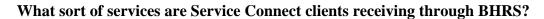
	FY 13/14 Q3	YTD
New Clients	50	146
BHRS Screen	100%	98%
Medical Screening	92%	93%
Formal AOD	38%	NA
Assessment		
Formal MH Assessment	14%	NA
AOD Referral	26%	NA

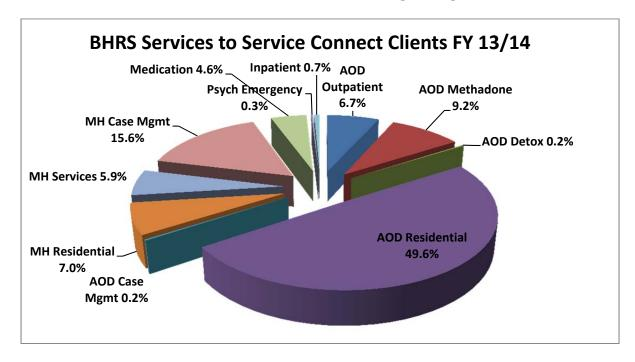
How many Service Connect clients are being served by BHRS?

	Service Connect Team	Other AOD Services	Other MH Services
FY 13/14 (N = 193)	176	84	52
FY 12/13 (N = 124)	91	69	42
FY 11/12 (N = 119)	48	34	32

How many services are Service Connect clients receiving through BHRS?

		Service	Other	Other	Total	Percent
		Connect	AOD	MH	Services	Engaged (≥ 4
		Team	Services	Services		Serv.)
FY 13/14	Number	922	5164	1747	7833	65%
(N = 193)	Average	4.8	61.5	33.6	40.6	
FY 12/13	Number	827	3933	1335	6095	76%
(N = 124)	Average	6.7	57.0	31.2	48.6	
FY 11/12	Number	336	2119	2658	4807	80%
(N = 119)	Average	2.8	62.3	78.2	40.4	





What are the outcomes of services provided to Service Connect clients?

	Successful Completion of AOD Tx*	Visits to PES	Inpatient Services
FY 13/14 (N = 193)	64%	20	54
FY 12/13 (N = 124)	NA	19	22
FY 11/12 (N = 119)	NA	29	0

^{*}Based on 3 consecutive negative urine screens and realization of treatment goals

Recommended Outcome Measures

Impact on San Mateo County Adult Correctional Facilities

1170(h) population

of inmates sentenced under Penal Code 1170(h) to San Mateo County jail per month # of days to be served by inmates sentenced under PC1170(h) # of split sentences

Comparison Group

of inmates sentenced/self-surrendered that are non-1170(h) per month # of days to be served by inmates not sentenced under 1170(h)

PRCS population

of local bookings each month for post-release community supervisees # of days in custody each month for post-release community supervisees

Parole population

of inmates sentenced as a result of a California state parole violation # of days to served

<u>Correctional Health Services (CHS) Reentry Services Received by 1170(h) Population While Incarcerated</u>

#/% of inmates receiving comprehensive needs assessment by a CHS reentry clinician #/% of the comprehensive needs assessments completed by a CHS reentry clinician that were reviewed by a multi-disciplinary team

Rehabilitative services received by PRCS and Mandatory Supervisee population post-incarceration

HSA Measure - # / % of supervisees referred to the 550Jobs! program who become participants of the program

HSA Measure - # / % of those referred to the 550Jobs! program who secure employment

HSA Measure - # / % of people connected to benefits, namely health benefits
HSA Measure - # / % of supervisees connected with a community mentor and/or support groups

HSA Measure - The average # of services provided by HSA to clients seen by the HSA team at Service Connect

HSA/BHRS Joint Measure - # / % of those that begin Moral Reconation Therapy who graduate from the program

BHRS Measure - # / % of supervisees receiving mental health and alcohol and other drug assessments after release

BHRS Measure - # / % of supervisees enrolled in mental health services completing 4 or more contacts

BHRS Measure - # / % of supervisees who enter and complete AOD programs

BHRS Measure - The average # of services provided by BHRS to clients seen by the BHRS team at Service Connect

Impact of PRCS and Mandatory Supervision supervisees in the community

#/% of supervisees who successfully complete supervision

#/% of supervisees who unsuccessfully complete supervision

#/% of supervisees who violate a condition of their supervision by committing a new crime Breakdown (#/%) of new crimes by supervisees broken down by crimes against persons, property, and drug/alcohol (possession/sale)

¹ Moral Reconation Therapy (MRT) is an evidence-based group treatment targeting criminogenic thoughts, beliefs, and values to reduce recidivism.

BOARD OF STATE AND COMMUNITY CORRECTIONS

Leadership



Excellence



Support

BOARD MEMBERS

LINDA M. PENNER Chair, BSCC

JEFFREY A. BEARD Secretary, CDCR

DANIEL STONE Director Adult Parole Operations, CDCR

DEAN GROWDON Sheriff, Lassen County

GEOFF DEAN Sheriff, Ventura County

SUSAN MAURIELLO County Administrative Officer Santa Cruz County

MICHELLE BROWN
Chief Probation Officer
San Bernardino County

ADELE ARNOLD Chief Probation Officer Tuolumne County

WILLIAM R. POUNDERS Retired Judge Los Angeles County

DAVID L. MAGGARD, JR. Chief of Police City of Irvine

SCOTT BUDNICK Founder, The Anti-Recidivism Coalition (ARC) and Film Producer

DAVID STEINHART Director Juvenile Justice Program Commonweal

MIMI H. SILBERT Chief Executive Officer and President Delancey Street Foundation

KATHLEEN T. HOWARD Executive Director Board of State and Community Corrections

FOR IMMEDIATE RELEASE JUNE 2, 2014

CONTACT: TRACIE CONE 916.322.1054 Tracie.Cone@bscc.ca.gov

Public Hearings Set on 'Recidivism' Definition

SACRAMENTO – A Board of State and Community Corrections committee made up of public safety officials and subject matter experts has released a draft of its definition of "recidivism," a key term that will be useful in measuring progress on Realignment goals.

The proposed definition is as follows: "Recidivism is defined as a conviction of a new crime committed within three years of release from custody or committed within three years of placement on supervision for a previous criminal conviction."

The BSCC will accept public comment and input on the definition in writing from June 3 until July 3. In addition, the BSCC will hold public hearings in Fresno on June 18, in Los Angeles on June 19 and in San Francisco on June 25.

The committee will consider public comment before making recommendations to the BSCC. The committee continues to work on other standard definitions related to Realignment.

In an effort to make consistent the data collected across 58 counties, in 2013 Governor Jerry Brown signed AB 1050, which requires the BSCC to develop definitions so that the state can provide a standard that counties can use to measure the effectiveness of their evidence-based rehabilitative practices.

AB 1050 amended Section 6027 of the Penal Code to require the board to: "Develop definitions of key terms, including, but not limited to, 'recidivism,' 'average daily population,' 'treatment program completion rates,' and any other terms deemed relevant in order to facilitate consistency in local data collection, evaluation, and implementation of evidence-based practices, promising evidence-based practices, and evidence-based programs."

The committee has been meeting since Jan. 30 to develop the first definition. It is hoped that counties and law enforcement agencies will use the standard definitions for these key terms once all are developed and approved by the BSCC.

Since 2011 California has been investing hundreds of millions of dollars at the local level so that low-level, non-violent offenders and parole violators would serve their terms in county jails, closer to support systems and the rehabilitative programming that officials of the 58 counties determine work best for their communities. A central goal of Realignment is reducing recidivism.

The BSCC is mandated by AB 109 to collect and maintain data about state and community correction policies, practices and needs. Having standard definitions will promote consistent statewide reporting.

###



Board of State and Community Corrections (BSCC) **Draft Recidivism Definition Regional Public Comment Sessions**

Assembly Bill (AB) 1050 (Chapter 270, Statutes of 2013) tasked the BSCC with defining several key terms in an effort to facilitate consistency in data reporting. Specifically AB 1050 states:

Develop definitions of key terms, including, but not limited to, "recidivism," "average daily population," "treatment program completion rates," and any other terms deemed relevant in order to facilitate consistency in local data collection, evaluation, and implementation of evidence-based practices, promising evidence-based practices, and evidence-based programs.

In conjunction with subject matter experts the BSCC has developed the following draft definition of recidivism.

Adult Recidivism Definition

Recidivism is defined as a conviction of a new crime committed within three years of release from custody or committed within three years of placement on supervision for a previous criminal conviction.

Measurement

The above base definition was developed to promote consistent statewide reporting. However other useful elements can be measured to better understand recidivism trends. These include, but are not limited to arrests, returns to custody, and technical violations of conditions of supervision.

The BSCC is hosting public comment sessions on the above draft recidivism definition to allow interested parties and the general public an opportunity to offer thoughts and/or suggested changes. Public comments will be accepted by mail or electronically through Thursday, July 3, **2014**, or in person at the following locations*.

Central California

Wednesday, June 18, 2014. 1:00 pm to 2:00 pm Fresno County Board Chambers 2281 Tulare Street, Room 301 Fresno, CA 93721

Southern California

Thursday, June 19, 2014. 10:00 am to 11:00 am Office of the District Attorney Foltz Criminal Justice Center 210 W. Temple Street, Room 18-709 455 Golden Gate Avenue Los Angeles, California 90012

Bay Area

Wednesday, June 25, 2014 10:00 am to 11:00 am Milton Marks Conference Center Monterey Room San Francisco, CA. 94102

Electronic and/or written comments may be submitted to: recidivism@bscc.ca.gov or

Board of State and Community Corrections Attn: Ricardo Goodridge 600 Bercut Drive, Sacramento, CA 95811

*If special accommodations are needed at any of the above sessions please contact Field Representative Ricardo Goodridge at (916) 341-5160.

Here is the definition the Sheriff, District Attorney, and Probation are putting forth:

Recidivism Definition by Sheriff/DA/Probation

Arrest and/or Charges Filed within 3 years of Last Incarceration in San Mateo County.

- o Excludes:
 - § PRCS Flash Incarceration / Revocation, 647/849B1 (no charges filed), or Dropped Charges, etc...
- o Includes:
 - § Warrant Arrests, PTA / Court Sentence, etc...