

Mockup Requirements Review RFP for Furniture Standards Planning, Procurement, and Installation Services

December 21st, 2018 1:00pm





Agenda

- 1. Clarification of Mockup Requirements/ Room Data Sheet Information
- 2. Update of mockup location, install dates, and access to location
- 3. Q&A: Submit questions via email to Sam Lin at slin@smcgov.org
 by Thursday, December 27th 12:00pm



Workstation Mockup

- 2 workstation styles:
 - 1. Typical Workstation Type 1
 - 2. Benching Workstation 6-pack (sample portion)
- To be set up at Credit Union Building in Government Center Redwood City
- Assembly duration 12/10/18 1/22/19
- Evaluation Criteria Design, Functionality and Quality:
 - **Design** aesthetics, fit, finish
 - Functionality usage, assembly, disassembly
 - Quality materials, usage, durability, flexibility



Mockup Space

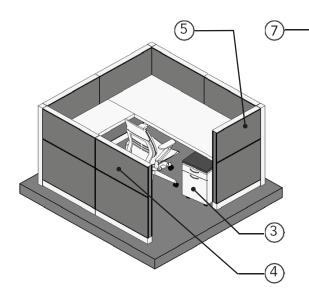
Credit Union Building at 555 Marshall Street, Redwood City Contact Catherine Chan at c_cchan3@smcgov.org for access





RFP Submittal Requirements - Mockups

1. WS1 – 6'-3" x 6'-3"

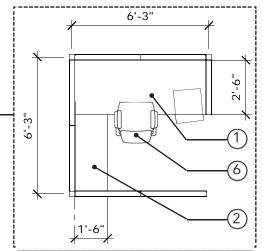


DISCLAIMER:

Architectural elements shown are for *reference only*. Refer to individual project Contract Documents for exact project information and requirements.

Dimensions shown are for *reference only*. Refer to project requirements and manufacturer product specifications for actual size.

All images and visuals used in this document are for *reference only*. Final finish selections and specific products will be determined by project teams and their individual project requirements.





Workstation Type 1 Total Area: Approx. 6'-3"x6'-3"

Design Characteristics

Approximately 6'-3"x6'-3" standard workstation will include motorized adjustable height work surface with lockable mobile storage pedestal, fixed height return work surface and approximately 48"H fabric panels. Adjustable height task chair will also be included. Standard workstation aesthetic is to be open, sleek, and modern in design.

Features

- 1. Approx. 72"Wx30"D motorized adjustable height work surface
- 2. Approx. 42"WX18"D fixed height return work surface
- Approx. 12"Wx24"D lockable mobile storage pedestal
- 4. (6) Approx. 36"Wx48"H upholstered panels
- 5. (1) Approx. 30"Wx48"H upholstered panel
- Upholstered task chair with adjustable arms, tilt lock adjustable back, and adjustable height seat pan-300 LB capacity
- 7. Extents of one workstation/mock-up requirement

Finishes - High-End:

- High pressure laminate work surfaces with metal base
- Tackable fabric panels with painted frames
- High pressure laminate or painted metal storage pedestal
- Upholstered task chair with plastic arms and 5-star with metal base on hard caster wheels

Accessories

- Monitor arm: double arm with capacity for 24" or 34" monitor
- Install accessory rail or panel to showcase available organizational accessories most relevant to PDU project types

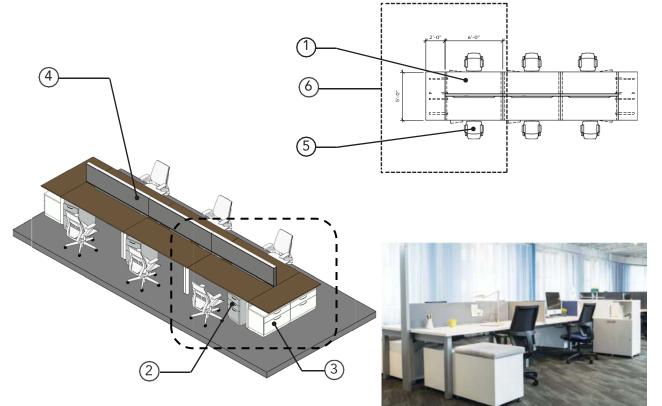
Power/Data

- Power located at base
- Portable power and USB desktop unit
- 2 outlets total per station, 2 USB ports per station
- Integrated cord management



RFP Submittal Requirements - Mockups

2. Benching Workstation – 6 Pack



DISCLAIMER:

Architectural elements shown are for *reference only*. Refer to individual project Contract Documents for exact project information and requirements.

Dimensions shown are for *reference only*. Refer to project requirements and manufacturer product specifications for actual size.

All images and visuals used in this document are for *reference only*. Final finish selections and specific products will be determined by project teams and their individual project requirements.

Benching Workstation - 6 Pack Total Area: Approx. 22'-0"x5'-0" Design Characteristics

Approximately 72"Wx30"D benching workstations placed in group of (6) to allow for collaborative workspace. Mobile storage boxes located at each workstation and shared lateral file storage with laminate tops located at end of benching system. Approximately 48"H fabric panel will be located in between workstations to allow separation and privacy between workstations. Benching workstation aesthetic is to be open, sleek, and modern in design.

Features

- 1. Approx. 72"Wx30"D motorized adjustable height work surface
- Approx. 12"Wx24"D lockable mobile storage pedestal
- (2) Approx. 30"Wx24"D lockable lateral file storage with laminate top or low storage bookcase
- 4. (3) Approx. 72"Wx48"H fabric panels
- Upholstered task chair with adjustable arms, tilt lock adjustable back, and adjustable height seat pan-300 LB capacity
- 6. Extents of benching workstation/mock-up requirement

Finishes - Mid Grade:

- Laminate work surfaces with plastic bases
- Painted metal mobile pedestal storage
- Painted metal lateral storage/bookcase with laminate top
- Floor mounted fabric panels with painted frames
- Upholstered task chair with plastic arms and 5-star plastic base on hard caster wheels

Accessories

- Monitor arm: double arm with capacity for 24" or 34" monitor
- Install accessory rail or panel to showcase available organizational accessories most relevant to PDU project types

Power/Data

- Power located at base
- Portable power and USB desktop unit
- 2 outlets total per station, 2 USB ports per station
- Integrated cord management



RFP Schedule

Events	Dates you me Here
Informational call to review Mockup Requirements @ 1:00pm	12/21/18
Mockup Questions from Respondents via email due @ 12:00pm	12/27/18
Responses to Mockup Questions Posted to PDU website	12/31/18
Mockup setup/completion	1/22/19
Mockup setup/completion Interviews with selected Respondents	1/22/19 1/28/19

*County reserves the right to modify this schedule at any time at its sole discretion.











Thank you!

Follow up questions via email due December 27th,2018 at 12:00pm PST

Project Contact:

Sam Lin, Assistant Director County of San Mateo Project Development Unit 1402 Maple Street Redwood City, CA 94063 Email: slin@smcgov.org Project Website: http://www.smcpdu.org







