Hon. Susan Etezadi

Presiding Juvenile Court Judge, Superior Court

Sup. David Canepa

Board of Supervisors, District 5

Judith Holiber

Deputy County Counsel

**Commissioners** 

Monroe Labouisse Chair

Karin Huber-Levy

Vice Chair, Administration & Membership

Paul Bocanegra

**Allen Bustos** 

**Rebecca Flores** 

Wesley Liu

Ameya Nori

Sathvik Nori

Johanna Rasmussen

Susan Swope

Appollonia Uhila

Melissa Wilson



Juvenile Justice and Delinquency Prevention Commission
December 13, 2022
5:30pm – 7:00pm

Remote Access Only – Public participation instructions attached

# **AGENDA**

Public comment will be accommodated under Item II for items not on the agenda. The Commission requests that members of the public, who wish to comment on items on the agenda, submit a request to the Chair prior to the start of the meeting so that they may be recognized at the appropriate time.

- I. Preliminary Business (5:30-5:45)
  - a. Call to Order
  - b. Roll Call and Establish Quorum
  - c. Vote on Resolution to meet remotely, per AB 361
  - d. Agenda Review and Approval
  - e. Approval of Minutes from November 2022 Monthly Meeting
- II. Oral Communications (5:45-5:50)

This item provides an opportunity for public comment on items not on the agenda (Time limit – two (2) minutes per person). There will be opportunity for public comment on agenda items as they are considered.

- III. Inspections Reports and Presentations (5:50-7:00)
  - a. YSC (Rasmussen, Bocanegra, Nori)
  - b. Education (Rasmussen, Nori)
  - c. Summary of report recommendations for JJCC (Labouisse)

\_\_\_\_\_\_

# JJDPC Meeting, December 13, 2022 Public Participation Instructions

Pursuant to the Shelter in Place Orders issued by the San Mateo County Health Officer and the Governor, and the CDC's social distancing guidelines which discourage large public gatherings, the Juvenile Justice and Delinquency Commission's meetings will be held remotely with public access available by videoconference.

### Join Zoom Meeting

https://us02web.zoom.us/j/81331841018?pwd=VW5RczE5Z2FIYlBDL1huY1VzcytEZz09

We prefer that participants use a device with video and activate the camera vs. calling in only on audio. However, if you need to call in via phone only, see instructions below.

One tap mobile +16699006833,,81331841018#,,,,\*140041#

**Dial-in** +1 669 900 6833 **Meeting ID:** 813 3184 1018

Passcode: 140041

# Next Meeting: Tuesday, January 31, 2022, 5:15 – 7:15 p.m. Location: To Be Announced

MEETINGS ARE ACCESSIBLE TO PEOPLE WITH DISABILITIES. INDIVIDUALS WHO NEED SPECIAL ASSISTANCE OR A DISABILITY-RELATED MODIFICATION OR ACCOMMODATION (INCLUDING AUXILIARY AIDS OR SERVICES) TO PARTICIPATE IN THIS MEETING, OR WHO HAVE A DISABILITY AND WISH TO REQUEST AN ALTERNATIVE FORMAT FOR THE AGENDA, MEETING NOTICE, AGENDA PACKET OR OTHER WRITINGS THAT MAY BE DISTRIBUTED AT THE MEETING, SHOULD CONTACT SECRETARY ADRIANA CASTANEDA AT (650) 312-8876 AT LEAST 72 HOURS BEFORE THE MEETING AS NOTIFICATION IN ADVANCE OF THE MEETING WILL ENABLE THE COUNTY TO MAKE REASONABLE ARRANGEMENTS TO ENSURE ACCESSIBILITY TO THIS MEETING AND THE MATERIALS RELATED TO IT. ATTENDEES TO THIS MEETING ARE REMINDED THAT OTHER ATTENDEES MAY BE SENSITIVE TO VARIOUS CHEMICAL BASED PRODUCTS.

If you wish to speak to the Commission, please send an email to <a href="mailto:sanmateojjdpc@gmail.com">sanmateojjdpc@gmail.com</a> before the meeting. If you have anything that you wish distributed to the Commission and included in the official record, please attach it to the email.

# **RESOLUTION NO.**

PANDEMIC STATE OF EMERGENCY DECLARED BY GOVERNOR NEWSOM,
MEETING IN PERSON FOR MEETINGS OF THE JUVENILE JUSTICE &
DELINQUENCY PREVENTION COMMISSION (JJDPC) WOULD PRESENT
IMMINENT RISKS TO THE HEALTH OR SAFETY OF ATTENDEES

WHEREAS, on March 4, 2020, the Governor proclaimed pursuant to his authority under the California Emergency Services Act, California Government Code section 8625, that a state of emergency exists with regard to a novel coronavirus (a disease now known as COVID-19); and

WHEREAS, on June 4, 2021, the Governor clarified that the "reopening" of California on June 15, 2021 did not include any change to the proclaimed state of emergency or the powers exercised thereunder, and as of the date of this Resolution, neither the Governor nor the Legislature have exercised their respective powers pursuant to California Government Code section 8629 to lift the state of emergency either by proclamation or by concurrent resolution in the state Legislature; and

WHEREAS, on March 17, 2020, Governor Newsom issued Executive Order N-29-20 that suspended the teleconferencing rules set forth in the California Open Meeting law, Government Code section 54950 et seq. (the "Brown Act"), provided certain requirements were met and followed; and

WHEREAS, on September 16, 2021, Governor Newsom signed AB 361 that provides that a legislative body subject to the Brown Act may continue to meet without fully complying with the teleconferencing rules in the Brown Act provided the legislative

body determines that meeting in person would present imminent risks to the health or safety of attendees, and further requires that certain findings be made by the legislative body every thirty (30) days; and,

WHEREAS, California Department of Public Health ("CDPH") and the federal Centers for Disease Control and Prevention ("CDC") caution that the Delta variant of COVID-19, currently the dominant strain of COVID-19 in the country, is more transmissible than prior variants of the virus, may cause more severe illness, and that even fully vaccinated individuals can spread the virus to others resulting in rapid and alarming rates of COVID-19 cases and hospitalizations (https://www.cdc.gov/coronavirus/2019-ncov/variants/delta-variant.html); and,

WHEREAS, the CDC has established a "Community Transmission" metric with 4 tiers designed to reflect a community's COVID-19 case rate and percent positivity; and,

**WHEREAS**, the County of San Mateo currently has a Community Transmission metric of "substantial" which is the second most serious of the tiers; and,

**WHEREAS**, the JJDPC has an important governmental interest in protecting the health, safety and welfare of those who participate in its meetings; and,

WHEREAS, in the interest of public health and safety, as affected by the emergency caused by the spread of COVID-19, the JJDPC deems it necessary to find that meeting in person would present imminent risks to the health or safety of attendees, and thus intends to invoke the provisions of AB 361 related to teleconferencing;

# NOW, THEREFORE, IT IS HEREBY DETERMINED AND ORDERED that

- 1. The recitals set forth above are true and correct.
- 2. The JJDPC finds that meeting in person would present imminent risks to the health or safety of attendees.
- 3. Staff is directed to return no later than thirty (30) days after the adoption of this resolution with an item for the JJDPC to consider making the findings required by AB 361 in order to continue meeting under its provisions.
- 4. Staff is directed to take such other necessary or appropriate actions to implement the intent and purposes of this resolution.

\* \* \* \* \* \*

# CALLE OR MAR

# COUNTY OF SAN MATEO

Juvenile Justice and Delinquency Prevention Commission 222 Paul Scannell Drive • San Mateo, CA 94402

# Minutes of the Juvenile Justice & Delinquency Prevention Commission

# November 28, 2022 | 5:15-7:20 pm Remote Meeting

# **MINUTES**

**Commissioners Present:** Monroe Labouisse, Chair; Karin Huber-Levy, Vice Chair Administration & Membership; Paul Bocanegra; Rebecca Flores; Wesley Liu; Ameya Nori; Sathvik Nori; Johanna Rasmussen; Susan Swope; Melissa Wilson.

Commissioners Absent: Allen Bustos; Appollonia "Dee" Uhila;

### **Additional Attendees:**

Judge Chinhayi Cadet – Juvenile Court
Melanie Stauffer – SMC Probation
Jennifer Martinez – Juvenile & Family
Specialist, Redwood City PD
Miguel Garcia, OYCR
Ashley Dwarshuis – The Art of Yoga Project
Kate Hiester – FLY
Michelle Iracheta – Redwood City Pulse
Alex Parikh-Briggs – SMC Youth
Commission Liaison

Nadia Hahn – District Attorney's Office
Aurora Pena – Behavioral Health & Recovery
Services
Susan Alvaro – Trustee, SMC Board of Education
Ligia Andrade Zúñiga– SMUHSD Board of Trustees,
Liaison- SMC Commission on Disabilities
Chelsea Bonini – Liaison- SMC Commission on
Disabilities; Trustee, SMC Board of Education
Rebecca Kieler – Community Member
Zahara Agarwal – Community Member

### I. Administrative Business

- a. Call to Order: Chair Labouisse called the meeting to order at 5:15 p.m.
- b. **Roll Call and Establish Quorum:** A quorum was established at 5:16 p.m.
- c. **Action to Adopt Resolution:** Meeting Location Change Brown Act Compliance (AB361). It was noted by the Chair that the Commission must return to in person meetings by March 2023, in accordance with state law. The Commission intends to meet in person in January 2023.

MOTION: Swope /SECOND: Huber-Levy AYES (VOICE VOTE): All present NOES: none ABSTAIN: none

MOTION PASSED.

d. Action to Set Agenda for November 28, 2022, with amendment to permit the YSC Inspection Report to be withdrawn from this meeting and presented at a later meeting if there are time constraints at this meeting, and also to move the YSC Inspection presentation to the end of section V. on the agenda:

MOTION: Rasmussen/SECOND: Swope AYES (ROLL CALL VOTE): All present

NOES: none ABSTAIN: none

MOTION PASSED.

e. **Action for Approval of October 2022 Minutes:** Chair Labouisse invited a motion to adopt the October 2022 minutes as circulated prior to this meeting.

MOTION: Swope /SECOND: Huber-Levy

**AYES (VOICE VOTE): All present** 



# COUNTY OF SAN MATEO

# Juvenile Justice and Delinquency Prevention Commission 222 Paul Scannell Drive • San Mateo, CA 94402

NOES: none ABSTAIN: none MOTION PASSED.

II. Oral Communications (Public Comment): Miguel Garcia, representing the Office of Youth and Community Restoration (OYCR) thanked the Commission for the invitation to join this meeting and noted his appreciation for the dialogue provided at these meetings. Chair Labouisse welcomed Nadia Hahn, representing the District Attorney's Office going forward at JJDPC meetings.

### **III. Commission Administrative Business:**

- **a.** Election of Commission Officers for 2023 (Wilson): Commissioner Wilson presented the list of officers who accepted nominations for each office:
  - i. Chair Monroe Labouisse
  - ii. Vice-Chair Membership Karin Huber-Levy
  - iii. Vice-Chair Administration Ameya Nori & Wesley Lui (Co-Chairs)

Commissioner Wilson introduced a motion to elect the nominated Commissioners as officers per the nominating committee's recommendations noted above:

**MOTION: Wilson** 

AYES (VOICE VOTE): All present NOES: none ABSTAIN: none

MOTION PASSED.

**b. Membership Updates** (Labouisse): Chair Labouisse congratulated Commissioner Sathvik Nori on his election to the Sequoia Union High School Board of Trustees. Commissioner Nori confirmed that he will also be continuing with his Commission work. Commissioner Flores has requested a one year leave of absence, commencing January 1, 2023, as she is expecting her first child. All Commissioners congratulated Commissioner Flores and wished her well.

Chair Labouisse introduced a motion to approve a leave of absence for Commissioner Flores, on the condition that there continues to be an open position on the Commission during such time:

MOTION: Swope /SECOND: Wilson AYES (VOICE VOTE): All present NOES: none ABSTAIN: none

MOTION PASSED.

# **IV.** Follow-ups to Previous Meeting Business:

a. SamTrans Letter (Swope): As discussed in the October meeting, SamTrans suspension of bus service to Juvenile Court and Youth Services Center is an equity issue that must be addressed. Commissioner Swope prepared a letter (circulated in the agenda packet), with support from Commissioners Rasmussen and Wilson, to be sent to the Board of Directors of SamTrans and the SMC Board of Supervisors (with a copy to the SMC Board of Education), to be signed by Chair Labouisse on behalf of the Commission, requesting that public transit service to Juvenile Court and the Youth Services Center, be restored as soon as possible:

MOTION: Labouisse /SECOND: Swope AYES (VOICE VOTE): All present NOES: none ABSTAIN: none

MOTION PASSED.



# COUNTY OF SAN MATEO

# Juvenile Justice and Delinquency Prevention Commission 222 Paul Scannell Drive • San Mateo, CA 94402

**b. Juvenile Justice Fee Relief** (Labouisse): Further to the discussion at the Commission offsite in August, Chair Labouisse met with SMC Revenue Services and their legal counsel to confirm that there is no ongoing negative impact on SMC families arising out of any debts incurred through fees charged in the juvenile justice system prior to the relief enacted by law to prohibit such fees from being charged. It was conclusively confirmed that there are no further such debts tracked in the SMC system and also no lingering secondary impacts (ie. on personal credit reports).

**Oral Communications (Public Comment):** Susan Alvaro, County Board of Education trustee, made comment regarding the SamTrans bus service to YSC letter: to please copy the County Board of Education on the letter being sent to SamTrans by the JJDPC as the Board will seek to present this matter for discussion at their upcoming meeting (12/14/2022). She believes that a majority of the Board would support sending a further letter to SamTrans requesting the reinstatement of bus service to the YSC route; Gateway students and other youth and their families who need to attend court appearances most definitely require this service.

c. Juvenile Justice Coordinating Council Update (Labouisse): noted that state funding grants provided primarily to Probation to support juvenile delinquency programs and services in SMC (approximately \$2.5M) are available for community based organizations to apply for by RFP process, which process is set out on the Probation website.

### V. Inspection Reports and Presentations:

**a.** Canyon Oaks Youth Center (Huber-Levy, Wilson): The report on the annual inspection of the COYC was presented to the meeting; a copy of the inspection report was attached to the meeting's publicly available agenda, and the presentation slides summarizing JJDPC comments and recommendations, as well as a copy of the responses to recommendations from COYC staff, are attached to these minutes.

Chair Labouisse invited a motion to approve the COYC annual inspection report as written by the COYC inspection team and attached in the agenda packet:

**MOTION: Wilson** 

AYES (VOICE VOTE): All present NOES: none ABSTAIN: none

MOTION PASSED.

**b.** Camp Kemp (Labouisse, Flores): The report on the annual inspection of Camp Kemp was presented to the meeting; a copy of the inspection report was attached to the meeting's publicly available agenda. Commissioner Rasmussen asked for the report to be amended to include a recommendation to change the name of the 'Girls Empowerment Program' to 'Youth Empowerment Program', to reflect County standards on gender language.

Chair Labouisse invited a motion to approve the Camp Kemp annual inspection report, amended as referred to above, but otherwise as written by the Camp Kemp inspection team and attached in the agenda packet:

**MOTION: Rasmussen/SECONDED: Wilson** 

AYES (VOICE VOTE): All present NOES: none ABSTAIN: none

MOTION PASSED.



# COUNTY OF SAN MATEO

# Juvenile Justice and Delinquency Prevention Commission 222 Paul Scannell Drive • San Mateo, CA 94402

**Oral Communications (Public Comment):** Michelle Iracheta (Redwood City Pulse) inquired as to whether the JJDPC has requested and received any budget information as part of the inspection process to assess the cost of the programs and services provided. Chair Labouisse noted that this information was not received this year as part of the inspection process.

VI. Partner Updates: Agenda item VI was not covered in the meeting due to time, and in lieu of verbal updates from partners, written updates from Ron Rayes (Private Defender), Melanie Stauffer (Probation) and John Fong (CFS) are attached to these minutes

Recognizing the time, Chair Labouisse invited a motion to extend the meeting by 5 minutes in order to set up a further meeting at which the remaining 2022 inspection reports may be presented for approval by the Commission.

MOTION: Labouisse /SECOND: Swope AYES (VOICE VOTE): All present NOES: none ABSTAIN: none MOTION PASSED.

It was agreed that Commissioners would communicate offline to coordinate setting a date and time for a further Commission meeting in the first two weeks of December 2022 in order to present and approve the YSC and Education inspection reports, with requisite public notice of the agenda for such meeting.

Meeting adjourned at 7:20 pm.

Next Meeting: Tuesday, December 13, 2022

Juvenile Justice & Delinquency Prevention Commission

San Mateo County

# Canyon OaksYouth Center

# COYC – a Short Term Residential Treatment Facility (STRTP)

- Located at 400 Edmonds Rd, Redwood City near Edgewood Park hiking trails
- Opened in 2003 as Level 14 Group Home, received permanent STRTP license in 2019
- 12 bed capacity, serving youth ages 12-18, with serious mental and emotional needs – alternative to psychiatric hospitalization for youth in crisis

# Canyon Oaks Youth Center

- Operated by BHRS –work with service providers within BHRS
- Referrals: Children & Family Services, Juvenile Probation, Court, and local Special Education Departments
- Placement: Youth certified by County Interagency Placement
   Review Committee as requiring intensive mental health services
   at a residential treatment program
- Program Objective: help youth reduce symptoms, gain stability, transition back to least restrictive setting – youth typically stay one year

# 2022 Inspection Comments

- Visited twice in person interviewed residents and staff; ate lunch with residents
- COYC is well run and well resourced; 7 youth in residence:
  - 38 staff: two full time therapists; plus occupational therapist, art therapist and have hired co-occurring AOC therapist (on sabbatical until 6/23); 17 full time residential counselors, 12-13 relief counselors
  - Psychiatrist visits COYC two times/week; available by telephone
     24/7
  - Facilities are bright and modern and generally well-maintained;
     menus are healthy and varied, although kids would like more input

# Comments and Recommendations:

- BHRS Grievance/Problem Resolution Process youth perception of staff retaliation
- Repairs and replacement of equipment delays in procurement
- Food residents would appreciate more input into menu options
- Access to youth JJJDPC may interview only court dependent youth and wards of court (WIC 300 & 600) at COYC in future

# Responses from COYC

- Grievance Process issues:
  - Appreciate that youth acted on their rights to report their feelings of discomfort – always open to feedback from them
  - continue to assess if changes need to be made updating process protocols
  - Further specific trainings for staff from Office of Family & Consumer
     Affairs in December 2022 will address grievance process, non-retaliation and appeal review
  - Have reviewed specific relevant points with staff

# Responses from COYC

- Procurement issues being addressed
- Food/Menus dietician at COYC for 8 hours every 2 weeks:
  - Monthly nutrition assessments for each client
  - Assess each client for food preferences

# Juvenile Justice and Delinquency Prevention Commission (JJDPC) Inspection of Canyon Oaks Youth Center

# Responses to JJPDC Concerns

November 23, 2022

### **#1 BHRS Grievance/Problem Resolution Process**

We remind Canyon Oaks staff to address youth with professionalism, integrity, and respect. Any clinical implications related to any grievances are discussed with the youth's therapist, including talking about their feelings of discomfort, feelings about their safety and overall seeking help when experiencing an interaction that is disrespectful. We also follow all directives by other entities involved when a youth files a grievance.

We are diligently looking at our grievance process and the impact it may have on clients. We are updating the grievance process protocols and looking at such mattes of reintegration, clinical implications, and overall processes. The grievance process highlights that clients will not be discriminated against in any way for expressing a problem or filing a grievance. In December 2022, Canyon Oaks staff will continue with more specific trainings from the Office of Family and Consumer Affairs (OFCA). It will address the grievance process, non-retaliation, & the appeal/grievance review. Finally, additional points reviewed with staff include the following:

- Filing grievances is a legal consumer right and BHRS's contractual obligation. There will be no retaliation of any type against clients for filing grievances.
- Grievances are not clinical occurrences and therefore will not be documented in clinical records.
   The words "grievance", "investigation", "complaint", etc. should not appear in the client's clinical records.
- BHRS is mandated to resolve grievances promptly and within deadlines imposed by the State. Your regular, written updates documenting the investigation's progress are expected and necessary to demonstrate no idle time.
- Ideally, at the conclusion of this grievance the client/provider relationship should be restored, and the client will have a renewed sense of trust in the BHRS system.

We appreciate that the youth at Canyon Oaks acted on their rights as clients to report their feelings of discomfort with one of their providers. We strive to attend to the needs and experiences of our clients at Canyon Oaks, and to always be open to important feedback from them. In turn, we continually look to our policies and procedures to determine if changes need to be made to better serve our clients. It is essential that we provide quality care and services to the youth at Canyon Oaks, and we thank JJDPC for sharing your concerns.

### **#2 Procurement**

- 1) Technology: requests for new computers need to be made through the county ISD procurement system. Staff should reach out to Andrei Ostrea for help.
- 2) A new system including an electronic "white" board has been approved.
- 3) We are awaiting the results of an assessment by DPW concerning installing a different type of washer/dryer. We should get the recommendations soon. This recommendation will include information regarding the needed upgrading of the electrical required for heavier-duty washer/dryers.
- 4) DPW has declined our request to be able to hire a handy man for COYC due to a variety of factors. Janet Gard, Deputy Director of Administration and Finance is asking one more time.
- 5) Henry Voong, management analyst, is the person staff should go to with most requests. He is the designated BHRS staff managing facilities issues. He apprises the Deputy Director of Finance & Administration of large project and/or monetary requests.

The most signification projects/request can come directly to the Deputy Director of Administration and Finance.

# #3 Food

The MOU between the San Mateo Medical Center (SMMC) and BHRS addresses how meals are to be provided to Canyon Oaks Youth Center (COYC) youth. Some of the goals and objectives are:

**Goal:** To provide healthy and nutritious meals to residents and staff at the COYC.

**Objective:** SMMC Department of Food and Nutrition will provide COYC up to 16,000 meals annually, the costs of which are to be paid by BHRS. III. Compliance with Safety Standards All food will be prepared in adherence with FDA guidelines. All foodservice and Canyon Oaks staff will abide by FDA food safety standards while in the food production area and during meal service. This includes proper hand hygiene, cleaning the kitchen after each use, labeling, and dating of all food items, wearing hairnets/beard-nets or hair covering while in kitchen and never storing personal food items in refrigerators or designated patient meal storage areas

One clinical dietician is assigned by SMMC to COYC. The clinical dietitian is at COYC 8 hours every 2 weeks. The dietitian duties include:

- Create the monthly menu for the clients
- Conduct monthly nutrition assessments for each client
- Assess each client for food preferences
- Conduct bi-monthly kitchen audits
- Oversee the kitchen to ensure Title 22 requirements are being followed
- Maintain current policies and procedures for the kitchen to prepare for kitchen inspections

# Other Notes:

### **Access to Youth**

As noted, moving forward, JJDPC Commissioners will be permitted to interview only wards of the court/court-dependent youth at COYC.

To: Monroe Labouisse, Juvenile Justice Delinquency Prevention Commission

From: Private Defender Program Juvenile Office

Date 11/29/2022

Dear Monroe,

In the past four weeks the assignment we made assignments involved 707(b) offenses, school fights and possession of weapons. We are still seeing a high number of cases involving weapon possession. We processed 5 record sealing petitions, and we received 52 calls on the SB 203 (Miranda) hotline for attorney-consultation.

Best,

Ron



# PROBATION DEPARTMENT **COUNTY OF SAN MATEO**

# October 2022 Stats for JJDPC Meeting- November 29, 2022

Youth who are being assessed for diversion services and going through the court process- 179

Youth who are on court-ordered supervision (Informal & Formal)- 118

Total-297

# New cases referred to the department and assigned for diversion:

Assessments with a BHRS Clinician- 5

Juvenile Mediation- 1

John T Keene Victim Impact Awareness Program-1 Chief Probation Officer

Petty Theft Program- 1

Bonnie MacAskill

Assistant Chief Probation Officer

**Christopher Abalos** 

Deputy Chief Probation Officer Juvenile Services and Institutions

Divisions

222 Paul Scannell Drive San Mateo, CA 94402 650-312-8816 650-312-5349

http://probation.smcgov.org

Referrals to District Attorney's Office and five most common referred offenses:

41 Cases-

Misdemeanor, Battery

Felony, First Degree Burglary

Felony, Conspiracy to Commit Crime

Felony, Assault Likely To Produce Great Bodily Injury

Misdemeanor, Driving While Under Influence

# Youth on 90-day/6-month diversion contract:

90-day- 1 6-month-1

# **Supervision Cases:**

Youth with gang orders- 6 Youth in placement- 0 Youth on AB12- (Extended Foster Care Services)- 4 Youth on EMP- 23 (As of 11/23/22)

# Youth served broken down by Race & Gender:

### Race-

Hispanic, Latino or Spanish origin- 61% White- 12%

Black or African American- 10% Other race, ethnicity or origin- 6% Native Hawaiin or Pacific Islander- 5% Asian- 4% Unknown- 2%

# Gender-

Male- 242 Female- 64

# **Number of Deputy Probation Officers in Juvenile Division:**

16



### Monthly Report for Juvenile Justice and Delinquency Prevention Commission Report Period: 11/1/2022 To 11/1/2022

#### 1. Placement County, Minors and Nonminors by Race/Ethnicicy

In County		Minor	Non-	-minors		
Ethnicity/Race	Count	Percentage	Count	Percentage	Sum	Percentage
Asian/Pacific Islander	8	11.8%	1	7.7%	9	11.1%
Black	9	13.2%	1	7.7%	10	12.3%
Latino	35	51.5%	8	61.5%	43	53.1%
Missing	2	2.9%			2	2.5%
Native American	1	1.5%			1	1.2%
White	13	19.1%	3	23.1%	16	19.8%
In County Total	68	100.0%	13	100.0%	81	100.0%
In County Rate		68.7%		36.1%		

Out-of-county		Minor	Non-	-minors		
Ethnicity/Race	Count	Percentage	Count	Percentage	Sum	Percentage
Asian/Pacific Islander	3	9.7%	3	13.0%	6	11.1%
Black	3	9.7%	5	21.7%	8	14.8%
Latino	21	67.7%	12	52.2%	33	61.1%
Missing						
Native American						
White	4	12.9%	3	13.0%	7	13.0%
Out of County Total	31	100%	23	100.0%	54	100.0%
Out of County Rate		31.3%		63.9%		

#### 2. Bay Area Counties, Minors and Nonminors

		Minor	Non-	minors		
County Type	Count	Percentage	Count	Percentage	Sum	Percentage
Bay Area Counties*	85	85.9%	30	83.3%	115	85.2%
Other Counties	14	14.1%	6	16.7%	20	14.8%
Out of County Total	99	100.0%	36	100.0%	135	100.0%

<sup>\*</sup> Bay Area Counties include Alameda, Contra Costa, Marin, Napa, San Francisco, San Mateo, Santa Clara, Solano and Sonoma

#### 3. Relative/Non-Relative Extended Family Member (NREFM) Placements\*

In County	Rela	tive NREFM	No	n-relative		
Ethnicity/Race	Count	Count Percentage		Percentage	Sum	Percentage
Asian/Pacific Islander	2	7.1%	4	13.8%	6	10.5%
Black	1	3.6%	4	13.8%	5	8.8%
Latino	19	67.9%	12	41.4%	31	54.4%
Missing			2	6.9%	2	3.5%
Native American	1	3.6%			1	1.8%
White	5	17.9%	7	24.1%	12	21.1%
In County Total	28	100.0%	29	100.0%	57	100.0%
In County Rate		75.7%		52.7%		

<sup>\*</sup> Excludes Youth in Supervised Independent Living Program (Caregiver type is Self) and Placement Home Types of Guardian Home.

#### 4. Youth in Short-Term Residential Therapeutic Program (STRTP) by Race and Ethnicity

Ethnicity/Race	Count of Clients In Foster Care	Percentage
Asian/Pacific Islander	1	20.0%
Latino	2	40.0%
White	2	40.0%
Grand Total	5	100.0%

#### Out-of-county Relative NREFM Non-relative Ethnicity/Race Count Percentage Count Percentage Sum Percentage Asian/Pacific Islander 11.1% 2 7.7% 8.6% Black 5 19.2% 5 14.3% 77.8% 18 69.2% 25 71.4% Latino Missing Native American White 11.1% 3.8% 2 5.7% Out of County Total 100.0% 26 100.0% 35 100.0% 9 Out of County Rate 24.3% 47.3%

#### 5. Youth in 241.1 Status by Race and Ethnicity

Ethnicity/Race	Count (241.1)	Percentage
Asian/Pacific Islander	1	11.1%
Black	3	33.3%
Latino	4	44.4%
White	1	11.1%
Grand Total	9	100.0%



Calendar Year: 2021-2022

FACILITY NAME: Hillcrest-San Mateo County Youth Services Center

**FACILITY TYPE:** Juvenile Hall

FACILITY CAPACITY: Maximum 180 youth

**FACILITY ADDRESS:** 222 Paul Scannell Drive **FACILITY PHONE NUMBER:** 650-312-5200

**FACILITY MANAGER:** Jehan Clark, Superintendent. **PROBATION STAFF:** I. Bustos –Compliance Officer

**CORRECTIONAL HEALTH:** Nursing Staff

BEHAVIORAL HEALTH & RECOVERY SERVICES: Aurora Peña-Clinician Supervisor and

Regina Moreno-Clinical Services Manager, Youth Division

COMMISSION INSPECTORS: Rasmussen, Bocanegra, & Nori

PRESIDING JUDGE: The Honorable Susan Etezadi

**INSPECTION DATES:** 09/23/2022, 09/30/2022, & 10/06/2022

CORRECTIONAL HEALTH & BHRS INTERVIEWS: 08/30/2022 & 09/23/22

PREVIOUS INSPECTION DATE: August 24, 2021

# **EXECUTIVE SUMMARY**

The Juvenile Hall staff has done an exceptional job limiting the risks, exposure, and spread of the COVID-19 virus. The number of confirmed cases has been minimal. Every staff member played a part in protecting our youth from the virus. The Commission wishes to express our gratitude and appreciation for their efforts, personal sacrifices, and professionalism demonstrated throughout the pandemic.

The Youth Services Center first opened in December 2006. The facility is now 16+ years old and has begun to show considerable signs of wear and age. Particularly in the most utilized areas of the facility—the Administration/Admissions building and Forrest 3 & Pine 4 housing units. More than half of the facility is not being utilized. The facility currently employs 80 people. There are 54 vacant positions at this facility,

The inspection team spent a total of 10 hours, spread over three different dates, inspecting Hillcrest Juvenile Hall. The facility's population ranged between 16-23 youths during our visits. The team spent an additional 1.5 hours interviewing parents/guardians whose children are/were incarcerated at the facility.



Calendar Year: 2021-2022

# The inspection team interviewed:

- 7 Youths
- 4 Members of the Probation Team
- 2 Members of the BHRS Team
- Correctional Health Nursing Staff
- 3 Parents

# Demographics and Data

- Bookings: There were 192 bookings into our Juvenile Hall during this inspection period.
- Releases: there were 187 released during this inspection period.
- Population: The average daily population during this inspection period was: 17 Males and 1 Female
- Out of County Youth: The total number of out-of-county youth booked into the Juvenile Hall during this inspection period was 45 or 18.23% of the population.
- Length of Stay: The average length of stay was 30 days. The median length of stay was 4 days.
- Age: The average age was 17 years old.
- Youth City of Residence: The majority of youth live in Redwood City. San Mateo follows second. East Palo Alto and San Bruno tied for third.
- Race: 99% of the youths detained during this inspection period were children of color.

### Correctional Health

The Correctional Health team continues to do extraordinary work at the Youth Services Center. In addition to providing ongoing care to youth, they manage the facility's COVID-19 vaccination and testing program for both youth and staff. The pandemic has highlighted the urgent need for an electronic medical records system.

# Behavioral Health & Recovery Services – BHRS

The Behavioral Health & Recovery Services team does an extraordinary job seeking innovative ways to provide youth with trauma-informed mental health services and therapeutic tools.

### Substance Abuse Treatment

There are no Substance Abuse programs or treatment available at this facility.

### **Vocational Programming**

There are no vocational programs currently available at this facility.



Calendar Year: 2021-2022

### COMMENDATIONS

The Commission would like to personally acknowledge Officers Owens, Acio, Whitley, Gonzales, and ISM Galera for consistently going above and beyond in their efforts to build and maintain positive relationships with our youth, serve as positive role models and mentors and for assisting them in achieving their therapeutic goals. We are grateful for their dedicated service.

### RECOMMENDATIONS

### COVID-19

- Quarantine: The commission requests Behavioral Health & Recovery Services—BHRS check in with youth twice daily during this detention phase.
- Probation staff provide these youth with items such as books, reading materials, words search, sudoku, color books, and crayons to youth in their cells during quarantine. It is critical that youth have something to do during the 23.5 hours of daily locked confinement. Funding for these items should be obtained through the "Re-Imagine Juvenile Hall" project.

### Documentation

• The Probation Department place a copy of the JJDPC annual facility and educational inspection reports on each housing unit, so youths have access to and the opportunity to read them.

### Policies- Procedures

- Electronic Monitoring: Out of County Youth- Explore opportunities to enter into a reciprocal contract agreement for EMP services with our four surrounding counties: San Francisco, Santa Clara, Alameda, and Contra Costa. This will allow youth whose families cannot afford to pay the EMP fees to be released from our Juvenile Hall. The average EMP costs for an out-of-county-youth range between \$50-100 per day.
- The Probation Department provide copies of their Annual Report and Block Grant Application(s) to the commission upon completion/submission each year.
- Court Orders: Electronic Records Streamlining the data entry process for court orders will ensure staff has immediate access to vital updated information for every youth.
- Provide parents/guardians with the name and contact information for their children's probation officer at the time of admission



Calendar Year: 2021-2022

- Changes to the Point/Level Reward System: The Commission recommends starting all youth at the top level when they arrive at the facility. This would give youth the incentive to maintain their level vs. the frustration associated with earning the level, which can sometimes take a few weeks. The early days in therapeutic detention are critical for youth. particularly for those who have experienced significant childhood trauma..
- Zoom Visiting: The commission recommends Zoom visiting be allowed to be continued indefinitely.

# Appearance of Youth/Personal Hygiene

Proper Care and Maintenance of Ethnic Skin and Hair: 99% of the youth detained at this facility during this inspection period were children of color. To ensure youth have the hygiene products necessary to care for their skin and hair we recommend the following:

- Discontinuing the use of ALL hygiene products that are contrary to the care and maintenance of ethnic hair and skin.
- Excluding ALL hygiene products from the facility's current behaviorally based punishment/reward level 2 step system. The commission does not believe a youth's ability to access and use the proper hygiene products should be dependent on their behavior.
- Updating policies and practices to ensure access to the proper hygiene products are no longer classified as a medical exception or viewed by staff as a luxury or reward.

### Youth Interviews

School to Prison Pipeline: Almost all the youths we spoke with stated their involvement with the criminal juvenile justice system originated at school. Specifically, the Redwood City Elementary & Sequoia Union High School Districts.

• Collaborate with school districts, school boards, and school administrators to help identify and address issues such as bullying that start in elementary school and reexamining policies and practices that are currently contributing to the school to prison pipeline in San Mateo County.

# Parent Interviews:

- Probation join efforts to restore Sam Tans bus service to the Youth Services and Camp Kemp facilities.
- Provide parents with the name and contact information for their child's Probation Officer at the time of admission.
- Provide parents with a copy of their child's court report and court-ordered evaluations.
- Provide parents copies of their child's COVID-19 immunization card and medical records upon release.



Calendar Year: 2021-2022

### Correctional Health

- Create an Electronic Medical Records System.
- Ensure every youth can receive a non-urgent eye exam within 14 days from the date of their request.
- Secure an optical services provider capable of producing eyeglasses and dispensing optical goods within 30 days of receiving a prescription.
- Increasing Dental Services at the facility to two days per month as soon as possible.
- Contract with an on-call emergency dentist in the next 30 days who can respond to dental emergencies within 4 hours. A dental emergency should include but is not limited to: pain, infection, lost or broken teeth, and any other condition(s) deemed urgent by the Correctional Health or Probation staff.

### Behavioral Health

- Dedicated Mental Health Space/Therapeutic Counseling Room(s): The Commission recognizes the immediate need for a dedicated mental health space within the facility. We urge the Probation Department to identify a space where trauma-informed counseling rooms can be therapeutically designed, equipped, and utilized by BHRS staff and clinicians to provide services to youth.
- Additional Staff Training: Provide staff with additional training in the areas of Adverse Childhood Experiences–ACE's assessments, Mental Health, and Trauma and Abuse.

# Staff Interviews & Staffing:

- Hiring: Immediately fill at least 6 of the 54 currently vacant positions to ensure the therapeutic needs of youth, specifically in the Secure Track Program, are consistently met.
- Weekly Shift Schedules: Return to pre-COVID-19 weekly work schedule of 4 ten hour days.
  - o Improve internal and external communication. i.e., staff, BHRS, and service providers.
  - Improve the quality of youth case management services
  - Meet the daily operational needs of the facility.
  - o Increase employee morale.
- Drinking Water: The water fountains on the housing units are turned off due to COVID-19. Placing a water cooler in the back office of each housing unit will ensure staff and youth have access to fresh drinking water.
- Provide an electronic copy of the JJDPC annual inspection reports to all YSC/Camp Kemp staff. This will
  provide staff with a better understanding the role and work of the commission and an opportunity to be
  recognized for their work.

Intake and Admissions



Calendar Year: 2021-2022

- Adverse Childhood Experiences—ACE's Assessments: Formally add the Adverse Childhood Experiences—ACE's assessment to the facility's intake and admissions protocols.
- Assess every child entering the facility for Adverse Childhood Experiences–ACE's.
- Admissions Shower: Adjust the water temperature to allow for hot water.

### Programming and Services

- Implement the 9 Core Treatment Program Recommendations approved by the Commission.
- Increasing the amount of Large Muscle Activity–LMA whenever possible.
- Changing dinner time to 5:00 pm to help alleviate nighttime hunger at bedtime.
- Restore Cable Service and/or start subscriptions with Netflix and Disney Plus.

# Locked Confinement

The commission recommends reducing the amount of time all youths spend in locked confinement.

- Reduce sensory deprivation in cells by providing all youth with books, puzzles, and Chromebook (schoolwork), inside of the cells regardless of behavioral status or level. This is especially crucial for youth who spend 23.5 hours a day in their cells during their intake and quarantine phase.
- Increase programming and activities on weekends to reduce the amount of time youths are locked inside of their cells on weekends.
- Sensory deprivation during mandatory locked confinement time should not be imposed or tied to any punishment or reward system, or behavioral modification program

### Meals and Nutrition

The new food services program has caused a considerable amount of distress among the youth. The number of complaints, grievances, medical visits, and staff time spent on this issue over the past two years has been significant. The commission's previous recommendations on the food services program remain unchanged and are as follows:

- The Probation Department ends their food services contract with the San Mateo County Sheriff's Department as soon as possible. Renewing this contract is not in the best interest of youth at both the Hillcrest and Camp Kemp facilities, and is adamantly opposed by commission.
- Probation resumes their in-house food service program that prepared meals at the facility.

# Culturally and Linguistically Appropriate

Provide information, paperwork, and contracts to families in English and Spanish.

# Technology



Calendar Year: 2021-2022

The commission remains committed to helping Probation create a robust technology program for youth at our Juvenile Hall and Camp Kemp facilities. Giving youths the opportunity to utilize and gain proficiency in the latest technology is a key component in their successful reentry into the community and long term success.

# Exterior of Facility

- Add two picnic tables to the outdoor recreation space. Funding for the picnic tables should be made available through the Re-Imaging Juvenile Hall" project. The picnic tables will provide a multitude of new ways to utilize the space i.e., meals, projects and provide much needed outdoor seating.
- Replace the netting in the basketball hoops and soccer goal.
- The soccer goal is rusted and in need of sanding and repainting.

# Housing Unit: Living Areas

- Carpets: Youth eat meals in the housing units. The change in food services has contributed to extensive food staining of the carpets. The carpets on the Forrest 3, the facility's Intake Unit are damaged beyond repair and require replacement. The remaining carpets on the Forrest 3 and Pine 4 housing units need to be professionally cleaned as soon as possible.
- Adjust the water temperature on the Forrest 3 housing unit to allow for hot water.

# **Individual Cells**

Secure Track youth can now be detained at this facility until they are 25 years old.

- Storage Units: Install individual storage units in each cell using funds from the "Re-Imaging Juvenile Hall" project. Providing individual personal storage units will be especially critical for our long-term and Secure Track youth.
- Electrical Outlets: Explore options for installing electrical outlets in the cells on the Pine-4 housing unit as part of the "Re-Imagine Juvenile Hall" project. Electrical outlets would allow Secure Track youth to use electric razors, charge Chromebooks/technology, and assist in creating the "home like" environment the project is seeking to achieve at this facility

The commission requests the Probation Department provide an action plan addressing each of the above recommendations within 45 days of receipt of this report.

### RECOMMENDATIONS FROM PREVIOUS INSPECTION



REVIEWED	YES	NO	N/A	COMMENTS
Implemented	X			<ul> <li>Pillows: All youth at this facility now receive pillows.</li> <li>Cups: Youths are now allowed to have a paper cup inside their cell to use to drink from their sinks when locked in their cells.</li> <li>Institutional Forms: Forms now include the proper pronouns and self-identifying gender information.</li> <li>Mattresses: Youth are now allowed to "double-up" mattresses to help alleviate back pain and insomnia.</li> <li>Reduce Sensory Deprivation in Cells: Youths are now allowed to hang personal photographs and artwork (i.e., paper drawings, origami) in their cells. While there was some staff confusion and outdated signage on the intake unit regarding what is allowed on cell walls, most staff members were aware of the new policy.</li> </ul>
Pending Implementation	X			<ul> <li>Technology: Donations Received</li> <li>7 MP3 Players with charging stations for Secure Track or long-term youth. MP3 are expected to be implemented in November/December 2022.</li> <li>20 Kindles for use on the Pine 4 and Forrest 3 housing units. Supervisor Canepea and the County's IT Department are working to find a solution for implementation.</li> <li>Books &amp; Media: Utilize SMC Libraries System. Resources.: The Redwood City Library has committed to starting a literacy pilot program at this facility once the technology is in place.</li> <li>Arts Commission: Explore program options and procure artwork. Probation, The Art commission, and JJDPC have formed a partnership to apply for a grant that will provide the funding needed to expand art programs at this facility.</li> </ul>
No Action	X			<ul> <li>Food Services: End the facility's Food Services         Contract with SMC County Jail:</li> <li>*Mental Health Therapy Room</li> </ul>



				Create a therapeutically designed therapy room that is explicitly designated for the youth to receive mental health services from BHRS.  Implement a Vocational Program(s).  Implement a Substance Abuse Program.  Hygiene: Soap and Shampoo: Change brands to alleviate skin and/or scalp medical complaints.  Discontinue use of the standard issue athletic shoe and procure a new one.
Comments	housing un theraputica more exter	nit that wantly appronsive long is is more a	as being priate r g term tl	is inspection, staff brought our attention to an office on in the Pine-4 g cleared out for use as a temporarily mental health space until a more room is created. The Pine 4 housing unit typically houses youth with herapeutic needs. Ms. Galera's extraordinary efforts to make locate a e for youth to receive mental health services is commendable and
		FAC	CILITY	A DATA AND STATISTICS
REVIEWED	YES	NO	N/A	COMMENTS
Admissions Since Last Inspection	X			The facility reported 192 bookings during this inspection period. 187 of the youths were released from the facility.
Average Daily Population	n X			17 Males and 1 Female
Average Length of Stay	X			30 Days was the average length of stay at this facility. The median length of stay was 4 days.
Out of County Youth	X			The number of out-of-county youths was 45 or 18. 23% of the total number of youth booked into the Juvenile Hall.
City of Residence	X			The majority of the youth reside in Redwood City. San Mateo is scond. East Palo Alto and San Bruno tie for 3rd.
Race	X			



			Race	Annual Average		
			Hispanic	74%		
			Black	15%		
			Asian Pacific Islander	5%		
			Native American	3%		
			White	1%		
			Other	1%		
			*See attachments for detailed month	nly graphs.		
Age	X		The average age during this inspecti See attachments for detailed monthl	-		
Gender	X		The monthly average was 17 males and 1 female. See attachments for detailed monthly graphs.			
Staffing	X		There are 80 staff members currently at this facility.			
Vacant Positions	X		There are currently 54 vacant positions at this facility. Staff report the facility is currently experiencing a hiring freeze.			
Housing Units/Facilities: Currently in use	X		Housing Units: Forrest 3 and Pine 4 facilities, school facilities, gym, out room, administrative offices, and sto kitchen are also in use.	door recreational area, visiting		
Housing Units/Facilities Not currently in use.	X		Housing Units:  Mental Health Unit Pine 5 Forrest 1 Forrest 2 Elm 6 Elm 7 Rooms & Facilities: Large Commercial Kitchen			



	<ul> <li>Dining Hall</li> <li>Multi-Sensory De-Escalation/Calming/Art Therapy Room.</li> </ul>				
Comments	The multisensory de-escalation/calming room/art therapy space remains unfinished. The room was being painted by a staff member on the day of our inspection.				
Recommendations	<ul> <li>Probation capture the actual population data on a monthly basis. This data should include all of the demographics outlined above.</li> <li>Data be captured for youths who are temporarily held on out-of-county warrants while they await transfer out of San Mateo County.</li> </ul>				

COVID-19 PANDEMIC RESPONSE							
REVIEWED	YES	NO	N/A	COMMENTS			
COVID-19 Medical Directives	X			The COVID-19 Directives were updated on September 2, 2022			
Number of confirmed COVID-19 cases since the last inspection.	X			We are aware of two COVID-19 cases during this inspection period.			
COVID-19 Notifications	X			Correctional Health oversees notifications for youth. The Risk Manager oversees notifications to staff.			
Testing & Screening	X			The Correctional Health staff is responsible for administering COVID-19 testing to youth and staff.  Upon arrival, youths receive a Rapid Antigen Test before entering the building for booking. If youth arrive after hours when medical personnel is unavailable, youth are tested the following morning.  Youth are retested using a PCR COVID-19 test on day 5.			



				Additional testing is provided to individuals who've previously tested positive, are symptomatic, or whenever an exposure is suspected.
				Employees testing positive for COVID-19 may not return to duty until they test negative.
				Staff & Visitors: A written COVID-19 screening form is completed prior to signing in and entering the facility.
Vaccines Protocols and Vaccination Records				Correctional Health is responsible for administering COVID-19 vaccines, maintaining vaccination records, and managing protocols for unvaccinated employees.  The Pfizer COVID-19 vaccine and booster are offered to each
	X			youth upon arrival at the facility. Parental/Guardian consent is required.
				All visitors (personal, professional, contractors, service providers, etc.) must provide proof of vaccination to enter the facility.
				The facility's quarantine guidelines and protocols varied throughout this inspection period and were last revised in September 2022. The new guidelines are as follows:
				Intake Quarantine: (CDC Defined Observation Period)
				New bookings: Quarantine period is lifted after 5 days.
				<ul> <li>Youth remain on quarantine until test results are back.</li> <li>Rapid antigen tests can be taken while awaiting the PCR</li> </ul>
				result.
Quarantine Protocols	X			<ul> <li>Youth who do not test will stay on observation period for 10 days if no testing is done and symptoms are not present.</li> </ul>
				Positive COVID-19 Test Results & Exposures
				<ul> <li>In custody youth who are exposed to someone with COVID</li> <li>19.</li> </ul>
				• Quarantine for at least 5 days after last exposure (down from
				<ul> <li>10 days)</li> <li>Quarantine can end after Day 5 if symptoms are not present and antigen test results are negative.</li> </ul>
				Youths in the quarantine/intake phase of their detention spend 23.5 hours a day in their cells – 30 minutes are allotted to



				shower. This extended period of locked confinement has been difficult for youth, especially those who struggle with mental health issues. The Commission recommends BHRS check in with youth in the quarantine phase of their detention twice per day. Therapeutic tools should be offered and dispensed generously.
Masking	X			Masking at the facility was mandatory during this inspection period.  It should be noted that masking protocols were revised in September 2022. Masking is now optional except under the following circumstances:  • Whenever an active COVID-19 case is detected • When a new youth is present in the following areas  • Forrest 3 (Intake Unit) • Admissions
Impact of COVID-19 on mail, visiting, and telephone calls.	X			Zoom visits, telephone calls, and mail service remain unchanged from the previous inspection. Visitors are required to show proof of vaccination, complete a brief screening questionnaire, and undergo a temperature check. After the initial quarantine phase, youth can visit behind glass while completing the full quarantine process. When an active COVID-19 case is detected, the impacted housing unit(s) go on lockdown. In-person visiting is suspended during a COVID-19 related lockdown.
Programming Impacts	X			<ul> <li>The majority of pre-pandemic programming has resumed.</li> <li>In-person programming is intermittently interrupted whenever an active COVID-19 case is detected.</li> <li>Substance abuse programming and Catholic religious services remain suspended since March 2020.</li> </ul>
Commendations	exposur minima virus.	re, and sp l. Every The Cor linary eff	oread of staff me nmission	es Center staff has done a exceptional job limiting the risks, the COVID-19 virus. The number of confirmed cases has been mber played a part in protecting our youth protected from the wishes to express our gratitude and appreciation for the sonal sacrifices, and professionalism demonstrated throughout the



Calendar Year: 2021-2022

Recommendations	The commission requests:  • A member of the Behavioral Health and Recovery Services team visit youth in intake/quarantine twice a day, to provide additional support and therapeutic tools, i.e., stress balls, journals, and weighted blankets.		
	<ul> <li>We further request Probation staff provide these youth with items such as books, reading materials, words search, sudoku, color books, and crayons to youth in their cells during quarantine. It is critical that youth have something to do during the 23.5 hours of daily locked confinement. Funding for these items should be obtained through the "Re-Imagine Juvenile Hall" project.</li> </ul>		

#### **DOCUMENT REVIEW INSPECTIONS – HEALTH & SAFETY CODES** REVIEWED YES NO N/A **COMMENTS** Probation staff has conducted quarterly self-inspections using the San Mateo County "Quarterly Office Safety Checklist" during the pandemic to ensure Building/ Facility X the facility remained in compliance and in good working order. Safety Inspection October 2022. – Inspector: Azadeh Imandel Fire Authority Safety Reports are conducted every two years. Facility records indicate the San Mateo Cal Fire inspected the Fire Authority: Fire facility on November 16, 2021. However, we were unable to review X Safety X the inspection report due to the implementation of a new system that no longer produces copies. Inspector: Mike Wischer Deputy Fire Marshall Inspection Date: April 13, 2021 BSCC: Board of State Date of Inspection Report: September 22, 2021 X & Community **Corrections Inspection** Inspector: Mike Bush **Probation Chief:** The current letter on file is dated August 11, 2022. X Letter to BSCC The facility was not inspected during this inspection period. Public Health-Medical / X Last Inspection Date: April 12, 2021. - Chia Chen Lee Mental Health



Environmental Health Inspection Evaluation	X			Evaluation Date: September 15, 2021 Nutra Kids Meal Program – Evaluator: Aris Veloso
Nutritional Health/Retail Food Inspection Program	X			Inspection Date: on November 9, 2021 – Joanna Jarin
Food Services: Juvenile Menu Analysis for T15	X			Inspection Date: December 9, 2021 Correctional Health Dietician, Denise Chu R.D.
JJDPC Education Inspection.	X			Inspection Date: September 12, 2022.
Juvenile Court Judge Inspection	X			Inspection Date: Completed on December 21, 2021 The Honorable Susan Etezadi
Countywide Security Review		X		Due to COVID-19, the facility was not inspected during this inspection period. Inspector: Scott Grosso
Natural Disaster: Earthquake & Fire Drills	X			The facility routinely conducts fire drills with the youth.
Natural Disaster: Wildfire Evacuation Plan and Procedures.	X			Mutual Aid agreements with local jurisdictions are in place should the facility and/or area need to be evacuated.
Air Quality Indoors/Outdoors	X			The facility installed a new ventilation system to address indoor air quality in 2021. Outdoor air quality protocols are also in place for smoke from state and regional wildfires.
				DOCUMENTATION
REVIEWED	YES	NO	N/A	COMMENTS



Facility Budget		X		We were unable to locate or review a budget for this facility.		cility.		
Facility Rules	X			Please see Parent/Youth Handbook in the attachments section.				
Weekly Programming Schedule	X			Staff confirmed programming is the same on both housing units.  Programming schedules are attached. Please note: a portion of the Forrest 3 programming schedule is illegible.				
Grievance Forms	X			Grievance forms are available in Admissions and at the "Staff Desk on the Forrest 3 & Pine 4 housing units.				
Grievance Logs	X			As of July 31, 2022: 40 grievances had been filed in 2022.			22.	
Serious Incident				Type of Incident	Number of Incidents	Comparison	Prior Year	
				Major Disturbance: Injury to Youth.	0	No Change	0	
				Major Disturbance: Involving Multiple Youth	1	Increase 100%	0	
				Staff confirmed programming is the same on both housing units.  Programming schedules are attached. Please note: a portion of the Forrest 3 programming schedule is illegible.  Grievance forms are available in Admissions and at the "Staff Desk" on the Forrest 3 & Pine 4 housing units.  As of July 31, 2022: 40 grievances had been filed in 2022.  Type of Incident  Number of Incidents  Comparison  Prior Year  Major Disturbance: Involving Multiple 1 Increase 100% 0 Youth  Incidents Resulting in New Charges Being 5 No Change 3 Filed  Assaults Between Youth 5 Increase 150% 2				
	v							
Reports- Including Use of Force	X			Programming schedules are attached. Please note: a portion of the Forrest 3 programming schedule is illegible.  Grievance forms are available in Admissions and at the "Staff Desk" on the Forrest 3 & Pine 4 housing units.  As of July 31, 2022: 40 grievances had been filed in 2022.  Type of Incident Number of Incidents Comparison Prior Yea Major Disturbance: Injury to Youth.  Major Disturbance: Involving Multiple 1 Increase 100% 0 Youth Incidents Resulting in New Charges Being 3 No Change 3 Filed Assaults Between Youth 5 Increase 150% 2 Decrease 66.7% 6 Eastraints Per Vouth Use of Force Mechanical Restraints Per Youth Use of Force Mechanical Restraints Per Incident Threats to Staff or Staff Injury 3 Decrease 50% 6 Eastraints Per Incident Threats to Staff or Staff Injury Staff Injuries While 3 Decrease 35% 4 Apagences 35% 4 Apagences 35%				
				Mechanical	15	Decrease 28.6%	21	
				Mechanical Restraints Per	11	Decrease 45%	20	
					3	Decrease 50%	6	
					3	Decrease 25%	4	



	I		I						
				Youth on Special Program (OAA)	25	Increase 4.2%	24		
				Reportable Incidents	58	Increase 81.3%	32		
				Property Destruction	0	Decrease 100%	8		
				Period-over-period analys There were zero incidents	_	•			
Serious Incident				Туре	Number of Incidents	Comparison	Prior Year		
Reports: Suicide Attempts, Suicidal	X			Suicide Attempts	1	Decrease 50%	2		
Statements &	Λ			Suicidal Statements	6	Increase 200%	2		
Self-Mutilation				Self-Mutilation	16	Increase 1500%	1		
Secure Track Plan	X	X		The Secure Track plan was not available at the facility. However, the inspection team located a copy on the San Mateo County Board of Supervisors and State of California BSCC websites.					
				The Probation Departs Spanish version would					
Youth Services Center Parent/Youth Handbook	X			The Parent/Youth han changes in California Bill of Rights.					
				Please see the attachments for a copy of the handbook.					
Intake & Admission Forms	X			The intake and assessifamily relations, educinvolvement, insight,	ation, employ	ment, substance use			
Institutional Case Plan	X	X		Institutional Case Plan are incarcerated for 30 to review a sample I during our inspection.	Days or mor	e. We did not have t	he opportunity		
Medical, Dental, BHRS Request Forms.	X			Medical/Dental Requestion having timely access					



				services have been reduced to once per month. Two of the youth we spoke with were waiting to be seen by the dentist. One of them had an abscessed tooth that was being treated with antibiotics.			
Reentry Services	X			Re-entry services are currently contracted out to Fresh Lifelines for Youth–Fly. The inspection team was unable to locate a copy of the renentry services contract or obtain any additional information on the terms and costs associated with these services.			
Approved Magazine & Books List	X			Staff maintains discretion to deny any item on the approved list based on its content. The Commission recommends updating this list annually to ensure it is current. Please see attachments.			
The commission recommends the Probation Department offer their Parent/Youth Handbook in English and Spanish. Many youths speak English as a second language, and their families cannot read or speak English.							
Recommendations	<ul> <li>The commission recommends</li> <li>Updating the Approved Magazine &amp; Booklist annually to ensure it is accurate.</li> <li>The Parent/Youth handbook should be updated in 2023 to reflect the changes in California law after the passage of AB2417, the Youth Bill of Rights.</li> <li>The Parent/Youth handbook is in English–a Spanish version would benefit a large portion of the families we serve.</li> </ul>						
	POLICIES & PROCEDURES						
REVIEWED	YES NO N/A COMMENTS						
Parental Consent Forms: Medical, Dental, Behavioral Health Record	X X			While we physically did not see all of the forms listed, the majority were reviewed, and the processes for each area were discussed.			



Request Forms: Medical, Dental, and Behavioral Health	X		
Use of Force Policy	X		
Behavior Policy	X		
Anti-Harassment and Bullying Policies	X		
Cell Safety Checks	X		Staff checks each cell every 15 minutes. Every cell has a barcode that is scanned during each safety check.
Behavior Modification Program	X		The facility uses a 2-step incentive based behavioral modification program. All youths start at Step 1. Youths report that it typically takes 2-3 weeks to advance from Step 1 to Step 2.  Step 1  No canteen snacks or special food items are allowed.  No alternative hygiene products are allowed.  Segregated recreation activities: Youth on Step 1 recreate with Step 1 youth.  Step 2  Can receive snacks for canteen on Sundays.  Can have additional or special foods.  Can use alternative hygiene products  Can participate in special programming with staff.  Can serve as a helper on the unit
Personal Items: Allowed in cells.	X		Photos, drawings, paperback books, magazines, letters, *pencils journals, and paper. Some items may be subjected to limits. i.e., 5 paperback books. *until 8:30 pm
Personal Items: Prohibited in cells	X		Chromebooks, hardcover books, alternative hygiene products, and any item(s) that exceed the approved limits. Prohibited items are held at the staff desk for use on the housing unit.



Visiting Policy and Procedures.				Visitors must show proof of vaccination to enter the facility.		
				With the exception of most parents/guardians, visitors require the approval of the youth's probation officer or the courts.		
	X			In person visits conducted during the quarantine or intake period are behind glass. Zoom visiting is available in the evenings. The commission recommends that Zoom visiting be continued indefinitely. Please see the attachments section for additional information.		
Mail	X			No changes noted from the previous inspection.		
Technology		X		We were unable to review the technology policy for this facility.		
Implementation of Court Orders	X			Court orders are relayed through handwritten paperwork provided at each court hearing. The notes are then entered into a computer within 24 hours.		
Electronic Monitoring Program: EMP	X			Electronic Monitoring Program–EMP: Out of County Youth–Explore opportunities to enter into a reciprocal contract agreement for EMP services with our four surrounding counties: San Francisco, Santa Clara, Alameda, and Contra Costa. This will allow youth whose families cannot afford to pay the EMP fees to be released from our Juvenile Hall. The average EMP costs for an out-of-county-youth range between \$50-100 per day.		
Release: Deportation ICE Cooperation/ Notification Policies		X		The Probation Department's ICE notification and cooperation policy are currently under review by County Counsel.		
Probation: Annual Reports, Budgets & Block Grant Information	X			The commission requests a Probation forward an electronic copy of the annual report and block grant applications to the Chair upon completion/submission.		
Comments	Currently, there is no policy or system in place to notify the commission when a serious incident or major policy, programming, or service change occurs.					



<ul> <li>Notifications: The commission requests notifications related to policy program, or service changes be included in probation's monthly report out at JJDPC meetings.</li> <li>Electronic Monitoring Program—EMP and Out of County Youth—Explore opportunities to enter into a reciprocal contract agreement for EMP services with our four surrounding counties: San Francisco, Santa Clara, Alameda, and Contra Costa. This will allow youth whose families cannot afford to pay the EMP fees to be released from our Juvenile Hall. The average EMP costs for an out-of-county-youth range between \$50-100 per day.</li> <li>Court Orders: Electronic Records - Streamlining the data entry process for court orders will ensure staff has immediate access to vital updated information for every youth.</li> <li>Change the current point based behavioral Step program to start all youth at the top level when they arrive at the facility. This would give youth the incentive to maintain their level vs. the frustration associated with earning the level, which can sometimes take a few weeks. The early days in therapeutic detention are critical for youth. particularly for those who have experienced significant childhood trauma. Researchers in London found the traditional policy of starting children with no grade/points to work their way up is incompatible with natural brain function www.deseret.com/2014/6/20/20543483/give-them-an-a-research-shows-why-starting-w ith-an-a-grade-is-better-for-students-than-earning-</li> <li>Zoom Visiting: The commission recommends Zoom visiting be allowed to be continued indefinitely.</li> </ul>

DUE PROCESS								
REVIEWED	YES	NO	N/A	COMMENTS				
Write-up criteria, process, and consequences. i.e., loss of privileges.	X							
Grievance Process	X							
Grievance Trends	X			40 grievances were filed between January 1 - July 31, 2022. 33 grievances were filed during the last inspection period.				



				Most grievances were related to staff decisions to remove points for minor infractions. For example, points were removed from youth for talking while in the shower. Another was for talking cell to cell. There were also grievances related to school. A youth reported a female teacher had made a racist comment. Others were related to the substandard food.					
APPEARANCE OF YOUTH / PERSONAL HYGIENE									
OBSERVED	YES	NO	N/A	COMMENTS					
Appearance	X								
Showers	X			Youth are allowed to shower every day.					
Clothing	X			The clothing was clean, suitable for the weather and indoor temperature, appropriately sized, and in good condition.					
Outdoor Wear	X			Our inspection occurred in late August and early September when the weather was hot. We did not observe youth wearing coats or jackets. Youth did confirm they had access to outdoor wear.					
Shoes: Athletic	X	X		The standard athletic shoe is not suitable for youth detained for more than 30 days. Youth report having blisters, knee/ankle injuries, and soreness on the arches of their feet, all of which can significantly interfere with their ability to participate in large muscle exercises and cause unnecessary pain and discomfort. The Commission urges Probation to provide the alternative "New Balance" athletic shoes to all youth detained at this facility for more than 30 days. The alternative shoes have been approved by the facility and are currently being provided to youth who have obtained medical approval for them. Youth wearing alternative athletic shoes report that almost all of their symptoms have resolved.					
Shoes: Shower	X								
Hair Cuts	X			Group Supervisor Raheem Owens provides haircuts to male youth using professional grade hair clippers that were donated by a					



				community member. Youths speak very highly of Supervisor Owens and say he does a good job cutting their hair.  Due to COVID-19, haircuts were intermittently suspended during this inspection period.		
Nails	X					
Skin	X			Youth report that the body soap, shampoo, and lotion continue to cause reactions that result in unnecessary pain and discomfort.  Several stated these hygiene items made their skin and scalp "really dry and itchy." One youth showed us that his hair was actively falling out.  Issues related to the soap, shampoo, and lotion at this facility have been well documented over an extended period of time and result in multiple visits to Correctional Health each year.		
Shaving	X			Youth are allowed to shave daily using disposable razors. Electric razors are not an option at this time.		
Hygiene Items	X			The Commission recommends discontinuing the use of any hygiene product(s) that are contrary to the care and maintenance of ethnic hair and skin. 99% of the youth detained at this facility during this inspection period were children of color.		
Other	X			Youth were engaged in this inspection process and generally in good spirits. None of the youth we spoke to appeared to be overly medicated or hesitant to speak with us.		
Comments	The current athletic shoe is not suitable for youth being detained for more than 30 days. Youth continue to report blisters, knee and ankle injuries, and soreness on the arches of their feet; all of which can significantly limit their ability to walk, exercise, and cause unnecessary pain and discomfort. The current athletic shoe is of inferior quality and prematurely wears out after 30-45 days. While youth can request a new pair of shoes at any time, this policy fails to address the underlying cause of the problem and fails to solve the orthopedic issues deriving from their continued use. Replacing athletic shoes every 1-2 months is neither financially prudent nor environmentally responsible.					



	The Commission recommends the Probation Department provide the alternative "New Balance" athletic shoe to all youth detained at this facility for more than 30 days.									
INTERVIEWS										
YOUTH INTERVIEWS										
INTERVIEWED	YES	NO	N/A	COMMENTS						
Do you have any immediate needs or general concerns?	X			Two of the youths were waiting to see the dentist.						
Have you seen medical, dental, or behavioral health staff?	X			Youth express easy and timely access to medical care and behavioral health services. They report extended delays in seeing the dentist.						
Have you utilized any of the Therapeutic tools offered by BHRS?	X			Therapeutic tools are being utilized by most of the youths and are reported to be very beneficial. These tools include stress balls, weighted blankets, journals, and sleep logs.						
Do you know and understand the rules, procedures, and expectations at the YSC?	X			Most of the youths have been at the facility for an extended period of time and understand the rules and expectations.						
Do you know which staff member prepares your reports for court?	X									
Are you familiar with the grievance process?	X			The majority of youth understood what a grievance was and how to file one.						
How many hours do you spend locked inside of your cell on an average day?	X			Youths report being in their cells between 12.5 - 14.5 hours per day.						
Emergency Call Light: Please explain if and how the call light in your cell is used.	X			All of the youth knew how to use the call light. They stated staff usually responds to call lights during rounds every 15 minutes.						
Have you participated in a natural disaster drill or been	X			A fire drill was held the week before our inspection.						



instructed on what to do in the event of an emergency.?								
Would you be interested in reading the annual inspection reports when they are completed?	X			<ul> <li>The commission recommends the Juvenile Hall &amp; Educational Inspection be distributed as follows:</li> <li>Placing a physical copy on each housing unit, so youths have the opportunity to read it.</li> <li>Providing an electronic copy to all staff members</li> <li>Providing an electronic copy to any parent or guardian who requests one.</li> </ul>				
What was your intake and quarantine experience like? Please explain	The physical and psychological impacts of the initial quarantine period can be significant, particularly for youth who suffer from the impacts of mental illness, trauma, and abuse.  The youth we interviewed who had recently entered the facility stated they had either personally experienced or witnessed someone experiencing increased stress and anxiety due to the isolation and sensory deprivation of being in their cells for 23.5 hours a day. They reported an inability to sleep, and eat, and reported physical symptoms such as nausea and vomiting during this initial period.  Youths who have been at the facility for more than 6 months reported that quarantine was "hard" because "it was so boring" and that "there was nothing to do." Youths had also missed being able to attend school during this phase of their detention.  There were inconsistencies related to the amount of time each youth spent in the initial quarantine phase. This time ranged from 72-120 hours, depending on the day and time of their arrival and advancements in COVID-19 testing. Time frames appeared to decreas as the pandemic began to ease and the facility's quarantine protocols were adjusted.							
Describe a typical day at the facility.	Youths explained that their days generally begin at 8 am and end at 9 pm. On weekdays, they attend school and court during the day and have programming at night. On weekends, youth perform chores after breakfast, including cleaning their cells and assisting with tasks on the Unit. Christian church services are offered on Sunday mornings. Afternoon and evening programming varies on weekends. Youths shared that "taking it in" for the day at 9:00 pm was hard for them. Especially during Day Light Savings Time in the late spring and summer, when it is still light outside.							
Current Programming	Please	Please see the weekly programming schedule in the attachment section of this report.						
What programs do you look forward to participating in most	_	Large Muscle Activity–LMA, Beat Within, and the Art of Yoga program.  The least popular program is the Art program.						



and least?							
What types of programs are the most useful in helping you achieve your therapeutic goals?	<ul> <li>Vocational Programs: Youths expressed the need for vocational programs and training, particularly in the building trades and computer coding. Both of which can provide them the opportunity to earn the livable wages and benefits needed to be live and succeed in San Mateo County.</li> <li>Programming Redundancy: Youth who have been at this facility for extended</li> </ul>						
	<ul> <li>Motivational Speakers: When asked if there was additional programming that could assist them in reaching their therapeutic and rehabilitative goals, many expressed interest in hearing from inspirational speakers. Specifically, those who have overcome similar life experiences and are now living happy, healthy, and productive lives.</li> </ul>						
	<ul> <li>Large Muscle Activity – LMA: Youth enjoy the physical exercise, socialization, and the camaraderie participating in team sports provides to them. The youths we interviewed would like to have outdoor LMA time increased. Rigorous physical activity helps release stress, improves appetite, and improves the ability to sleep.</li> </ul>						
	Generally, youth feel they are being treated fairly by staff and all reported having at least one staff members they trusted enough to confide in.						
Describe interactions between staff and youth.	Every youth spoke highly of officers Raheem Owens, Bruce Acio "Ace" and Rey Gonzales. When asked why, they said it was because they took time to talk with them, were reasonable, and felt that they understood what they were going through. It was clear that these staff members go above and beyond to build and maintain positive relationships with the youth and serve as mentors and positive role models while assisting them in achieving their therapeutic goals.						
Describe the meals and food at the facility	While food complaints are not at the crisis level they were during the last inspection period, food continues to be an ongoing issue at this facility. Youth reported several issues with the food, i.e., "the rice is hard, like little rocks" and "the noodles are crunchy on top like they been sittin' out." They also report issues with the quantity, quality, temperature, taste, and flavor of the food. A few had received medical approval since the last inspection to have an additional snack or peanut and jelly sandwich to help alleviate their hunger. Youths explained that dinner time is "too early". Dinner is served at 4:00 pm on weekdays and Saturdays and 3:50 pm on Sunday's They reported eating dinner so early causes them to go to bed hungry. Due to COVID-19, youth were eating meals inside cells until September 2022.  There were no reported incidents of choking or food poisioning.						



Beverages		Cow's milk is the primary beverage served with meals. Additional beverage options such as water, horchata, juices, and teas should be offered.										
Family Communication Telephone Calls & Visiting	Zoom visiting is exceptionally beneficial for youths and families. Unlike traditional visiting, Zoom provides younger siblings and extended family members an opportunity to participate in visits. Zoom also removes economic barriers by eliminating the need for transportation, childcare, and travel time away from work—which benefits the whole family.											
	rehabil	The youth we interviewed were engaged, respectful, and appeared to be invested in their rehabilitation. They reported doing well in school and expressed a desire to continue to learn, advance their education, and master new skills. They would like the opportunity to earn a college degree and complete an apprenticeship program.										
Comments	The commission is concerned about the physical and psychological impacts of the initial intake/quarantine period, particularly for our youth who have a mental health diagnosis.											
	It is also important to note he critical role food plays in a youth's ability to learn and participate in their therapeutic treatment. Youth must have adequate amounts of quality, appetizing, and culturally competent food in order to achieve their educational and therapeutic goals.											
Commendations	The commission wishes to acknowledge Raheem Owens, Bruce "Ace" Acio, and Rey Gonzales for going above and beyond to build and maintain positive relationships with the youth, serve as positive role models and mentors, and assist them in achieving their therapeutic goals.											
Recommendations	<ul> <li>The commission recommends the following:</li> <li>Placing a copy of the JJDPC's annual Juvenile Hall &amp; Educational Inspection on each housing unit so youths have the opportunity to read it.</li> <li>Increasing the amount of Large Muscle Activity whenever possible.</li> <li>Extending the programming day to 9:30 pm</li> <li>Changing dinner time to 5:00 pm everyday to help alleviate nighttime hunger.</li> <li>Offering non-dairy and alternative beverage choices with meals i.e., water, horchata, almond milk, juice, and tea.</li> </ul>											
			PARE	NT INTERVIEWS								
QUESTIONS	YES NO N/A COMMENTS											



Do you or your child have any immediate needs or concerns?		X		
Initial Notification: What information was provided to you?	X	X		One parent reported receiving no information. She knew her child was at the Juvenile Hall because the police arrested him in front of her for reasons she did not know. After failing to reach someone at the Juvenile Hall by phone, she had someone drive her to the facility the following day to find out why her son had been arrested and how long he may have to stay.
				Another parent reported receiving a phone call from the facility notifying them of their son's arrival. The family received a second call a couple of days later informing them of the court hearing. They could not remember who made the call.
Notification of Court Proceedings	X			All families reported receiving a telephone notification regarding court.
When was your first contact with your child's lawyer?	X			All of the parents reported having their first interaction with their child's lawyer just before court.
Do you know which staff member prepares your child's reports for court?		X		Parents would like to receive a copy of their child's court reports, mental health evaluations, and their child's COVID-19 immunization card(s).
Do you know how and who to contact with questions or concerns regarding your child?		X		Spanish speaking parents reported that it was hard for them to make contact with the facility. They did know know how or who to contact to receive or discuss information about their children.
Have you attended an IEP meeting with your child?	X	X		One parent had attended an IEP meeting for their child. Another parent was informed that the school does not hold IEP meetings in the summer. Hillcrest school is a year round school.
Have you spoken to a member of the medical, dental, or behavioral health staff?	X			
Have you visited your child while at this facility? If yes, do you visit in person or Zoom?	X			Most families visit in person and on Zoom.



Telephone & Zoom: Quality and Ease of Use	X			Parents are grateful for the opportunity to use Zoom. There were some technical issues reported such as problems connecting, and needing to have a stable internet connection.			
What forms of transportation do you use to get to and from the Juvenile Hall/Court.	X			Personal car and UBER. There is no public transportation to the Youth Services Center and Camp Kemp facilities. Sam Trans cut services to the facility this summer.			
Is there anything else you would like to share or discuss?	X			Parents feel disconnected and want to be more involved with their children's treatment and therapeutic goals. Most only receive oral updates in court and when the Judge reads portions of the Juvenile Hall report aloud.			
Comments	The majority of parents are Spanish speaking and require translation services.						
Recommendations	<ul> <li>The Commission recommends the following:</li> <li>Probation join efforts to restore Sam Tans bus service to the Youth Services and Camp Kemp facilities.</li> <li>Provide parents with the name and contact information for their child's Probation Officer at the time of admission.</li> <li>Provide parents with a copy of their child's court report and court-ordered evaluations.</li> <li>Provide information and forms in Spanish.</li> <li>Provide parents copies of their child's COVID-19 immunization card and medical records upon release.</li> </ul>						

STAFF INTERVIEWS							
QUESTIONS	YES	NO	N/A	COMMENTS			



Do you have the tools, training, and staffing needed to perform your duties?				The general consensus among staff is that they are equipped to perform the basic duties of their jobs. However, they expressed a desire to become proficient in the following key areas.
				• Staffing: Due to the low population, the facility is operating at minimum staffing levels. If there is an incident with a youth, a sick call, vacation, or injury can put pressure on the whole team and make it hard to manage everything on the housing unit. Overtime is used to cover gaps in coverage. Staff are not allowed to leave the facility for lunch or breaks. For this reason, meals are provided. Staff noted that there has been an increase in the percentage of youth with mental health needs and feel BHRS needs additional staffing.
	X		• Tools: Television and movies are part of the weekly programming schedule. Youths enjoy this programming and it requires minimal staff time to conduct. However, the facility no longer has cable service. Cable service was disconnected in an attempt to cut costs. This means that staff often must use their personal Netflix and Disney Plus accounts to access movies and tv programs to show the children. Staff do this because they know how much the youth enjoy this programming but feel that it is ultimately the facility's responsibility to provide these services. The commission agrees with staff and urges the Probation Department to restore cable service or start subscriptions with Netflix & Disney Plus. The commission is mindful of the unintended consequences of this request and urges Probation to continue to allow the current practice until they can put services into place.	
				<ul> <li>Drinking Water: The water fountains on the housing units are turned off due to COVID-19. Staff would like a water cooler placed in the back office of each housing unit so theyhave access to fresh drinking water. It should be noted that this is also an issues for youths on the housing unit and a water cooler service would be beneficial for all involved.</li> </ul>
				<ul> <li>Training: Staff is interested in receiving more training in the areas of childhood trauma and mental health. They believe additional training in these areas will give them the knowledge and skills needed to effectively manage, support, and work with the youth.</li> </ul>



Do you have any suggestions or ideas on how to improve the daily operations or maintenance of this facility?	X		Housing Unit Staff would like to have bi-weekly meetings with service providers that will allow them to be able to discuss each youth's treatment needs and progress. This would include members from BHRS, Education, and Unit Staff.
How is critical information communicated to staff and service partners? i.e BHRS, school, attorney.	X		Most information is exchanged orally, court and legal information are computerized, service partners use e-mail, BHRS, Courts, Correctional Health, and the School all use different systems. The change from 4-10 hours
Are the individual therapeutic plan goals and recommendations tracked and measured against actual outcomes?	X	X	While probation reports document individual progress, there is no system in place to capture data that can be used to measure a youth's progress and the overall effectiveness of specific programming, treatment, and services being provided.  The Commission recommends Probation capture this data moving forward.
Court Reports How are youths assigned to probation staff?	X		Supervisors assign each youth to a staff member. Staff members are responsible for writing court reports for their assigned youth.
Do you have any suggestions or ideas on how to improve internal or external communications?			Reinstituting 4 day/10 hours shifts would greatly increase staff's communication ability to communicate and participate in briefings at the start and end of each shift
Searches: Are youth, their belongings, and cells, routinely searched?	X		
Are there any programs or services you would like to see implemented at this facility?	X		Staff explained the facility no longer offers several programs that staff stated had been successful in the past. The examples given were parenting classes for youth, AA/NA substance abuse, victim awareness, and cooking classes with staff.
Staff Promotions	X		Staff members expressed that they felt the promotion process at this facility was generally fair.
Staff Support Services: Serious Incident Debriefing	X		Support services are available to staff. Staff feels these services are beneficial and support one another in obtaining any services they may need. There are no stigmas attached to utilizing supportive services.



Is there envene you wish								
Is there anyone you wish to recognize for their exceptional teamwork or outstanding service?	X			Staff expressed a desire to acknowledge all of their colleagues as each one brings a unique set of skills, qualities, and experience that contribute to the team's overall success.				
Is there anything else you would like to discuss?	X			Staff are not allowed to leave the facility during their lunch and break times. For this reason, Probation provides staff with meals.				
Staff Commendations	years. 4- 10 h began manag caused essenti so did staff re colleag	Most of the Juvenile Hall staff have been employed with the Probation Department for 10+ years. Prior to the pandemic, there were 3 shifts (day, swing, and graveyard), and staff worked 4- 10 hour days per week. Once the pandemic hit, staff had to give up their schedules and began to work 5- 8 hour days. This sudden shift during a pandemic was difficult for staff to manage. Especially for staff members who had families and children to arrange care for. It caused increased commute and childcare expenses as well as the added stress of being an essential worker a worldwide pandemic. As the population of the facility continued to drop, so did staffing levels. This required staff to work much harder, for less. Throughout it all, the staff remained solid in their commitment to serving our youth and supporting their fellow colleagues. The Commission wishes to acknowledge the personal sacrifices they endured and the professionalism with which they carried out their duties.						
	The commission recommends the Probation Department:							
	• Allow staff be allowed to return to their pre-pandemic 4–10 hour weekly work schedules. This will allow staff the additional time needed to communicate between shifts and significantly increase employee morale.							
Recommendations	•			weekly team meetings with housing unit staff and service providers ation) to discuss each youth's treatment needs and progress.				
	<ul> <li>Provide an electronic copy of the JJDPC annual Inspection report to all staff members. This will provide staff with a better understanding the role and work of commission and opportunity to be acknowledged for their work.</li> </ul>							

ANCILLARY SERVICES								
CORRECTIONAL HEALTH								
INTERVIEWED	YES	NO	N/A	COMMENTS				
Medical	X			All youth receive a physical exam upon entering the facility. The facility also provides vaccinations, medical screenings, and testing. Medical				



			histories are obtained from parents/guardians, primary care, and mental health providers. Continuity of care and treatment is prioritized, particularly with regard to psychotropic medications.
Medical Records System	X	X	The facility does not have an electronic medical records system. handwritten charts are kept in a chart room. The COVID-19 pandemic and the introduction of the Secure Track program have highlighted the urgent need to implement an electronic medical records system at this facility.
Emergency and Specialized Care	X		Two youths reported needing outside medical services during this inspection period. One reported needing emergency medical care that was handled promptly and professionally.
Pharmacy Services	X		Pharmacy services are provided by the county hospital, the San Mateo County Medical Center.  Parents may also be allowed to bring their child's prescribed medication(s) to the facility, when applicable.  Youths are provided a 30-day supply of most prescribed medications upon their release.
Dental Care	X	X	A dentist visits the facility once a month to provide youth dental services. Dental services can include exams, cleanings, fillings, root canals, and crowns. An oral surgeon can be made available to perform oral surgery (i.e., remove wisdom teeth) when needed. Two of the youths we interviewed were waiting to be seen by the dentist. One of them had an abscessed tooth that was being treated with antibiotics until the dentist come, later in the month. Several youths mentioned having pain and discomfort related to their wisdom teeth.
		The commission recommends increasing dental services to at least twice a month to better meet the dental needs of the youth at this facility. An on-call dentist who can respond to dental emergencies within 4 hours is also urgently needed. A dental emergency includes: moderate or severe pain, infection, lost or broken teeth, and any other condition deemed urgent by Correctional Health or Probation staff	
Optical Services	X		The amount of time it takes for youth to receive an eye exam and eyeglasses can be as long as 8-12 months. This delay is excessive and can interfere with their activities of daily living, education, recreational activity, physical and mental health. For these reasons, a timeline for services must be established to avoid excessive unnecessary delays.



Calendar Year: 2021-2022

Dietary and Nutrition	X			Fruit, snacks, and meals are contractually provided by the Dietary Staff at the Maple Street Correctional Facility, operated by the San Mateo County Sheriff Department. Correctional Health can prescribe additional food for youth. Sample food menus are attached.
Recommendations	The co	<ul> <li>Implementing an Electronic Medical Records System</li> <li>Increasing Dental Services at this facility to twice a month.</li> <li>Contracting with an on-call dentist who can respond to dental emergencies within 4 hours. A dental emergency includes pain, infection, lost or broken teeth, and any additional condition(s) deemed urgent by Correctional Health or Probation staff.</li> <li>Ensuring every youth can receive a non-urgent eye exam within 14 days from the date of their request.</li> <li>Securing an optical services provider capable of producing eyeglasses and dispensing optical goods within 30 days of receiving a prescription.</li> </ul>		

#### BEHAVIORAL HEALTH & RECOVERY SERVICES INTERVIEW

REVIEWED	YES	NO	N/A	COMMENTS
Is a mental health assessment or screening completed for each youth at intake?	X			A member of the BHRS team checks in on every youth when they enter the facility and assessments are done accordingly.
Does BHRS conduct mental health screenings/assessments ordered by the court?	X			Formal evaluations are performed by doctors that are assigned through the courts.
Is there a process for implementing court-ordered emergency mental health services?	X			
Psychiatric Emergency Protocols.	X			
Self-Harm Protocols	X			



Psychotropic Medications: evaluation, coordination, and continuity of care.	X							
Does BHRS provide substance abuse treatment?	X			While BHRS works with youth on the underlying issues that may contribute to substance abuse, and strategies for making healthy decisions, they do not have a substance abuse treatment program.				
Staffing: Is the BHRS team at this facility fully staffed?		X		BHRS is in the process of hiring additional staff.				
Are staffing levels adequate to provide services and meet the level of care clients need?	X							
Has BHRS been given a designated space(s) to provide mental health services within the facility? If yes, does it meet the criteria.needed to be classified as a therapeutic environment?		X						
Translation Services: Are translation services provided to clients and their families?	X							
Current Caseload Ratio	Х			BHRS clinicians carry a caseload of approximately 10 clients—which is unchanged from the last inspection period.				
Please list the services BHRS provides to clients at this facility.	BHRS provides the following services to youth at this facility:  Cognitive Behavioral Treatment (CBT), trauma-focused cognitive-behavioral therapy, crisis intervention, psychotropic medication management, sleep health, insomnia treatment, rape trauma services, family therapy, and group therapies.							



Therapeutic tools and aids currently available at this facility. Please list.	A variety of therapeutic tools, including journals, weighted blankets, stress balls, and sleep logs, are utilized to assist youth in their therapy and therapeutic goals.
How might mental and behavioral health treatment and services be improved at this facility?	Dedicated Mental Health Space/Therapeutic Counseling Rooms  The facility currently lacks a dedicated Mental Health space for clinicians to provide mental health care and services to youth. Trauma-informed counseling rooms have therapeutic layouts, soft furnishings, and flooring materials (rugs/carpets) to help provide clients with a sense of safety and comfort. Clinicians currently conduct therapy in programming rooms located on the housing units. These programming rooms lack the privacy needed to ensure conversations cannot be heard or seen from outside the room. The use of programming rooms also creates conflicts with programming schedules, which can interfere with or delay mental health services.  Additional Staff Training  Youth who have experienced chronic trauma often do not believe that adults can or will protect them. Implementing trauma-informed care requires comprehensive training.
Comments	Youth report very positive interactions with the BHRS clinicians and staff at the facility. Most youth detained at this facility receive some level of mental health services.
Recommendations	<ul> <li>Dedicated Mental Health Space/Therapeutic Counseling Rooms: The commission recognizes the immediate need for a dedicated mental health space within the facility. We urge the facility to identify a space where trauma-informed counseling rooms can be therapeutically designed, equipped, and utilized by BHRS clinicians.</li> <li>Additional Training for Probation Staff Training: The commission also supports the recommendation to offer staff advanced training on providing trauma-informed care and services to vulnerable youth populations.</li> </ul>

				STAFFING
	YES	NO	N/A	COMMENTS
Is the facility fully staffed?		X		The facility is currently operating at minimum staffing levels.



Are staffing levels adequate to ensure programs, activities, and services are provided, as required by law?	X			COVID-19 has exacerbated staffing challenges at the facility. Youth report being unable to participate in programming if a staff member calls in sick. Staff shortages also impact the delivery of mental health services as two staff members must be on the unit in order for the clinician to come onto the unit and provide services. Units have been consolidated to provide more staff coverage. Youth in the Camp Kemp program are brought over to the juvenile hall to sleep each night.		
Does the facility maintain mandated sleeping ratios? (1:30)	X					
Does the facility maintain mandated awake ratios? (1:10)	X					
Is diversity reflected in the workforce?	X			Racial, ethnic, and gender diversity are clearly demonstrated throughout the workforce.		
Bilingual and multilingual staff members.	X			There is always at least one staff member on duty that is bilingual in Spanish. 24/7 language interpretation services are also available via a call center.		
Hiring	X			The facility is currently under a hiring freeze. Employees reported that qualified applicants are often unable to pass the background process.		
Promotions	X			Employees generally believe that the facility's promotion process is equitable and transparent.		
Recommendations	The commission recommends:  • Hiring: Immediately fill at least 6 of the 54 currently vacant positions to ensure the therapeutic needs of youth, specifically in the Secure Track Program, are consistently met.					
INTAKE AND ADMISSION						
REVIEWED	YES	NO	N/A	COMMENTS		



Orientation: How does staff ensure youth comprehend the facilities rules, procedures, and what is expected of them during their detention?	X			At intake, youth have an orientation with a member of staff who orally goes over the rules of the facility and expectations of youth while they are detained. Staff also goes over programming, and visiting, and answers any questions the youth may have. The Probation Department also issues a Parent/Youth Handbook.		
Are rules and grievance procedures posted?	X					
Other: ACE's Assessment	X			The Adverse Childhood Experiences—ACE's assessment is a brief 10-question questionnaire developed by Kaiser Permanente in partnership with the CDC as part of a groundbreaking study on the impacts of childhood trauma. Teens complete the questionnaire by answering the questions with yes/no answers. A single point is given for each yes answer, making it easy for staff to score (0-10). The higher the score, the higher the trauma level. Individual ACE's scores can provide staff with valuable insight and information regarding the level of trauma youths have experienced and how to approach and interact with them.  Probation staff recently completed Science of Hope training that included an ACE's component.  Adverse Childhood Experiences Study <a href="https://www.ajpmonline.org/article/S0749-3797(98)00017-8/fulltext">www.ajpmonline.org/article/S0749-3797(98)00017-8/fulltext</a> A copy of the Adverse Childhood Experiences—ACE's Teen Assessment can be found in the attachments		
Recommendations	The Commission recommends adding the Adverse Childhood Experiences–ACE's Teen Assessment Form to the intake and assessment process.					
ACTIVITIES AND PROGRAMMING						
REVIEWED	YES	NO	N/A	COMMENTS		
Telephone Calls	X			Youth are permitted to make phone calls to approved individuals 4 days a week. Days 1-3 are 10-minute calls. Day 4 is a 20-minute phone call.		



Written Correspondence & Mail	X		There is no limit on the amount of mail a youth can send or receive Anyone who does not have a "non-association" classification can send and receive mail to and from youth. The facility also utilizes the Ameelio app. Parents can write letters and send pictures, games, and postcards through the app—free of charge.  *Please see attachment: Ameelio - English/Spanish Flyers.
Visiting: 2-hours per week	X		Youths are allowed two hours of visiting per week. Approved visitors may visit either in person or by Zoom. Zoom visits must be scheduled in advance with the Admission Department.  Visits are held behind glass during the Covid-19 quarantine process. Visitors who cannot provide COVID-19 vaccination clearance or a current negative test result can visit behind glass.  Additional Zoom and in-person visits are allowed by court order, approval of the youth's Deputy Probation Officer, or the Institutions Services Manager.
Recreation (at least 1-hr of unscheduled activities)	X		•
Daily Exercise: 1+ hours Large Muscle Activity/LMA	X		
Programming Schedule	X		Please see the weekly programming schedule located in the attachment section of this report.
School	X		School Day: 8:45 am - 2:40 pm Wednesdays: 9:00 am - 12:30 pm
Indoor Recreational Activities	X		Board games, puzzles, workouts/exercise, movies, television, reading, and ping pong. Video games were added during the pandemic.
Family Reunification and Counseling	X		BHRS offers family reunification and counseling services. Due to COVID-19, these services were intermittent during this inspection period.



Substance Abuse Education & Treatment		X	
Sexual Abuse & Harassment	X		Upon intake, youth have an orientation with staff that cover sexual abuse and harassment.
Parenting Classes: Youth		X	The facility currently does not offer parenting classes for youth. Staff report the program was discontinued prior to the pandemic. Staff members believe the parenting classes were highly beneficial to the youth, especially for those expecting a child.
Vocational Programs and Training		X	Vocational training continues to be under development at this facility. Past Inspection Reports indicate vocational training has been unavailable since 2015.
Post-Secondary Educational Programs		X	Notre Dame de Namur University in Belmont has not returned to the facility since the pandemic began in March 2020. They were providing virtual educational programming.  Please refer to the 2022 YSC Educational Inspection Report for additional information and recommendations.
Art Therapy Music Lessons Aroma Therapy			<ul> <li>These programs remain on hold</li> <li>The multisensory de-escalation/calming room/art therapy space where these programs were intended to take place remains unfinished.</li> <li>Art Therapy: The Director of Community Outreach for SAL, who held a master's degree in Art Therapy &amp; Psychotherapy and was prepared to run the program, left the SAL organization in 2021. The San Mateo County Sheriff's Activity League remains committed to providing the supplies, materials, and support staff needed to run a general arts program once the room is complete.</li> <li>It is unclear if plans to provide music lessons and aromatherapy will move forward once the room is completed.</li> </ul>
Religious Activities	X		Christian Services resumed in 2021.



				Catholic services remain suspended.
Comments	Drug and sobriety. Vocationa Reports —	alcohol l Trainir which cu	preveng con	abstance abuse programming has been on hold for almost 2.5 years. Intion, education, and treatment are key to long term and successful attinues to be under development. A search through previous Inspection ly date back to 2015, revealed that vocational training has not been for at least 6 years.
Recommendations	youth in o	ur long ictim Im tensive ubstance mger Ma estorative dvanced fe Skills	term anpact of Mentale Abuse Abuse Iuse Just de Educe s	

SECURE TRACK									
	YES	NO	N/A	COMMENTS					
Review Secure Track Plan	X	X		We were unable to obtain a copy of the plan from the facility. However, we were able to locate the San Mateo County Secure Track Plan on the internet.					
Secure Track Referral Process	X								



Secure Track Facility/Unit		X		San Mateo County does not have a separate Secure Track unit at this facility. Secure track youth are placed with non-secure track youth on the existing Pine 4 and Forrest 3 housing units.		
Number of Secure Track Referrals pending	X			There are currently 7 youths who are potentially eligible for the Secure Track program.		
San Mateo County Youth Currently incarcerated at California's Department of Juvenile Justice-DJJ.	X			One youth is currently serving out their sentence under the supervision of CDCR's Department of Juvenile Justice.		
Are there plans to return youth from the DJJ and place them into the Secure Track?		X				
Release ICE Notifications:		X		San Mateo County's Counsel is currency reviewing the probation department's policy on deportation and ICE corporation.		
Programming and Services currently in place.		X		Probation indicates Secure Track programming is "in progress"		
Vocational Services		X				
Post-Secondary Education		X				
Are individual treatment goals reviewed and measured for progress?	X			The Court holds routine hearings to review the individual progress of each youth.		
Rrecommendations	The commission recommends implementing the 9 Core essential programs outlined in on the previous page of this report.					
LOCKED CONFINEMENT						
REVIEWED	COMMENTS					
What time are cells locked	Fixed locked confinement times are as follows:					



and unlocked throughout each day?	<ul> <li>Youths are locked in their cells during sleeping hours 9:00 pm - 8:30 am</li> <li>between 5:00 - 6:00 pm each day—which is the protected break time of staff.</li> </ul>					
What factors or conditions increase or decrease locked confinement time?	COVID-19, holidays, special events, legal, professional, and personal visits, codes on the unit, and staffing levels.					
Total number of hours in locked confinement per day.	As of September 2022, the daily schedule has youth locked inside of their cells for 12.5 hours.  Youth who are in the intake/quarantine phase of their detention are in their cells for 23.5 hours of the day. They are allowed out of their cells for 30 minutes to shower.					
How can locked cell confinement times be reduced?	<ul> <li>Recommendations for reducing locked confinement time:</li> <li>Adjust the sleeping hours to start at 9:30 pm. This will be especially helpful during Daylight Savings Time when it is still light outside.</li> <li>Increase programming and activities on weekends.</li> <li>Increase staffing levels to accommodate these recommendations and provide coverage for any unforeseen situations that may arise.</li> </ul>					
Recommendations	Sensory deprivation during mandatory locked confinement time should be closely monitored and actively avoided.  The Commission recommends:  Increasing programming and activities on weekends to reduce the time youths are locked inside their cells on weekends.  Provide all youth with books, puzzles, and Chromebooks (schoolwork) inside their cells regardless of their behavioral status or level.					

MEALS AND NUTRITION								
REVIEWED	YES	NO	N/A	COMMENTS				
Is the meal menu posted in the dayroom?	X							
What time are meals and snacks served?	X			<ul><li>Breakfast: 8:00 am</li><li>Lunch: 12:30 pm</li></ul>				



			<ul><li>Dinner: 4:00 pm Mon-Sat &amp; 3:50 pm on Sunday</li><li>Snacks: 10:25 am &amp; 8:30 pm</li></ul>
Are meal servings ample?	X	X	Meals are calorically sufficient according to the federally established school lunch program guidelines. However, we note that several youths we spoke with reported being frequently hungry and felt they were not receiving enough edible food.
Are the meal servings nutritious?	X		Meals meet the federal school lunch program guidelines. The commission recommends providing fresh fruits, vegetables, and salads instead of canned, frozen, or prepackaged alternatives, whenever possible.
Are the meals appetizing?	X		Youths overwhelmingly agree that the food is terrible. Youths who've been detained in other counties state that the food at our Juvenile Hall is definitely the worst. Unlike the last inspection period, we were not provided a meal during our inspection. COVID-19 restrictions prevented us from eating with the children.
Are meals heated and cooled properly?		X	Heating instructions provided by the Sheriff's Department need to be corrected. Youths reported receiving cold, undercooked entrees, raw meat, and overcooked or burnt food on multiple occasions.
.Beverages	X		Regular, chocolate, and lactose-free cow's milk are provided with meals. Beverages should not be limited to cow's milk. Several of the Hispanic youth reported being lactose intolerant. Moreover, the introduction and popularity of almond, oat, coconut, and rice milk, have drastically reduced cow milk consumption. Additional beverage options such as water, horchata, juice, and tea should be provided
Are staff present and supervising during meals?	X	X	Staff is present on the unit and serves the meals. However, youth were required to eat in their cells until September 2, 2022, which did not allow for staff to observe them while they ate. There were no choking-related incidents reported during this time.
Are Dietary Food Services contracted out? If yes, please list vendor(s).	X		Food services are currently contracted with the San Mateo County Sheriff's Department's Maple Street Correctional Facility.
What is the length of time allotted to eat?	X		20 minutes



Are snacks provided?	X			An am, and pm snack are provided. Youths describe snacks as "small" and "not enough". Snacks meet nutritional guidelines as set by the federal school lunch program.			
Foodborne Illness or Incidents since the last Inspection?		X		There have been no reported cases of foodborne illness during this inspection period.			
Is food available outside of designated meal and snack times?	X			Fruit: Apples, bananas, and oranges are available on the unit. Fruit is provided through the food services contract with the San Mateo County Jail.			
Meal Service: How are meals served to youth?	Pre-made single-serving meals are provided in reusable plastic containers. Meals typically consist of two containers, one for hot foods and one for cold foods.						
What is the protocol for missed meals due to court and/or unforeseen events?	Meals are saved and reheated for youth. Staff can call and request additional meals when needed for new admissions.						
Explain Food Service preparation and process at the facility.	Staff is responsible for the refrigeration, heating, and distribution of the meals and snacks. Meals are heated in the living units. The Sheriff's Department's Dietary Services staff is responsible for delivering meals, collecting used containers, and cleaning food containers						
	The commission seeks to understand the data, factors, and reasoning behind the decision to contract food services out to the Sheriff's Department. We have not been provided a copy of the contract or any information related to its terms, conditions, or costs.						
Comments	While food complaints are not at the crisis levels they were during the last inspection period, food complaints continue to be an issue at the facility. In 2021, the facility began a contract with the Sheriff's Department to provide food service to the Juvenile Hall and Camp Kemp facilities. Meals are now prepared at the county jail and transported to the facility the night before. Youth reported several issues with the food, i.e., "the rice is hard, like little rocks" and "the noodles are crunchy on top like they been sittin' out."						
	They also reported issues with the quantity, quality, temperature, and flavor of the food. Youths explained that their dinner time is "too early"— 4:00 pm Monday-Saturday and 3:50 pm on Sunday. They said eating dinner so early causes them to go to bed hungry.						
	Besides physical growth, it is critically important to note the significant role food plays in a youth's ability to learn, grow, and participate in therapeutic treatment.						



	The commission believes providing youth with adequate amounts of high quality, healthy, appetizing, and culturally competent food is essential to their long-term success. I							
	t should also be noted that there were no documented food related issues in the period preceding the decision to contract food services out. We urge Probation to end its contract with the Sheriff's Department and go back to preparing meals in the state-of-the-art commercial kitchen that currently sits unused at the facility.							
	The commission's previous recommendations on the food services program at the Juvenile Hall and Camp Kemp facilities remain unchanged and are as follows:							
Reccomendations	<ul> <li>The commission requests the food services contract with the San Mateo County Sheriff's Department be terminated as soon as possible. Renewing this contract is not in the best interest of youth and is adamantly opposed by commission.</li> <li>Probation resume their in house food service program that prepared meals at the facility.</li> <li>Non-Dairy beverage options be provided with meals.</li> </ul>							
TRAUMA INFORMED APPROACHES								
REVIEWED:	YES	NO	N/A	COMMENTS				
REVIEWED:  How are youth assessed for trauma?	YES X	NO	N/A	COMMENTS				
How are youth assessed for				The average monthly female population at this facility is 1.				
How are youth assessed for trauma?  Gender-responsive	X							



	how to treat, interact, speak, teach, guide, and mentor the youth they are tasked with rehabilitating,							
	While the Probation staff recently participated in a "Science of Hope" training that briefly touched on Adverse Childhood Experiences–ACE's, it is absolutely essential for staff who interact, manage, or supervise youth at this facility to be proficient in this area.							
		The Kaiser/CDC Adverse Childhood Experiences Study can be found at <a href="https://www.ajpmonline.org/article/S0749-3797(98)00017-8/fulltext">www.ajpmonline.org/article/S0749-3797(98)00017-8/fulltext</a>						
CULTURALLY AND LINGUISTICALLY APPROPRIATE								
REVIEWED:	YES	NO	N/A	COMMENTS				
Meals/Food	X			While youth report minor improvements, meals continue to lack cultural competence. The inability to access culturally appropriate nutrition and dietary services is a form of social inequity that can contribute to increased health disparities.				
Religion/Spirituality	X			Christian services are provided at this facility. Catholic services have been suspended since the pandemic began.  The majority of the youth are Mexican and self-identified as Catholic.				
Books and Reading Materials	X			Providing a variety of accessible formats of books and reading materials is highly recommended. Graphic illustrative novels and multilingual audiobooks can assist youths with difficulty reading due to a disability, grade level, and language fluency. Youths expressed interest in reading books on people of color, cultural and civil rights leaders, and historical events. Contemporary street literature is also of interest. There were no finance or law books. The Commission continues to encourage the facility to utilize the free resources available through the San Mateo County Libraries System.				
Observances	X							
Recommendations	The Commission rigorously supports exploring the following:  • A literary program that offers a variety of accessible formats of culturally and historically relevant books and reading materials (including magazines, and							



	_						
	newspapers). Utilizing resources available through the San Mateo County Libraries System is highly encouraged.  • Partnership opportunities with the Art Commission to help procure culturally and historically relevant forms of art to display throughout the juvenile hall.  • Reevaluate and adjust the food menu using a culturally competent lens.						
				LGBTQ			
REVIEWED	YES	NO	N/A	COMMENTS			
Classification and Cell/Unit Assignments.	X						
Clothing and Hygiene	X						
Staff Education/Training & Best Practices	X			Staff receives training on pat-downs and searches on cross-gender, transgender, and intersex youth. Cross-gender pat-down searches and strip searches are prohibited except in exigent circumstances. Searches must be justified and documented in writing.			
Institutional Forms: Gender Neutral Language	X						
Policy Notices	X						
			Т	ECHNOLOGY			
REVIEWED:	YES	NO	N/A	COMMENTS			
School and Classroom	X			Technology is available for use in the classroom. Youths also organize and host an online College and Career Fair on Zoom.			
Housing Unit	X			Each youth receives a Chromebook at intake to complete their school work during quarantine. Computers are set up			



				in the programming rooms on each unit for Zoom calls.		
Internet Services	X					
Cable Services		X		Cable service was disconnected as a cost saving measure.		
Website	X			The Youth Services Center website needs regular updating to ensure the public receives accurate and timely information.  www.smcgov.org/probation/youth-services-center-juvenile-hall		
Comments	The Youth Services Center is located in Silicon Valley, just miles away from several of the world's largest technology companies. The commission remains committed to helping the Probation Department create a robust technology program for youth at our Juvenile Hall and Camp Kemp facilities.  The Santa Clara County Juvenile Probation Department has partnered with Google to teach coding to youth in their Secure Track program. The commission urges the Probation Department to seek similar opportunities for youth in San Mateo County.  Providing youths the opportunity to utilize and gain proficiency in the latest technology is a key component in their successful reentry into the community and long-term success.					
Technology can expand educational, vocational, and therapeutic programming opportuniti for youth. Virtual field trips can be taken to museums, college campuses, and landmar around the globe. Technology can also be utilized to help youth achieve their rehabilitati goals.						
Recommendations	Explore opportunities to partner with local tech companies and charitable foundations such as the Chan-Zuckerberg Foundation to fund technology programs at the Youth Services Center and Camp Kemp facilities.					
PHYSICAL INSPECTION						
EXTERIOR OF LOCKED FACILITY						
REVIEWED	YES	NO	N/A	COMMENTS		
Facility Perimeter	X					
Lawns & Gardens	X			The facility has two small gardens.		



Concrete, sidewalks, and asphalt walkways	X				
Outdoor Exercise and Recreation Areas	X	X		The outside recreation area is one of the highlights of this facility. The space includes a track, soccer field, and basketball court.  Along the perimeter of this space are two small gardens, a chicken coop, and a BBQ.  The commission recommends adding two outdoor picnic tables with funding available through the "Re-Imagining Juvenile Hall" project. The picnic tables will provide a multitude of new ways to utilize the space i.e., meals, projects, and provide much needed outdoor seating.  The following outdoor recreation equipment shows extensive wear and needs repair or replacement:  Soccer Goal: The frame has significant rust and needs to be sanded and painted. The netting is missing and needs to be replaced. If these repairs cannot be made, the item should be replaced with one of comparable quality and size.  Basketball Hoop: The netting needs to be replaced.  These are routine maintenance items that should be funded through the facility's annual budget.	
Exterior Paint and Windows	X				
Doors, Gates, and Fencing	X			No issues were noted.	
Gutters, Roof, Drains	X			From the ground level, everything appeared to be well maintained and in working order.	
Security and Lighting	X			No issues noted in the daylight.	
Other: Chicken Coop	This facility has a chicken coop with several chickens.				
Recommendations	<ul> <li>Adding 2 picnic tables to the outdoor recreation space. Funding for the picnic tables should be made available through the "Re-Imagining Juvenile Hall" project. The picnic tables will provide a multitude of new ways to utilize the space, i.e., meals, projects, and provide much needed outdoor seating.</li> </ul>				



Calendar Year: 2021-2022

The following recreation equipment needs to be repaired and replaced
<ul> <li>Basketball Hoop: The netting needs to be replaced.</li> <li>Soccer Goal: The frame has significant rust and the netting is missing/damaged.</li> </ul>

#### ADMINISTRATION BUILDING YES NO N/A AREA REVIEWED **COMMENTS** X Stairway/Elevators The main lobby of the Juvenile Hall is not staffed. When entering the building, visitors may mistakenly believe the building is closed. There is a telephone on the main desk that visitors must use to call Admissions to for assistance. X Lobby Additional signage is needed with instructions in both English and Spanish on how visitors can receive assistance from a staff member. There is a bank of 24 lockers in the lobby. Lockers are clean and easy to operate. Visitors must secure personal items in a locker prior to entering the facility. Currently, 2 lockers are out of order. X The chairs are clean and in good condition. **Furnishings** X Admissions: Bathroom П The water temperature needs to be adjusted to allow for hot water. Admissions: Shower X The shower is also in need of professional deep cleaning/power washing. Admissions: Visiting X The Administration building has a very long main hallway. The X Hallways hallway shows signs of wear and scuffing and needs repainting. The



				hallway in front of the Administration offices is decorated with youth artwork and seasonal decorations.				
Offices	X							
Ventilation	X			A ne	w ventilation system was installed at the facility last year.			
Temperature	X							
Cleanliness	X							
Recommendations	<ul> <li>The main lobby of the Juvenile Hall is not staffed. Additional signage is needed with instructions in both English and Spanish on how visitors can receive assistance from a staff member.</li> <li>The shower temperature in Admissions needs to be adjusted to provide hot water.</li> <li>The Administration building's main hallway needs repainting.</li> </ul>							
		INT	EDIAD	OFI	OCKED FACILITY			
		11\11	ERIOR	Of LO	OCKED FACILITY			
		НО	USING	UNIT	/ LIVING AREAS			
	YES	N	0	N/A	COMMENTS			
Cleanliness	X				Overall the facility appeared to be clean and in good working order.			
Flooring/Carpet	X	>	ζ		The change in meal service has contributed to significant carpet staining from food spills. The carpet at the entrance of the Forrest 3 housing unit is damaged beyond repair and needs to be replaced.  The remaining carpets on the Forrest 3 and Pine 4 housing units need to be professionally cleaned as soon as possible.			



Walls/Doors	X	X	The paint on the pillars of the Pine 4 housing unit is peeling off. The walls in the common area of the Forrest 3 need repainting.
Furnishings	X		Institutional furnishings are made of metal and hard plastics.  The facility's physical environment is critical in creating an atmosphere that is conducive to learning and personal growth. Facilities that evoke a stark correctional feel (e.g., sterile hallways and common areas, concrete beds, hard furniture) send a message to youth about how they are valued and the type of behavior expected from them.  The commission recommends the common room furnishings be replaced with institutional furniture that is more "home like" and therapeutically appropriate. State Realignment funds and "Re-Imaging Juvenile Hall" funds should be utilized.
Restrooms	X		
Showers	X	X	The water temperature on one of the showers on Forrest 3 needs to be increased. The water is lukewarm.  The showers on both housing units need to be professionally cleaned and power washed.
Staffing Desks	X		
Programming Rooms	X		The programming rooms are dependent on indoor lighting, dreary, and sparsely equipped. The Commission recommends making over the programming room on each housing as part of the "Reimaging Juvenile Hall Program." The makeover should include new carpet, paint, furnishings, equipment, shelving, and additional lighting.
Multisensory De-Escalation Calming Room Art Therapy Room	X	X	A project to convert a programming room on a vacant unit into a Multisensory De-Escalation, Calming, and Art Therapy room has been underway for 18 months. The project is expected to be completed in the Spring of 2023. On the day of the inspection, a staff member was painting the room.  www.smcgov.org/probation/probation-overview



Indoor Recreation Equipment	X			Board and card games, puzzles, books, magazines, ping pong table, and television set.				
Fixtures	X			No issues noted.				
Security Cameras	X							
Telephone	X			Each housing unit has a wireless hand held telephone that the youth use to make calls. Youth who are in the intake/quarantine process must make calls from inside of their cells. These youth and families report poor reception, dropped calls, and difficulty in hearing due to loud echoing. The cell walls are made of cement. The commission recommends replacing the current telephones with one capable of maintaining a stronger signal.				
Zoom Equipment	X							
Staff Desk	X							
Notifications and Signage		X		An outdated policy notice was posted on the Forrest 3/Intake Unit advising youth not to put items on their cell windows and walls. This policy changed during this inspection period. The unit supervisor stated she would remove the notice and ensure staff was aware of the new policy that seeks to reduce the amount of sensory deprivation youth experience inside of their cells.				
Personal Item Storage: Youth	X			Approved items that are prohibited from being inside of the cells are kept at the unit's staff desk.				
General Food and Beverage Storage	X							
Supplies: Masks, Cups, Fruit on the unit, hand sanitizer, etc.	X			While the mask mandate has been lifted for the majority of the facility, the Commission recommends all youth be provided a new mask upon request.				
Comments	Only 2 of	Only 2 of the 6 available housing units are in use at this time.						



Calendar Year: 2021-2022

Flooring/Carpet: The change in meal service has contributed to significant carpet staining from food spills. The carpet at the entrance of the Forrest 3 housing unit is damaged beyond repair and needs to be replaced. The remaining carpets on the Forrest 3 and Pine 4 housing units need to be professionally cleaned as soon as possible.

Walls: The paint on the pillars of the Pine 4 housing unit is peeling off. The walls in the common area of the Forrest 3 need repainting.

Institutional furnishings: The current furnishings are made of metal and hard plastics. Facilities that evoke a stark correctional feel (e.g., sterile hallways and common areas, concrete beds, hard furniture) send a message to youth about how they are valued and the type of behavior expected from them. The Commission recommends the common room furnishings be replaced with institutional furniture that is more "home-like" and therapeutically appropriate. State Realignment funds and "Re-Imaging Juvenile Hall" funds should be utilized.

#### Recommendations

Programming Rooms: The programming rooms are dependent on indoor lighting, dreary, and sparsely equipped. The Commission recommends making over the programming room on each housing as part of the "Reimaging Juvenile Hall Program." The makeover should include new carpet, paint, furnishings, equipment, shelving, and additional lighting.

Multisensory De-escalation Room, Calming Room, Art Therapy Room:

This single multi-purpose room has been given three different names—which has caused considerable confusion. The Commission recommends the room be renamed or identified using a single name to help alleviate continued confusion and duplication of services.

Once the Deescalation-Calming-Art Therapy Room opens for use, it will be critical to capture and analyze data. In addition to the demographics listed above, data related to the frequency of use, length of time spent in the room, impact on behavior, staffing, and diversion, i.e., decreased use of restraints, will be important data to track and analyze.

Telephone Calls: Telephone calls are a lifeline for incarcerated youth. The commission recommends replacing the current telephones with one capable of maintaining a stronger signal and consistent call quality.

#### INDIVIDUAL CELLS



OBSERVATIONS	YES	NO	N/A	COMMENTS
Cell Description	X			Individual cells are made of cement blocks. The walls are painted white, the floor is gray cement, and there is one small window. There are single and double cells. The beds are attached to the wall and have a very thin (4-6") institutional foam mattress and institutional blankets. Pillows were introduced during this inspection period. There is a steel toilet sink combination unit, and a student-sized desk is attached to the wall. A stool is attached to the floor in front of the desk. The spacing of the stool and desk appeared to be off in some of the cells. There is no storage. Personal items are stored on the bed, desk, and floor. The cell door has a barcode to scan during security checks, a meal slot, and a window that allows staff to see inside. Each cell is equipped with an emergency call light. There is an ADA compliant cell in each housing unit.
Walls	X			The interior cell walls are very stark. Sensory deprivation is especially dire for newly arrived youth in the initial intake/quarantine phase of their detention. A recent policy change now allows youths who have completed the intake/quarantine phase to place personal items, i.e., photographs, and drawings, on the walls.
Call Lights	X			
Beds				The beds are standard prison beds.
Mattresses	X			The institutional foam mattresses are extremely thin, 4"-6". The facility purchased new mattresses in 2020. However, when tested, the new mattresses were thinner and even more uncomfortable than the previous mattresses. The Commission continues to advocate for a more therapeutically appropriate mattress for our youth. A recent policy change allows youths to "double up" their existing mattresses. It should be noted that mattress-related back pain was the top medical complaint reported in the 2020 YSC Inspection Report.



Pillows	X		□,	As a result of the 2021 YSC Inspection Report, youths at this facility now have a pillow.		
Bedding	X			Standard institutional sheets and blankets are provided.		
Sink/Toilet	X			The metal sink/toilet combination units appeared clean and operable.		
Temperature: Room	X					
Temperature: Water	X					
Lighting	X					
Personal Storage Areas		X		There is no storage i.e. built in shelves, bins, trunk, chest of drawers, or closet. Clothing and personal items are stored on the bed, floor, and desk. floor. The commission recommends each youth be provided an individual storage unit using funds from the "Re-Imaging Juvenile Hall" project. Providing storage units will be especially critical for our long-term and Secure Track youth.		
Personal Items	X					
Other: Electrical Outlets	X	X	Individual cells do not have electrical outlets. Secure Tra youths can now be detained at this facility until they are Electrical outlets would allow for the use of electric razo charging Chromebooks/technology, and assist in creating more "home like" environment.  The Commission recommends exploring the installation electrical outlets on the Pine-4 unit housing unit as part ongoing "Re-Imaging Juvenile Hall" project.			
Recommendations	The Commission recommends  • Storage Units: Install individual storage units in each cell using funds from the "Re-Imaging Juvenile Hall" project. Providing individual personal storage units will be especially critical for our long-term and Secure Track youth.					



	<ul> <li>Mattresses: Replace the mattresses with a more therapeutically appropriate mattress. The current institutional foam mattresses are extremely thin, ranging between 4"- 6" inches.</li> <li>Electrical Outlets: Explore options for installing electrical outlets on the Pine-4 unit housing unit as part of the "Re-Imaging Juvenile Hall" project. Electrical outlets would allow Secure Track youth to use electric razors, charge Chromebooks/technology, and help create the "home like" environment the project is seeking to achieve at this facility.</li> </ul>										
INTERIOR FACILITIES											
OBSERVATIONS	YES NO N/A COMMENTS										
Gym/Exercise Room	X										
Classrooms	X			Please see JJDPC 2022 Educational Inspection for additional information and recommendations.							
Restrooms	X										
Temperature: Room	X										
Lighting	X										
Visitation	X										
Holding Areas	X	X		We did not view the court's holding area(s).							
Medical Infirmary/Quarantine	X			The medical unit is very clean.							
Dental Office	X										
Behavioral Health Therapy Room	X	X		Efforts are underway to convert a office into a shared space where youths in the Pine 4 housing unit can receive mental health services while the Probation Department identifies and creates a therapeutically designed space for youth to receive trauma informed mental health services							



Calendar Year: 2021-2022

Secure Storage Areas	X		
Signs/Notices	X		An outdated policy notice was posted on the Forrest 3/Intake Unit advising youth not to put items on their cell walls. The Supervisor of the unit stated they would remove the notice and ensure all staff are aware of the new policy allowing youth to decorate their cell walls.
Security Cameras	X		

#### Signatures of Commissioner(s) preparing this report

Johanna Rasmussen Date: November 21, 2022

Salhul Mu

Paul Bocanegra Date: November 21, 2022

Sathvik Nori Date: November 21, 2022



Calendar Year: 2021-2022

#### List of Inspection Attachments:

- Monthly Demographic Charts: age, race, and city of residence.
- Facility Rules for Youth Service Center & Camp Kemp.
- Youth Parent Handbook
- Ameelio English & Spanish Flyers
- Weekly Programming Schedule Forrest 3 & Pine 4
- Visiting Information & Instructions
- Pamphlet: My Child Was Arrested
- Food Services Menus
- List of Prohibited Books & Magazines
- CDC Vital Signs: Adverse Childhood Experiences
- ACE's Teen Assessment Form(s)



#### Juvenile Halls, Camps, Court & Community Schools

### Hillcrest School - Camp Kemp

FACILITY NAME:		COUNTY:					
Hillcrest and Camp Kemp		San Mateo					
FACILITY ADDRESS (STREET, CITY, ZIP COD	E, TELEPHONE):						
400 Paul Scannell Drive, San Mateo, 94022							
(650) 312-8970							
CHECK THE FACILITY TYPE AS DEFINED	JUVENILE HALL	CAMP KEMP					
IN TITLE 15, SECTION 1302	X	X					

DATE OF EVALUATION: 9/12/2022

DATE OF LAST EVALUATION: 9/30/2021

#### EDUCATION PROGRAM EVALUATORS (NAME, TITLE EMAIL):

Lead Evaluator: Sathvik Nori

Commissioner, San Mateo County Juvenile Justice & Delinquency Prevention Commission

Contact Information: sathvik.nori@gmail.com

Inspection Coordinator: Johanna Rasmussen

Commissioner, San Mateo County Juvenile Justice & Delinquency Prevention Commission

Contact Information: johannasmcjustice@gmail.com

#### EDUCATION STAFF INTERVIEWED (NAME, TITLE, E-MAIL, TELEPHONE):

Shelly Johnson

Principal, SMCOE Court & Community Schools e-mail: <a href="mailto:sjohnson@smcoe.org">sjohnson@smcoe.org</a> Phone: (650) 312-5323

Lauren Sneed

School Counselor/Foster Youth Services Coordinating Program

Hillcrest, Kemp, Canyon Oaks and Community School

e-mail: <u>Isneed@smcoe.org</u> Phone: 650.312-5323



## Juvenile Halls, Camps, Court & Community Schools Hillcrest School - Camp Kemp

#### **BACKGROUND**

Hillcrest is a San Mateo County Office of Education Court and Community School located inside the Youth Services Center. Hillcrest educates youth who are detained in San Mateo County's Juvenile Hall.

The school at Camp Kemp is also a San Mateo County Office of Education Court and Community School. It educates females who are incarcerated in the Camp Kemp program. Also located at this facility is the Girls Empowerment Program–GEP, an educational program for females who have been released from detention

Both Hillcrest and Camp Kemp are year round schools.

Principal Shelly Johnson oversees all of the San Mateo County Office of Education Court and Community Schools.

The Probation Department supports and provides supplementary education for incarcerated youth.

The educational curriculum adheres to California's Common Core State Standards at grade level.

Per Title 15, education is the responsibility of the school through the San Mateo County Office of Education and the San Mateo County Probation Department.

#### **EXECUTIVE SUMMARY**

Overall, the commission is pleased with the progress and efforts being made to educate San Mateo County's court-involved students at Youth Services Center, Camp Kemp, and Gateway schools. Teachers show dedication to their children's socio-emotional, academic, and physical well-being, which is reflected in students' attitudes toward school

In our interviews with teachers, students, and administrators, we saw the challenges of educating children who often have been failed by traditional public schools or are vastly behind grade level. These challenges have only been compounded by the learning loss stemming from the COVID-19 Pandemic.



### Juvenile Halls, Camps, Court & Community Schools

#### Hillcrest School - Camp Kemp

The majority of youth at the Hillcrest school have Individual Educational Plans—IEP, to meet their special education needs. A significant number of students in the Camp Kemp and Girls Empowerment Programs also have Independent Educational Plans.

Many Hillcrest and Camp Kemp students are also current or former students of Gateway Court and Community School, located near the Youth Services Center on Tower Road in San Mateo. Gateway educates students who have been removed from their home schools and are at serious risk of dropping out of high school. The Gateway Court and Community School provide a crucial safety net for San Mateo County's most vulnerable students.

#### **COMMENDATIONS**

The commission would like to recognize Mr. John Bordagaray, a teacher at Hillcrest School. Mr. Bordagaray has been teaching children at Hillcrest for over 20 years. His dedication and commitment to educating vulnerable youth are exceptional. Mr. Bordagaray has made a significant difference in the lives of countless children and families in San Mateo County.

The commission would also like to recognize the efforts of Shelly Johnson, principal and Laureen Sneed, School Counselor for their efforts to expand educational programming and opportunities for youth.

#### RECOMMENDATIONS

#### San Mateo County Office of Education

- Ensure youth receive timely IEP assessments, evaluations and updates.
- Create Vocational & Career Technical Education—CTE programs for students.
- Implement accredited AA/AS and BA/BS college degree programs.
- Provide comprehensive post-secondary counseling to graduating students.
- Provide additional support to students transitioning back to their home-schools.
- Provide student testing and Post Release Re-Enrollment data to the commission quarterly.
- Continue to have a focus on encouraging students to pursue college.



#### Juvenile Halls, Camps, Court & Community Schools

### Hillcrest School - Camp Kemp

#### Probation:

- Implement Vocational & Career Technical Education—CTE programs for students.
- Work with SMCOE to implement accredited college degree programs (AA/AS & BA/BS)
- Require youth to be educated beyond high school or the passage of the GED or HiSET exam.
- Provide additional support to students transitioning back to their home schools.
- Provide additional post-secondary counseling services for graduating students.
- Continue to streamline COVID Protocols so youth are able to engage in school as soon as possible Increased Field Trip opportunities for Camp Kemp
- Offer virtual field trip opportunities for Hillcrest students.
- Allow students to use Chromebooks in their cells and in the housing unit.
- Continue to focus on encouraging students to pursue college.
- Track SMCOE post release school re-enrollment data to help the probation officers and staff:
  - Identify potential shortfalls in the current systems.
  - Identify the barriers and obstacles to educational success.
  - Improve student outcomes
  - Increase public safety

The commission requests an action plan addressing each of the above recommendations within 45 days of receipt of this report.

CLASSROOMS & LEARNING SPACES							
REVIEWED	YES	NO	N/A	COMMENTS			
Do students have adequate resources, supplies, books, equipment, and materials?	X			The classrooms are modern, clean, and well-equipped. The classrooms are colorfully and thoughtfully decorated.			



### Juvenile Halls, Camps, Court & Community Schools

Are students given access to computers and the internet? Please specify details.	X			Students have access to computers in classrooms	
Is there an internet usage & security policy?	X			The schools use software to monitor internet usage. We were unable to locate an internet usage policy.	
Describe the Credit Recovery Program:	X			Several programs are offered to allow youth to catch up in credit.	
Describe the relationship between school and facility staff:	School and facility staff both reported a collaborative relationship that allows for beneficial communications.				

SPECIAL EDUCATION							
REVIEWED	YES	NO	N/A	COMMENTS			
Do any of the students have an Individualized Education Program (IEP)?	X			The majority of youth at the Hillcrest school have Individual Educational Plans–IEP, to meet their special education needs. A significant number of students in the Camp Kemp and Girls Empowerment Programs also have Independent Educational Plans.			
Do credentialed special education teachers participate in lesson planning and curriculum development?	X						



## Juvenile Halls, Camps, Court & Community Schools

## Hillcrest School - Camp Kemp

Are routine parent-teacher conferences held?	X			Meetings can be called by parents or school staff.					
Describe the IEP process and timeline for special education services from admission to discharge.	Staff receive reports from home public schools for students in the hall.								
How are students' parents notified of these meetings?	Parents are notified by e-mail and telephone.								
Recommendations	to be	critically important to provide youth and families the tools needed e academically successful upon release.  The pensure continuity in education the commission recommends:  MCOE  Hold IEP meetings during the summertime. Both Hillcrest & Camp Kemp are year round schools.  Ensure youth receive timely special education assessments and evaluations, and updates to their individual Educational Plans—IEP's.  Help ensure youth can receive the services and accommodations outlined in their Individual Educational Plans—IEPs upon their release.							

#### **MEASURES OF ACADEMIC PROGRESS & ACHIEVEMENT**



#### Juvenile Halls, Camps, Court & Community Schools

### Hillcrest School - Camp Kemp

REVIEWED	YES	NO	N/A	COMMENTS
Annual assessments, testing, and outcome measures	X			
Report Cards	X			
Tracking student outcomes after release	X			Shelly Johnson explained that students are tracked to ensure they have enrolled in school once they are released. Ms. Johnson is in the process of gathering this data to provide to the commission to include in future inspections.

SMCOE: Student Testing Data

• Provide student testing data to the commission quarterly.

SMCOE: Guidance Counseling

 Provide additional comprehensive post-secondary counseling to graduating students

SMCOE: Post Release School Re-Enrollment

• Upon release, students are tracked to help ensure they re-enroll in school. The commission requests this data be provided to our Chair on a quarterly basis. Education is key to reducing recidivism and the long term success of our youth.

#### **Probation Department**

- Track SMCOE post release school re-enrollment data to help the probation officers and staff:
  - Identify potential shortfalls in the current systems.
    - Identify the barriers and obstacles to educational success.

Recommendations



## **Juvenile Halls, Camps, Court & Community Schools**

<ul> <li>Improve student/youth outcomes</li> </ul>
<ul> <li>Decrease recidivism and increase public safety.</li> </ul>

POST HIGH SCHOOL – GED							
REVIEWED	YES	NO	N/A	COMMENTS			
Are educational opportunities available for youth who have completed high school or have their GED?	X			Opportunities are extremely limited. Currently, students have access to only two community college courses.  Long term and Secure Track youth want the opportunity to earn a 4-year degree. These youth have the potential to be at the facility until their 25th birthday and must be given the opportunity to acquire the education and skills needed to succeed when they reenter the community.			
Are students given info/counseling on community college & 4-year college options? Please describe	X			A full-time counselor is available to help youth as needed			
Are students provided access to ACT/SAT preparation & Testing?	X			ACT/SAT Test Preparation books are available.			
Are parents, guardians, and family members invited to attend graduation ceremonies? Is anyone else invited to attend?	X						



### Juvenile Halls, Camps, Court & Community Schools

Are students given information/counseling about financial aid options for college?	X			
Are students able to take courses for college credit online?	X			
Is vocational training/education provided?		X		Youth report a strong desire for vocational training and certification programs
Recommendations		Implen program Create/Educat Invest assist y strongl Explorunions, IBEW 467 and youths	Department accrums.  /Implement ion—CTE /routh in properties apprents / specific Local 61 d 38 (Plus)	ent Vocational and Career Technical E programs  als (study guides, books and software) that will preparing for apprenticeship entrance exams are mended.  ticeship opportunities with local building trade ally LiUNA Local 261 (Laborers Union) and 7 (Intl 'Brotherhood of Electrical Workers), Local ambers & Pipefitters). Building trades can provide ortunity to earn quality wages and benefits needed



## Juvenile Halls, Camps, Court & Community Schools Hillcrest School - Camp Kemp

STUDENT INTERVIEWS							
Summary	We interviewed numerous students throughout our time at YSC. Most student reported liking school and feeling respected by their teachers.  Youth overwhelmingly commented that Hillcrest school felt easier and less rigorous than their home schools, but overall many reported making progress areas such as credit recovery and learning.  When asked what they would like to change about school, students reported wanting more career technical education and vocational training along with a more varied elective offering.						
Recommendation	<ul> <li>Provide additional support to students transitioning back to their home-schools</li> <li>Continue to focus on encouraging students to pursue college.</li> <li>Probation Department</li> <li>Allow students to use Chromebooks in their cells and in the housing unit</li> <li>Continue to streamline COVID Protocols so youth are able to engage in school as soon as possible</li> <li>Continue to focus on encouraging students to pursue college.</li> </ul>						



# Juvenile Halls, Camps, Court & Community Schools Hillcrest School - Camp Kemp

#### STAFF INTERVIEWS **TEACHERS & INSTRUCTIONAL AIDES YES** NO N/A **COMMENTS** Do you have the staffing, training, equipment, technology, training, and X resources needed to educate your students adequately? • Expanded field trip opportunities for Camp Kemp students. Are there any programs or Explore virtual field trip options for activities you would like to X Hillcrest Students. bring to your students? College and Vocational Programs Money Management and Life Skills Staff interviewed all expressed satisfaction with their job and teaching Comments conditions. They showed dedication to the students and felt that they had the tools necessary to succeed. The Commission recommends: Expanding field trip opportunities for Camp Kemp students. Recommendations Exploring virtual field trip options for Hillcrest Students. Implement a Money Management class. Implement a Life Skills class.



## Juvenile Halls, Camps, Court & Community Schools Hillcrest School - Camp Kemp

SCHOOL ADMINISTRATION								
	YES	NO	N	N/A	COMMENTS			
Electronic Records Systems	X							
IEP Tracking	X							
Budget		X			We were unable to locate or review the Court and Community School's budget.			
1370. Education Program		YE	YES		N/A	COMMENTS		
(a) School Programs  The County Board of shall provide for the ad and operation of juv schools in conjunction Chief Probation Officer pursuant to applicable St	ministration enile cour n with th or designe	t X	X					
The school and administrators shall dimplement written population procedures to ensure contant coordination between and probation staff.	evelop and olicies and nmunication	d d n X						



### Juvenile Halls, Camps, Court & Community Schools

Culturally responsive and trauma-informed approaches should be applied when providing instruction.	X		
Education staff should collaborate with the facility administrator to use technology to facilitate learning and ensure safe technology practices.	X		
The facility administrator shall request an annual review of each required element of the program by the Superintendent of Schools, and a report or review checklist on compliance, deficiencies and corrective action needed to achieve compliance with this section.	X		
Such a review, when conducted, cannot be delegated to the principal or any other staff of any juvenile court school site.	X		
The Superintendent of Schools shall conduct this review in conjunction with a qualified outside agency or individual. Upon receipt of the review, the facility administrator or designee shall review each item with the Superintendent of Schools and shall take whatever corrective action is necessary to address each deficiency and to fully protect the educational interests of all youth in the facility.	X		



### Juvenile Halls, Camps, Court & Community Schools

(b) Required elements The facility school program shall comply with the State Education Code and County Board of Education policies.	X		
As stated in the 2009 California Standards for the Teaching Profession, teachers shall establish and maintain learning environments that are physically, emotionally, and intellectually safe.	X		
Youth shall be provided a rigorous, quality educational program that responds to the different learning styles and abilities of students and prepares them for high school graduation, career entry, and post-secondary education.	X		
(1) The course of study shall comply with the State Education Code and include, but not be limited to, courses required for high school graduation.	X		
(2) Information and preparation for the High School Equivalency Test as approved by the California Department of Education shall be made available to eligible youth.	Х		



### Juvenile Halls, Camps, Court & Community Schools

(3) Youth shall be informed of post-secondary education and vocational opportunities.	X		
(4) Administration of the High School Equivalency Tests as approved by the California Department of Education, shall be made available when possible.	X		
(5) Supplemental instruction shall be afforded to youth who do not demonstrate sufficient progress toward grade-level standards.	X		
(6) The minimum school day shall be consistent with State Education Code Requirements for juvenile court schools. The facility administrator, in conjunction with education staff, must ensure that operational procedures do not interfere with the time afforded for the minimum instructional day. Absences, time out of class or educational instruction, both excused and unexcused, shall be documented.	X		



### Juvenile Halls, Camps, Court & Community Schools

(7) Education shall be provided to all youth regardless of classification, housing, security status, disciplinary or separation status, including room confinement, except when providing education poses an immediate threat to the safety of self or others. Education includes but is not limited to, related services as provided in a youth's Section 504 Plan or Individualized Education Program (IEP).	X		
(c) School Discipline			
(1) Positive behavior management will be implemented to reduce the need for disciplinary action in the school setting and be integrated into the facility's overall behavioral management plan and security system.	X		
(2) School staff shall be advised of administrative decisions made by probation staff that may affect the educational programming of students.	X		
(3) Except as otherwise provided by the State Education Code, expulsion/suspension from school shall be imposed only when other means of correction	X		Negative behaviors are effectively managed in the classroom.



### Juvenile Halls, Camps, Court & Community Schools

fails to bring about proper conduct. School staff shall follow the appropriate due process safeguards as set forth in the State Education Code including the rights of students with special needs. School staff shall document the other means of correction used prior to imposing expulsion/suspension if an expulsion/suspension is ultimately imposed			
(4) The facility administrator, in conjunction with education staff will develop policies and procedures that address the rights of any student who has continuing difficulty completing a school day.	X		
(d) Provisions for Special Populations			
(1) State and federal laws and regulations shall be observed for all individuals with disabilities or suspected disabilities. This includes but is not limited to child find, assessment, continuum of alternative placements, manifestation determination reviews, and implementation of Section 504 Plans and Individualized	X		



### Juvenile Halls, Camps, Court & Community Schools

(2) Youth identified as English Learners shall be afforded an educational program that addresses their language needs pursuant to all applicable state and federal laws and regulations governing programs for EL students.	X		Edgenuity, an English curriculum, is available in several languages. Rosetta Stone is also used.
(e) Educational Screening and Admission			
(1) Youth shall be interviewed after admittance and a record maintained that documents a youth's educational history, including but not limited to:	X		
(A) School progress/school history;	X		
(B) Home Language Survey and the results of the State Test used for English language proficiency;	X		
(C) Needs and services of special populations as defined by the State Education Code, including but not limited to, students with special needs.; and,	X		
(D) Discipline problems.			
(2) Youth will be immediately enrolled in school. Educational staff shall conduct an assessment to determine the youth's general academic functioning levels to enable placement in core curriculum	X		



### Juvenile Halls, Camps, Court & Community Schools

(3) After admission to the facility, a preliminary education plan shall be developed for each youth within five school days.	X		
(4) Upon enrollment, education staff shall comply with the State Education Code and request the youth's records from his/her prior school(s), including, but not limited to, transcripts, Individual Education Program (IEP), 504 Plan, state language assessment scores, immunization records, exit grades, and partial credits. Upon receipt of the transcripts, the youth's educational plan shall be reviewed with the youth and modified as needed. Youth should be informed of the credits they need to graduate.	X		
(f) Educational Reporting			
(1) The complete facility educational record of the youth shall be forwarded to the next educational placement in accordance with the State Education Code.	X		
(2) The County Superintendent of Schools shall provide appropriate credit (full or partial) for course work completed while in juvenile court school in accordance with	X		



### Juvenile Halls, Camps, Court & Community Schools

(g) Transition and Re-Entry Planning				
(1) The Superintendent of Schools and the Chief Probation Officer or designee, shall develop policies and procedures to meet the transition needs of youth, including the development of an education transition plan State Education Code and in alignment with Title 15, Minimum Standards for Juvenile Facilities, Section 1355.	X			
(h) Post-Secondary Education Opportunities				
(1) The school and facility administrator should, whenever possible, collaborate with local post-secondary education providers to facilitate access to educational and vocational opportunities for youth that considers the use of technology to implement these programs.	X			Project Change is used to collaborate with post-secondary education providers.  There are only 2 classes being offered, art and ethnic studies students can participate in to earn college credit. Assignments are done on the computer.
Describe the general atmosphere in each classroom	Classroom had a positive, collaborative atmosphere, and students observed stayed on task and were engaged in their learning			



### Juvenile Halls, Camps, Court & Community Schools

## Hillcrest School - Camp Kemp

ESL EDUCATION						
REVIEWED	YES	NO	N/A	COMMENTS		
Does the facility currently have any ESL Students?	X					
Do credentialed special education teachers participate in ESL lesson planning and curriculum development?			X	Edgenuity and Rosseta stone are used to meet the need of ELD students		
Are assessments testing annual quarterly report cards behavior tracking.	X					

Signature of Commissioner(s) preparing this report

Stavik Nori

Johanna Rasmussen

Salhull My



## Juvenile Halls, Camps, Court & Community Schools Hillcrest School - Camp Kemp

#### **Purpose**

The facility administrator is required to request an annual review of each required element of the facility's education program by the Superintendent of Schools. A report or review checklist on compliance, deficiencies and corrective action needed to achieve compliance with this section must be provided to the facility administrator.

The Superintendent of Schools shall conduct this review in conjunction with a qualified outside agency or individual. It is important to note that the regulation prohibits the Superintendent of Schools from delegating this review to the principal or any staff of a juvenile court school site; the intent of this regulation is that an independent third-party review is conducted.

Upon receipt of the review, the facility administrator or designee shall review each item with the Superintendent of Schools and shall take whatever corrective action is necessary to address each deficiency and to fully protect the educational interests of all youth in the facility.

#### **Instructions**

To complete the review, assess each element listed in the checklists and document the findings in the "comments" section. Columns in the checklist identify compliance as "Yes", "No", or "N/A" (not applicable). When the evaluator assessing the education program "checks" a column to indicate that the facility is <u>out of compliance</u> with all or part of a regulation, <u>or</u> indicates that all or part of a regulation is <u>not applicable</u>, a brief <u>explanation is required</u> in the comments section. This explanation is critical; it assists both the BSCC and facility staff in understanding the rationale for the decision and highlights what needs correction.

#### Policies and procedures must be written and implemented to be in compliance.

Education program evaluators may elect to assess areas that are not covered by the inspection checklists. If this is done, the additional issues must be clearly delineated on a separate sheet to maintain their distinction from the BSCC Title15 checklist. For information purposes, this additional sheet should be attached and distributed with the checklist.

Checklists and regulations are available on the BSCC website (http://www.bscc.ca.gov/s\_fsoresources). Please contact the BSCC Field Representative assigned to your county at the number below or through e-mail access on the website.

Board of State and Community Corrections; FSO Division 2590 Venture Oaks Way, Suite 200, Sacramento, CA 95833 Phone: 916-445-5073; <a href="http://www.bscc.ca.gov/">http://www.bscc.ca.gov/</a>



#### PROBATION DEPARTMENT COUNTY OF SAN MATEO YOUTH SERVICES CENTER

John T. Keene, Chief Probation Officer

#### PRE-BOOKING FORM

	Date: Time of Arrival: _	Name of youth	:
	Assigned Deputy Probation Officer:		
	Delivering Officer:	Agency:	Badge Number:
	To be completed by the Delivering Officer (i.e. Note: No Booking with serious injury or having written medical clearance.	Deputy Probation Officer, Police g ingested or used drugs or alcohol	Officer, Transportation Officer, etc.) will be accepted into this facility without
l.	Admitting charges (Indicate Felony or Misde	emeanor):	
2.	If youth is 17 years of age or younger, has he  Yes □ No □ N/A □ Notes:		
3.	Is this youth ill or recently injured, YES/ NO	9? If YES, explain:	
4.	Has the youth provided any information attempts? EXPLAIN: (staff ask PAREN		present suicidal ideations, behaviors or
	Per Parent: YES / NO: WHEN:		
5.	Has the youth recently used drugs or alcohol	, YES/NO? If YES, when, what,	and quantity:
5.	Does the youth show any symptoms of drug of	or alcohol use, YES/ NO? If YES	, explain:
7.	Has the youth recently been invited, employe		
	sexually explicit conduct for the purpose of s	omeone else's personal or monet	ary gain? If YES, explain:
3.	If YES to any of the above, which hospital m	edically cleared the youth?	
9.	Has the youth ever been convicted of a sexua	al offense, YES/ NO? If YES, wha	t charges and circumstances if known?
10.	Is the youth a known gang member, YES of	NO? If YES, which gang:	
11.	Will youth be attending court? What date?	Open Release Date:	

#### RECEIVING SCREENING FORM SAN MATEO COUNTY YOUTH SERVICES CENTER CORRECTIONAL HEALTH SERVICES

(No acutely ill minor is to be accepted into the facility)

DATE: TIME: PIN	/IS#	
FurloughFPPWeekenderBlue bookingTherapeutic DetentionProbation Violation	New Admit _	Prior Admit
NAME: AKA: DOB:		
NAME: AKA: DOB: SEX: M / F / Other Nonbinary		
Medical Consent: YES / NO Expires:/	-	
OBSERVATION: DOES THE MINOR HAVE OR APPEAR TO BE:	Section 1	New Sacration
(Do not ask minor questions, watch minor and record what you see.)  1. Unconscious, unable to rouse	YES	NO
2. Visible signs of trauma, illness	YES	NO
3. Having difficulty breathing, severe chest pain	YES	NO
4. Under the influence of alcohol / drugs	YES	NO
5. Shakes, vomiting, cramps, confusion	YES	NO
6. Developmentally disabled or delayed EXPLAIN:	YES	NO
7. Signs of psychiatric problems	YES	NO
8. Agitated, assaultive, depressed, tearful, withdrawn	YES	NO
□Hepatitis □Body Rash □Chickenpox □Lice/Scabies □Eye Infection □None TB Screening: □Productive/Painful Cough □Night Sweats □Fever □Coughing Up Blood □Weight Loss □Chills  **Positive Answers to the Above Questions Require Isolation Until Screenes** □Do you have? □Seizures □Asthma □Diabetes □None		e
Do you have any illness or injury at this time?  If yes, explain:	YES	NO
2. Have you used any drugs or alcohol in the last 12 hours?  What did you use? What time was you last use?	YES	NO
3. Are you being treated by a Health Provider at this time?  If yes, name of MD, last visit, next visit:	YES	NO
4. Are you currently taking medications?  Name Dose Last taken?	YES	NO
5. Do you have any serious dental problems?  Comments:	YES	NO
6. Are you allergic to any medication or food?	YES	NO
If yes, specify:		
Females Only:	altredictic Light and Addition	Townships
7. Are you pregnant?  If yes, how many months?	YES	NO
8. Have you recently had a baby?  If yes, how old is your child?  Dr. Name	YES	NO

#### RECEIVING SCREENING FORM SAN MATEO COUNTY YOUTH SERVICES CENTER CORRECTIONAL HEALTH SERVICES

(No acutely ill minor is to be accepted into the facility

Mental	Health	Questions:
--------	--------	------------

9. Are you currently or have you in the recent past seen a Dr.'s name		YES	NO
10 Have you ever thought about killing yourself?		YES	NO
11. Have you thought about killing yourself within the la	st two weeks?	YES	NO
12. Have you ever tried to kill yourself? When?	Why?	YES	NO
13. Do you feel like killing yourself now?  Explain		YES	NO
14. Do you have a plan? How will you do it?  Explain		YES	NO
If yes to 9 and/or 10 complete a Mental Health Memo a complete a Mental Health Memo, notify Mental Health	nd advice Mental Health via <sub>l</sub> via phone <u>and</u> follow suicide	phone. If yes to any of the 11 th watch policy and procedures.	rough 14
<b>DISPOSITION:</b> □ Hospital Clearance Required □ Hosp	ital Clearance obtained (FOR)	WARD CLEARANCE TO MED	ICAL)
□ No Mental Health Referral □ Mental Health Memo cor	npleted   Mental Health noti	fied via phone	
☐ No immediate medical attention needed ☐ Sick call ref	erral only 🗆 immediate medi	cal consultation	
☐ Isolation required/medical notified			
Religious Preference	Medical Insurance		
*** Even If Minor Is Not Accep	ted for Admission: Send Fo	orm to Medical. ***	
OTHER COMMENTS/ DISCRIPTIONS:			
Screeners Signature:		Date:	
Medical Review by:	, RN/NP/MD	Date:	



## PROBATION DEPARTMENT COUNTY OF SAN MATEO

John T. Keene, Chief Probation Officer

### Miranda Rights of Minor

- You have the right to remain silent.
- You have the right to know that anything you say can and will be used against you in a court of law.
- You have the right to talk to a lawyer before any questions and have him/her with you during questioning.
- You have the right to have a court appointed lawyer represent you if you cannot afford one.

Do you understand each of the above rights?	Yes	No	
Do you have your own attorney?	Yes	No	
A 37			
❖ Name of attorney:			
Telephone No. Of Attorney:			
Address of Attorney:			
<ul><li>Full Name of Minor (print):</li></ul>			
Signature of Minor:			
Signature of Staff			•
Date:			



John T. Keene, Chief Probation Officer

## **Derechos Legales De Menores**

- Usted tiene el derecho de mantener silencio.
- Usted tiene el derecho de saber que cualquier cosa que usted diga puede ser y sera usado en contra de usted en la corte de justicia.
- Usted tiene el derecho de hablar con un abgado antes de ser interrogado y de tenerlo presente durante cualquier interrogatorio.
- Usted tiene el derecho de tener un abogado nombrado por la corte para representearle si no puede pagar un abogado privado.

Entiende usted cada uno de sus derechos?	Si	No	
Tiene usted un abogado privado?	Si	No	
❖ Nombre de su Abogado:			
Numero de telefono de su Abogado: _	-		 •
Dirección de su Abogado:			 -
<ul> <li>Nombre completo del menor (in</li> </ul>	mprenta): _		· ·
Firma del menor:			
Fecha:			



John T. Keene, Chief Probation Officer

## PROPERTY INVENTORY FORM

Name of Youth:			PIMS#:		Date:	
PERSONAL ITEMS (Mark number of items in box) DESCRIBE IN DETAIL. USE BACK IF						
NEEDED.	Wallet	Comb	_	Watch	Pen	/ Pencil
	Purse	Brush		Bracelet	Bin	der
	Backpack	Condom		Necklace	Mag	gazines
	Cell phone	Keys		Earrings	Boo	ks
	Other	Other		Ring	Pap	ers
	-					
4 (1)		er of items in box) l	DESC	CRIBE IN DETA	JL. USE	BACK IF NEEDED.
Property	bag#					
	Outside shirt	Pants		Underwear	San	dals
	T-shirt	Sweatpants		Bra		akers/Sport shoes
	Sweatshirt	Shorts		Socks	Dre	ss shoes
	Sweater	Skirt		Belt	Boo	ots
	Blouse	Dress		Hat	Jac	ket
	Other:					
CASH 🗆	No □ Yes An	nount: \$	Rece	eipt: #		
The above is a	a correct list of all pr	roperty and clothing item	s take	n from me upon e	ntering this	San Mateo County
Juvenile Facil						
Youth signa	ature:			D / /	,	
	·	·		Date:/_		
Staff signat	ure:			Date: /	1	
	· .			Date		
			•			
	eack all of the abored this facility.	ove items in the same	cond	lition as when t	hey were	taken from me
when I ente	reu this facility.					
Youth signatu	ıre:		_	Date:/_		
		COMN	IENT	<u>'S:</u>		



## Youth Services Center Search Authorization Form

Name of youth:	PIMS#		Date:	
	To be completed by Admis	ssions st	aff	
A youth shall only be strip-sear	ched if one or more of the foll	lowing ar	e true (check all that apply):	
D This youth is charged to	with, being held on, or convic	ted of a fe	elony.	
D This youth is charged vinvolving violence, w	with, being held on, or convice eapons, or drugs.	ted of a <b>m</b>	isdemeanor charge	
D This youth is currently	on probation with search and	d seizure	orders.	
D There is a reasonable s	uspicion that this youth is cor	ncealing	lrugs, contraband, or a weapon.	
Staff must obtain the signature of a	<del>-</del>			
To be completed by ISM-OD  Describe the specific and articulable facts and circumstances upon which the reasonable suspicion determination was made:  Type of search authorized: □ Visual search □ Clothing search Incident Report generated? □ Yes □ No  ISM signature: Date:				
То	be completed by Admission	ons staff		
Time: AM/PM	Date:	Place:		
Staff name:	Staff name: Staff sex: D Male D Female			
Results of search, including a list of any items removed from the person searched:				
Staff signature:				

Reference: San Mateo County Probation Department, Institutions Division, Policy and Procedure Manual N:\Inst Units Folders\ADMISSIONS\Forms\Search Authorization Form.docx 01-01-2019



John T. Keene, Chief Probation Officer

## Sexual Abuse & Sexual Harassment Orientation

- 1. The San Mateo County Probation Department's Youth Services Center and Camp Kemp facilities have a **ZERO TOLERANCE** policy against sexual abuse/assault which can include sexually abusive contact, penetration, indecent exposure, voyeurism and sexual harassment. You have the right to be free from sexual abuse and harassment.
- 2. Sexually abusive contact is touching another person's private parts.
- 3. Indecent exposure is the display of a person's private parts in the presence of another (excluding staff performing their duties i.e. searches, supervision, etc.).
- 4. Voyeurism is the invasion of a person's privacy through peering or staring at them while they are undressed or partially exposed (excluding staff performing their duties i.e. searches, supervision, etc.).
- 5. Sexual harassment can be verbal, written or a behavior of a sexual nature. It includes threats, extortion, bribery, demeaning references to gender, derogatory comments about body or clothing, profane or obscene language, gestures or written comments.
- 6. Private parts include the: penis, vagina, inner thigh, anus, buttocks or breast.
- 7. Sexual abuse/assault can be reported to any staff member, someone you trust or by calling 650-312-5220.
- 8. Sexual abuse/assault can also be reported by utilizing the grievance box.
- 9. All persons are expected to **IMMEDIATELY** report any sexual abuse/assault, even if it happens to another person.
- 10. Reporting a sexual abuse/assault is a serious allegation.
- 11. ALL sexual abuse/assaults will be investigated.
- 12. Anyone who sexually assaults another person **WILL** face criminal charges.
- 13. Retaliation against a victim or the person who reported the sexual abuse/assault will **NOT** be tolerated.
- 14. All victims and informants will be protected.
- 15. False reporting of a sexual abuse/assault WILL have consequences.

## I have read and understand the above statements.

Name (print):	 		
Signature:			
Date:		-	



John T. Keene, Chief Probation Officer

## Orientacion de Abuso y Acoso Sexual

- 1. Esta instalación tiene una politica de <u>CERO TOLERANCIA</u> contra el abuso/asalto sexual que puede incluir contacto sexual, penetración, exhibiciónismo, voyeurismo y acoso sexual. Tienes el derecho a ser libre de acoso y abuso sexual.
- 2. Contacto sexual es tocar las partes privadas de otra persona.
- 3. El abuso o agresion sexual le puede acurrir a cualquiera.
- 4. Exposicion indecente es la exhibicion de partes intimas de una persona en la presencia de otra persona (excepto oficiales realizando sus funciones de trabajo. Por ejemplo: busquedas, supervision, etc...).
- 5. Voyeurismo es la invasion de la privacidad de una persona siendo espiada mientras se desnuda o esta parcialmente expuesto. (excepto oficiales realizando sus funciones de trabajo. Por ejemplo: busquedas, supervision, etc...).
- 6. El abuso o acoso sexual puede ser verbal, escrito o un comportamiento de naturaleza sexual. Incluye amenazas, extorsion, soborno, lenguaje o referencias denigrante a generos, gestos o comentarios por escrito.
- 7. Partes privadas son las siguientes: pene, vagina, entre piernas, ano, gluteos o pecho.
- 8. Abuso o asalto sexual puede ser reportado a cualquier miembro del personal, alguien en quien confias o llamando al 650-312-5220.
- 9. Abuso o asalto sexual tambien puede ser reportado utilizando el formulario de queja.
- 10. Todas las personas deben reporter **INMEDIATAMENTE** cualquier abuso sexual, incluso si esto le sucede a otra persona..
- 11. El reportar abuso o asalto sexual es una acusacion grave.
- 12. **TODO** abuso o asalto sexual reportado sera investigados.
- 13. Cualquier persona quien sexualmente asalta a otra persona **ENFRENTARA** cargos criminales.
- 14. NO sera tolerado represalias contra la victima o la persona que informo de la agresion.
- 15. Todas las victimas e informantes estaran protegidos.
- 16. Falsos informes de asalto o abuso sexual **TENDRA** consecuencias.
- 17. Joven detenido en Youth Services Center-YSC no puede dar consentimiento para participar en actos sexuales segun la politica, independientemente de su edad.

## He leido y entiendo todas las declaraciones.

Nombre (Imprenta):	_
Signatura:	_
Fecha:	



John T. Keene. Chief Probation Officer

## Juvenile Hall Classification/Room Assignment Evaluation

ADMISSIONS STAFF FILLS OUT COMPLETELY

Name:	DOB:	PIMS #:		
1 (anc.	Height:	Weight:		
Biological Sex: Female Male Intersex				
Sexual Orientation, how do you identify?  He	eterosexual / Cisger	nder Lesbian Gay Queer		
Bis	sexual Transge	ender (M to F) Transgender (F to M)		
	nder Non-Conform			
		custody: Yes No		
Charge(s):				
Have the Miranda Rights been read to this yout	h: Provided	youth with Juvenile Hall Facility Rules		
☐ Yes ☐ No	☐ YSC Hand			
Yes     NO	entify Location:	Describe Tattoo:		
Update Photo:	¬ N <sub>o</sub>			
Updated in PIMS: Yes Moniker/AKA: Yes	No Comment	ts:		
Moniker/AKA:	110			
Behavior during Intake:	mphant Danmpie or	· · · · · · · · · · · · · · · · · · ·		
Vulnerability (i.e. is the minor concerned for				
their safety, being targeted, etc.?)	☐ Yes ☐ No	Here the second		
Protective: (i.e. non associations/PC)	☐ Yes ☐ No			
Unit Room # Detenti	on Reason (e.g. pre-	adjudicated youth, new bookings, 24- and 48-hour		
holds, pr	robation violations, tra	nsfer-outs, courtesy hold, and weekenders)		
	Roommate Status			
History of Sex Offense: i.e. Blue Dot	Yes No	If Yes, NO roommate Blue Sticker in file		
History of Sex Offense: <i>i.e. Blue Bit</i> History of peer/staff violence in Juvenile Hall:	☐ Yes ☐ No	Notes:		
Thistory of peer/start violence in devenile reast		If Yes, NO roommate pending further		
Have you ever been sexually assaulted?  Yes No evaluation. Notify medical and mental health				
•		staff and initial here:		
Do you have any Mental Health issues to		If Yes, NO roommate pending further		
disclose:	☐ Yes ☐ No	evaluation. Notify medical and mental health staff and initial here:		
		If Yes, include on Medical Screening Form		
Do you have any Medical issues to disclose:	☐ Yes ☐ No	and initial here:		
Physical Disability:	☐ Yes ☐ No	If Yes, notify medical and initial here:		
Gang Member:	☐ Yes ☐ No	Notes:		
Member Associate Former Member				
Admissions Staff Name:	Date:	Time:		
MUST BE COMPLETED BY UNIT STAFF				
	Unit Staff Review	A MATTER OF THE CONTROL OF THE PROPERTY OF THE PROPERTY OF THE CONTROL OF THE CON		
Is youth eligible to have a roommate?	Yes No	Notes:		
Special Instructions:	Dodoo	Time:		
Reviewed by (Unit Staff Name):	Date:			
Youth Signature:	Date.	1 miles		
Approved by ISM:	Dat	te:		

COMPLETED FORM - Original: Admissions File Yellow: Unit File



## PROBATION DEPARTMENT COUNTY OF SAN MATEO John T. Keene, Chief Probation Officer

## Juveniles Orientation Notice of Understanding

Please read and sign the following:	
I(Juvenile's Printed Name)	, received the Youth Services Center (YSC)
(ouverne same a verne)	
Handbook which includes orientation mat	erial on Sexual Abuse and Sexual Harassment on
I understand the (Date)	re is a zero tolerance policy on sexual abuse and
sexual harassment. I also understand how	to report sexual abuse and sexual harassment. I have
been encouraged to ask questions on mate	erials found in the YSC handbook. I will tell staff if I
have problems reading, understanding, or	if English is not my first language so they can provide
assistance.	
Juvenile's Signature:	
Staff Responsible for Training:	
Date:	

## San Mateo County Probation Department Youth Services Center Parent/Youth Handbook



## San Mateo County Probation Juvenile Hall Youth Handbook

Right now, you probably have lots of questions. A staff person will go over this handbook, which will tell you about Juvenile Hall and how things work here. You'll hear lots of information, and it is OK if you don't remember everything right away. Be sure to ask any questions if you need to.

#### WHY AM I HERE?

You might be here because the police have charged you with a crime. If so, you will go before a Judge within three days. At that hearing, the Judge will decide whether you need to stay at Juvenile Hall.

Another reason you might be here is because the Court gave you time to serve in detention. The Judge told you in court how long you will be staying, but if you don't know, ask a staff person.

Another reason you might be here is that you are about to go to another facility. For example, you might be going to one of the camps, or to a group home. Staff will try to get the paperwork and other arrangements ready as soon as possible, but it may be several days or weeks before you go to the next facility.

You might also be here because you had a problem in another program and staff thought you needed a "time out." Use your time here to think about what happened.

Right now, you might be angry, or you might not think that you need to be here. It is OK if you feel nervous. Make the most of the time by improving your education and how you deal with problems. Get all you can out of the programs. Work on building trust and respect with staff. Staff are here to help you.

#### Zero Tolerance

This juvenile facility has a **ZERO TOLERANCE** policy toward all forms of sexual abuse and sexual harassment. You have the right to be free from sexual abuse and harassment.

## Need to Report?

Sexual abuse/assault can be reported to any staff member, someone you trust or by calling the confidential Prison Rape Elimination Act (PREA) hotline: **650-312-5220.** 

- 1. The San Mateo County Probation Department's Youth Services Center, and Camp Kemp facilities have a **ZERO TOLERANCE** policy against sexual abuse/assault which can include sexually abusive contact, penetration, indecent exposure, voyeurism and sexual harassment. You have the right to be free from sexual abuse and harassment.
- 2. Sexually abusive contact is touching another person's private parts.
- 3. Sexual abuse / assault can happen to males and females
- 4. Indecent exposure is the display of a person's private parts in the presence of another (excluding staff performing their duties i.e. searches, supervision, etc.).
- 5. Voyeurism is the invasion of a person's privacy through peering or staring at them while they are undressed or partially exposed (excluding staff performing their duties i.e. searches, supervision, etc.).
- 6. Sexual harassment can be verbal, written or a behavior of a sexual nature. It includes threats, extortion, bribery, demeaning references to gender, derogatory comments about body or clothing, profane or obscene language, gestures or written comments.
- 7. Private parts include the: penis, vagina, inner thigh, anus, buttocks or breast.
- 8. Sexual abuse/assault can be reported to any staff member, someone you trust or by calling 650-312-5220.
- 9. Sexual abuse / assault can also be reported utilizing the grievance box.
- 10.All persons are expected to **IMMEDIATELY** report any sexual abuse/assault, even if it happens to another person.
- 11. Reporting a sexual abuse/assault is a serious allegation.
- 12.ALL sexual abuse/assaults will be investigated.
- 13. Anyone who sexually assaults another person WILL face criminal charges.
- 14. Retaliation against a victim or the person who reported the sexual abuse/assault will **NOT** be tolerated.
- 15. All victims and informants will be protected.
- 16. False reporting of a sexual abuse/ assault **WILL** have consequences.
- 17. Youth detained in a San Mateo County Juvenile Facility cannot give consent to engage in sexual acts per policy, regardless of the youth's age.

You will sign a copy of these rules and it will be put in your court file.

## San Mateo County Probation Department Camp Kemp ● Juvenile Hall Facility Rules

Youth in San Mateo County's juvenile justice facilities are required to follow the rules listed below. Ask a staff person for help if you do not understand them or have questions. If you do not follow the rules and reasonable staff directions, you will face consequences and discipline. Reasonable staff directions are those that do not physically or emotionally abuse you.

#### General

- 1. You must obey all Federal, State, and local laws and regulations during your stay. You will receive a new charge or charges if you commit a crime.
- 2. Assault on staff or other youth is a crime. All staff are Peace Officers while on duty.
- 3. You must go to school or have education and must attend all programs.
- 4. If you have a good attitude and follow the rules, you can earn certain privileges.
- 5. If you have a problem with someone else, tell a staff person. Do not handle it yourself.
- 6. You have the right to file a compliant (a "grievance") about any aspect of your care. Staff will show you where to find the grievance forms on your living unit.

#### **Behavior**

- 7. Do not argue or talk back to staff.
- 8. Do not abuse or try to abuse staff or youth.
  - a. No inappropriate touching or contact, even if you are playing.
  - b. No fighting, hitting, kicking, slapping, or shoving.
  - c. No bullying, threatening, or verbal abuse.
  - d. No hitting others with body fluids (spit, urine).
- 9. Do not hurt yourself or attempt to hurt yourself. If you feel like hurting yourself or someone else, ask a staff member to talk to a mental health counselor right away.
- 10. No gang activity such as signs, tagging, writing, or communication. Unless approved by a staff person, do not talk about being in a gang or gang activities.
- 11. Do not mark, damage, or destroy anything in or part of the buildings. This includes things that belong to the facility, belong to staff or another youth, or belong to you. Do not chip paint, or tear sheets or clothing.
- 12. No stealing, borrowing, or trading of things.
- 13. You can only use the telephone if a staff person says you can and watches you.
- 14. No swearing, inappropriate language, obscene or sexual comments, or hand or face movements/gestures.
- 15. No talking at meals until everyone is sitting down and food is passed out. Use good table manners. Do not take extra food or stand up without permission from staff.
- 16. No loud or disruptive behavior. Do not talk or yell between sleeping rooms or in the dorm.
- 17. Do not touch door bolts, locks, fire extinguishers, or cabinets. This is a security violation, and you may be transferred to a restricted program in Juvenile Hall.
- 18. Do not gamble, bet, or make wages with other youth.

## Moving

- 19. Before you move from place to place, raise your hand and ask a staff person for approval. You must have approval to stand up, leave a room, enter a different area, or go to the bathroom.
- 20. When moving between areas, stay in line. Do not talk with others.
- 21. When you leave your sleeping area, make sure that your bed is made, trash is picked up, and your books and papers are neatly stacked, in your locker, or in your drawers.
- 22. Do not go into another person's room or near another person's sleeping area unless a staff person tells you to.

## Safety

23. If there is an emergency, stop what you are doing and let a staff person know. Listen carefully for what staff wants you to do.

#### Contraband

- 24.Staff must look over and approve any things or materials you have. Things that are not inspected and approved are considered "contraband." Having contraband in a facility is a crime
- 25. You must allow staff to search you, your room/sleeping area, and your things during your stay.
- 26. No illegal drugs or equipment people use when taking drugs. You can only take or have legal drugs if a nurse or staff person gives them to you and watches you take them.
- 27. No smoking materials. No cigarettes, matches, lighters, smoking papers, or other smoking items.
- 28. No tattooing or tattoo equipment.
- 29. No sexual magazines, pictures, or materials.

#### Additional rules for Juvenile Hall only

- 30. When moving around in Juvenile Hall, you must have your hands behind your back, your shoulder against the wall, and your eyes straight ahead.
- 31. When you are in your sleeping room, close the door so it locks.
- 32.If you hear "Medical Emergency" or "Code Orange" on a staff radio or intercom, go immediately to your room. If you are not on your living unit, follow staff directions carefully.

You will sign a copy of these rules and it will be put in your court file.

#### WHY SHOULD I FOLLOW THE RULES?

While you are here, staff will keep track of how you behave. If you are following the rules and doing work in school and in your programs, staff will give you more privileges. Staff will be reporting to your Probation Officer and to the Judge how you are doing in Juvenile Hall.

If you are a girl, you will get a purple folder of activities and essays to work on. There are different "steps" or levels depending on how much of the folder you have finished. The more you finish, the higher your step and the more privileges you will have.

If you are a boy, you can start earning behavior points after you go to Court. Staff will give you points for how well you follow the routine, keep your room clean, work in school, and stick to the rules. At the end of the week staff add up your points, which show what "step" or level you are on. Youth on a higher step get more privileges.

#### WHAT WILL HAPPEN IF I DON'T FOLLOW THE RULES?

If you don't follow the rules, there are several things that might happen, depending on how serious the problem is or how many times you have made the same mistake before.

Small problem	Staff may talk to you about the rule that you broke, and you may lose some or all of your behavior points for the day.
	Staff may give you a "Disciplinary Ticket," a note that goes in your probation file. You may lose more points.
	Staff may write an Incident (IR) or Informational Report, a report that goes in your file and to the Judge. You will lose even more points, and you may not be able to participate in the same activities as other youth.
Big problem	Staff may place you on Alternative Programming and you may lose some or all your behavior points for the day. If you commit a crime, staff will file new charges against you.

Be aware that if you damage anything, you will have to pay to fix it. This includes writing on the walls, chipping paint, or breaking anything. If you can't pay for it, your parents or guardians will have to pay.

## WHAT SHOULD I DO IF I THINK SOMETHING ISN'T RIGHT?

Try to talk to staff member about what you think isn't right or fair. They can usually help you work it out.

If that doesn't work, or you don't feel comfortable talking to staff, you can always file a "grievance," or complaint. You have the right to file a grievance about anything having to do with Juvenile Hall. Some of the things you can write a grievance about are:

- How staff treat you
- Losing points
- Write-ups or Incident Reports
- Food
- School
- Medical care

- Programs
- Using the telephone
- Mail
- Visiting
- Food
- Clothing

Remember, you can write a grievance about anything.

Staff will show you where the grievance forms are on your unit. If you need help filling it out, ask a staff person you trust. They can help you write it down, but only you can decide what you want to say.

Once you have filled out the form, tear off the pink sheet. Keep the pink sheet in your room. Put the white and yellow copies in the locked silver box on your unit. You can also give it to a staff member. The supervisor of your unit will collect your form and come talk to you about it, and then will look into your complaint. If you want, the supervisor can assign a staff member to help you.

Later the supervisor will report back to you about the problem. If you are OK with how it was solved, the supervisor will ask you to sign the form. If you don't agree, say that you want to "appeal." This means that a manager or the Superintendent of Juvenile Hall will come and talk to you about your complaint and look into it.

If you file a grievance and no one comes to talk to you, tell a staff member that you want to talk to a manager. Show the manager the pink copy of the form.

If you have complained about a staff member that staff person cannot be involved in deciding what should be done.

## You always have a right to file a grievance.

#### WHAT ARE MY OTHER RIGHTS?

## 1. You have the right not to be discriminated against.

San Mateo County has strict non-discrimination policies and youth shall not be discriminated against due to race, color, religion, creed, sex, sexual orientation, sexual identity, age, national origin, ancestry, disability or marital status.

### 2. You have the right to legal services.

If you need to talk to your lawyer about your case, ask a staff member. You have the right to have private meetings with your lawyer, and to send private letters to him or her. You also have the right to request immigration legal services and/or resources.

#### 3. You have the right to health care services.

If you need to see the nurse, fill out a medical request form. Staff will show you where the forms are kept. Put the form in the medical request box. If you need to see a nurse or doctor right away, let staff know. Health care staff are here between 7:00 am and 11:00 pm. If you need to see someone right away, staff can take you to the hospital or call 911. If you need dental care, let staff know and they can arrange it for you.



#### 4. You have the right to counseling services.

You may have a mental health person come and talk to you while you are here. You also may attend counseling groups. Sometimes youth feel depressed, angry, or very upset while they are here. If this happens to you, tell a staff person right away. They can help you manage the feelings and can arrange a special meeting with a counselor or another mental health person.

## 5. You have the right to religious services.

During your stay at Juvenile Hall, you have the right to practice your religion and express your spiritual beliefs. On Sundays there are Christian and Catholic services available. Let a staff member know if you want to attend. There is also Bible study on Tuesdays between 6:00-7:00 pm. You also have the right to meet with a Chaplain or advisor of your faith – just let a staff person know. You do not have to participate in religious services during your stay – it's up to you. If you don't go to church services, there will be other activities for you.

#### 6. You have the right to educational services

Youth in Juvenile Hall attend school every weekday. While you are here, you will receive credits toward graduation. If you already have your diploma or GED, the teachers will provide you with an independent study program. If you have to stay on your unit during the day, the teachers will assign you some work to do.

7. You have the right to request a copy of Title 15 Minimum Standards for Juvenile Facilities. Youth may make a request for Title 15 verbally or in writing.

#### WHEN WILL I SEE MY PROBATION OFFICER?

Your Probation Officer will come to see you from time to time. If you want to talk to them, let a staff person know. Staff will call them for you.

#### LIFE IN JUVENILE HALL

There are seven living units in Juvenile Hall. Each section wears a different color T-shirt. Staff will give you the following clothing items: colored T-shirt, sweatshirt, white T-shirt, underwear, socks, pants, shorts, shoes, and shower shoes. Staff will assign you to a room, give you sheets and blankets, and show you how to make your bed.

To ensure youth accountability, youth must exchange item for item when clean clothing, bedding and linen exchange occurs. Clothes are changed every day, except pants, which are changed once per week. Bedding is changed on Saturdays. You will get the following hygiene items: toothbrush, toothpaste, deodorant, comb, soap and toilet paper. Lotion and shampoo are available during shower time. Every day you will be able to take a shower. A staff member must be

present before you start your shower, and staff will let you know how long you have for your shower.

Keep your room neat and clean. You can only have items that have been approved by Juvenile Hall staff, including reading material. You are allowed up to (5) books or magazines and (1) bible at a time in your room. Up to (5) personal letters at a time in your room. Excessive items will be placed in your personal items bag stored in the unit storage area. You may exchange reading items during the appropriate time during the day. Any unapproved items are contraband – you might be charged with a crime for having them.

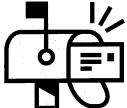
Don't share, borrow, or take hygiene items or medication. Don't throw anything away without telling staff.

The schedule of programs is different on every unit. Look for the schedule posted by the staff workstation or on the bulletin board. Unit staff will provide information and interpretation services in a language other than English if appropriate.

You need to be in bed when staff call lights out. There is no talking after lights out.

#### MAIL

If you would like to write a letter, ask staff for paper. You can't write to anyone who is on probation or in a prison, jail, or camp unless your Probation Officer approves it. You can not write about other youth on probation, or about gangs, crime, or violence. You can't use any swear words. Don't send anything but paper in the mail.



The same rules apply for mail you get from other people. Be aware that staff monitors all mail that comes in or goes out (except legal mail). If you write a letter or get a letter that breaks the rules, staff will let your Probation Officer and the Judge know.

If you want someone to send you a letter, they should use the following address:

Your name
Juvenile Hall
222 Paul Scannell Drive
San Mateo, CA 94402

#### **VISITING**

Your parents or guardians can visit you. If there are other people who want to visit you, they must be approved by your Probation Officer. People visiting you need to call 650-312-5240 Monday-Friday between 8 a.m. and 4 p.m. to make an appointment. Visiting hours are:

VISITING	VISITING HOURS			
Monday-Thursday	Saturday-Sunday			
5:30-6:30 pm	8:30-9:30 am			
6:45-7:45 pm	9:45-10:45 am			
	11:00-12:00 pm			
	1:00-2:00 pm			
	2:45-3:45 pm			
	5:30-6:30 pm			
	6:45-7:45 pm			
There are no vi	There are no visits on Fridays.			

You are allowed to visit people for two hours per week.

You will be searched before and after your visit. Visitors can bring you books or magazines. These cannot contain guns, violence, people in bikinis or underwear, sexual material, or drug- or gang-related material. Everything that visitors bring you must be checked by staff before you can have it. During the visit, stay seated in the area and where staff can see you. Your parents or guardians can request for the Haircut Permission Slip form allowing staff to provide you a haircut. Haircuts are completed at staff availability.

#### **TELEPHONE**

You can call your lawyer at any time. Ask a staff person if you need to call.



Staff will decide how much time you can talk on the phone based of your behavior. You can only call people on your approved telephone list. Staff will dial the phone for you. You only have 10 minutes to talk.

#### READING MATERIAL

You can have five books or magazines and one religious' book in your room.

#### AM I SAFE HERE?

We want Juvenile Hall to be a safe place for you and for other youth. If someone gets out of control, we will try to prevent them from hurting themselves, other youth, and staff. Although it doesn't happen often, sometimes staff will have to use physical force to stop it. The best thing to do when this happens is to move away from the area and follow staff directions. We will always use the lowest level of action possible to keep everyone safe. If necessary, youth may request to staff verbally or in writing different housing, education, programming and work assignments.



We will not use physical action as punishment, discipline, or as a form of treatment. We may use restraints if someone is being arrested or taken out of the unit. We never use mace or pepper spray.

We will not use room confinement as a form of punishment, discipline, or treatment. Youth may be separated from the group for reasons including, but not limited to, disciplinary consequences, medical and mental health conditions, placement on Observation and Assessment. All separation is approved and reviewed by a lead staff and/or Institution Services Manager.

Remember that you always have the right to file a grievance if you believe that the physical action was wrong.

If there is an emergency, listen carefully to staff directions and stay with the group. If there is a fire or earthquake, you will be moving out to the field. Make sure to stay with your group at all times. There will be fire and earthquake drills from time to time while you are here.

## WHAT DO I DO IF I AM REALLY ANGRY, OR SAD, OR FEELING STRANGE? WHAT DO I DO IF I NEED HELP?

Some things will be really hard for you while you are in Juvenile Hall. **You can <u>always</u> talk to <u>any</u> staff person.** If you know what you need, ask for it. If you don't know, that's OK. The staff person can help you think about what you are feeling and why you might be feeling that way. Then the two of you can think about ways to handle the situation.

## **KEY STAFF**

## **Housing Staff and Lead Staff**

Oversees the day-to-day activities and operation of the housing unit. Expected to interact with youth in an ethical, professional manner while providing security and ensuring facility rules are followed.

## Institution Services Manager

Manages the day-to-day operations of the whole facility. Supervises housing staff and enforces policy and procedure. Ensures the safety and security of all youth and personnel within the facility.

## Medical Staff

Responsible for the Health and Medical/Dental Care of youth within the facility. Conducts physical exams, follow up care, medication treatment and distribution and coordinates any outside Medical/Dental treatment.

#### Mental Health Staff

Responsible for the mental health treatment and wellbeing of youth within the facility. Conducts individual assessments and therapy of youth, coordinates psychotropic medication and ensures transition of services once youth is released.

### School Staff

Responsible for the educational needs of youth, including assessment, orientation, credit recovery, individual education plans, standardized testing and a transitional plan back to each youth's home district.



## Video Visitation Parental Rules and Instructions

In order to participate in Video Visitation, you must have a computer with a web cam or an Apple or Android smart phone/mobile device. For the video visits you will be using a service called ZOOM and, if you are using a mobile device, you must download the "ZOOM Cloud Meetings" application (app) ahead of time from either the Apple Store or Google Play Store (Android).

As with other visits, you will need to contact the YSC Juvenile Hall (JH) staff to set up your visitation. When doing so, you must provide an E-Mail address and phone number where you will be contacted at prior to the Video Visitation. The JH Staff will email you the Date and Time of the visit, along with a unique ZOOM Meeting Link.

You must be available just prior to the beginning of your visitation. You will be given a five-minute grace period to log in. Failure to log in will cancel your visit.

At the time of your assigned visit, you will open the email on you PC or phone/mobile device and click on/select the ZOOM Meeting Link. The ZOOM app will automatically open and you will be taken to the meeting/visit. Please make sure that your audio and video is turned on in the application.

## If Juvenile Hall staff cannot reach you by telephone first, the video visitation will have to be cancelled or rescheduled.

There are number of rules and expectations that you need to understand prior to engaging in a Video Visitation:

- A. Know that any and all Video Visitations may be monitored by JH staff via a third-party monitoring with or without notice at any time during the visitation.
- B. All conversations are to be kept appropriate and should refrain from any talk of criminal behavior, drug related behavior, sexually related behavior or any other inappropriate type of conversation, as deemed by the JH staff.
- C. The video visitation is intended for parents or legal guardians to visit with their children and although we do not frown on including other family members or positive influences in the youth's life to be involved with the visitation, the parents or legal guardians should refrain from allowing the youth's friends and/ or acquaintances or other potentially negative influences in the youth's life from being involved. Failure to comply with this may result in the loss of Video Visitation privileges.
- D. At no time are pictures allowed to be taken of the youth. Failure to comply with this may result in the loss of Video Visitation privileges.
- E. If your child discloses to you, during your video visitation, any information that makes you fear for the safety or wellbeing you are asked to contact San Mateo County Youth Service Center at (650) 312-5200 immediately after your visitation and ask for the On- Duty Officer on Duty.

## Ameelio

## DILES A TUS SERES QUERIDOS QUE TE ENVÍEN FOTOS/CARTAS GRATIS

"Esta es una nueva manera increíble de mantenerse en contacto con un ser querido a costo cero."

- Carolyn



- 1. Find us at ameelio.org or in the App Store
- 2. Open our app on any device
- 3. Type your message, attach a photo
- 4. Click "SEND" to mail your letter for FREE
- 1. Encuéntranos en ameelio.org y App Store
- 2. Abre nuestra aplicion usando cualquier aparato
- 3. Escriba su mensaje, adjunta una fotos
- 4. Haz clic en "SEND" para enviar su carta GRÁTIS










4. Click "SEND" to mail your letter for FREE 3. Type your message, attach a photo 2. Open our app on any device I. Find us at ameelio.org or in the App Store

4. Haz clic en "SEND" para enviar su carta GRÀTIS 3. Escriba su mensaje, adjunta una fotos 2. Abre nuestra aplicion usando cualquier aparato

1. Encuéntranos en ameelio.org y App Store



- Catolyn

touch with a loved one at zero cost." This is such an awesome new way to stay in

## TO YOU FOR FREE SEND PHOTOS/LETTERS TELL YOUR LOVED ONES TO

oiləəmA

## **Zero Tolerance**

This juvenile facility has a **ZERO TOLERANCE** policy toward all forms of sexual abuse and sexual harassment. You have the right to be free from sexual abuse and harassment.

## **Need To Report?**

Sexual abuse/assault can be reported to any staff member, someone you trust or by calling the confidential Prison Rape Elimination Act (PREA) hotline: **650-312-5220.** 



# SAN MATEO COUNTY YOUTH SERVICES CENTER

Preventing Sexual Abuse & Sexual Harassment



SAN MATEO COUNTY YOUTH SERVICES CENTER 222 Paul Scannell Drive, San Mateo, CA 94402

## Cero Tolerancia

Esta instalación tiene una políza de <u>CERO TOLERANCIA</u> hacia las formas de abuso y acoso sexual. Tu tienes el derecho de ser libre de acoso y abuso sexual.

## **Necesitas Reportar?**

El abuso o asalto sexual puede ser reportado a cualquier miembro del personal, alguien de tu confianza, o llamando al **650**-**312-5220**.





**SAN MATEO COUNTY YOUTH SERVICES CENTER**222 Paul Scannell
Drive, San Mateo, CA
94402

# SAN MATEO COUNTY YOUTH SERVICES CENTER

Prevenir Abuso y Asalto Sexual



## PROBATION DEPARTMENT COUNTY OF SAN MATEO John T. Keene, Chief Probation Officer

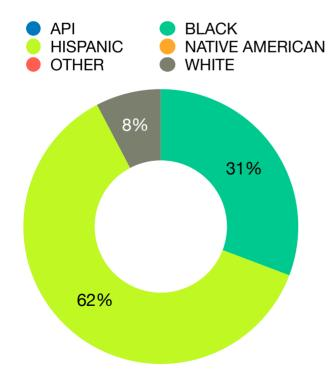
## Comprension del aviso de Orientacion Juvenil

Por favor lea y firme lo siguente:	
Yo(Nombre escrito del menor)	,recibi el manual de Centro de Servicios de Juventud
(Youth Services Center -YSC) el(Fe abuso y acoso sexual. Tengo entendido c	qual incluye material de orientacion sobre el echa) que hay una politica de cero tolerancia sobre el abuso y
acoso sexual. Tambien entiendo como re	eportar el abuso y acoso sexual. Me han alentado a
hacer preguntas sobre los materiales que	se encuentran en el manual de el YSC. Le dire a
personal si tengo problemas de lectura, co	omprension o si Ingles no es mi lengua materna para
que me puedan proporcionar ayuda.	
Firma del menor:	
Staff Responsible for Training:	
Date:	

## Monthly Demographics August 2021 - Population 13

Race	Age	Male	Female	City of Residence	Zip Code
Hispanic	17		1	San Mateo	94401
Black	16	1		Daly City	94014
Hispanic	16	1		San Mateo	94401
Hispanic	14	1		East Palo Alto	94303
Hispanic	18	1		San Bruno	94066
White	14	1		Sacramento	95827
Black	18	1		San Francisco	94115
Hispanic	17	1		East Palo Alto	94303
Black	16	1		San Mateo	94401
Black	17	1		Pacifica	94044
Hispanic	16	1		Menlo Park	94025
Hispanic	16	1		San Mateo	94403
Hispanic	16	1		Redwood City	94063
	16	12	1		

City	Youth	%
Daly City	1	7.69
East Palo Alto	2	15.38
Menlo Park	1	7.69
Pacifica	1	7,69
Redwood City	1	7.69
San Bruno	1	7.69
San Mateo	4	30.77
San Francisco	1	7.69
Sacramento	1	7.69
Total	13	99.97



## Race

API	В	Н	NA	0	W	
0	4	8	0	0	1	13

## Key

API = Asian Pacific Islander

B = Black

H = Hispanic

NA = Native American

O = Other

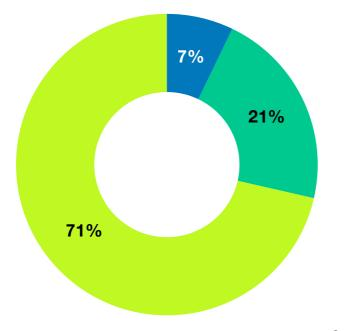
## Monthly Demographics September 2021 Population

## September 2021 - Population 14

Race	Age	Male	Female	City of Residence	Zip Code
Black	17	1		San Mateo	94044
Black	18	1		San Francisco	94115
Black	16	1		San Mateo	94401
Hispanic	17		1	San Mateo	94401
Hispanic	17	1		East Palo Alto	94303
Hispanic	16	1		San Mateo	94401
Hispanic	17	1		Menlo Park	94025
Hispanic	19	1		Daly City	94014
Hispanic	16	1		San Mateo	94403
Hispanic	18	1		San Bruno	94066
Hispanic	16	1		Redwood City	94063
Hispanic	14	1		East Palo Alto	94303
Hispanic	16	1		Redwood City	94063
Pacific Islander	16	1		East Palo Alto	94303
	17	13	1		

City	Youth	%
Daly City	1	7.14
East Palo Alto	3	21.43
Menlo Park	1	7.14
Redwood City	2	14.29
San Bruno	1	7.14
San Mateo	5	35.71
San Francisco	1	7.14
Total	14	99.99





## Race

API	В	Н	N	0	W	
1	3	10	0	0	0	14

## Key

API = Asian Pacific Islander

B = Black

H = Hispanic

NA = Native American

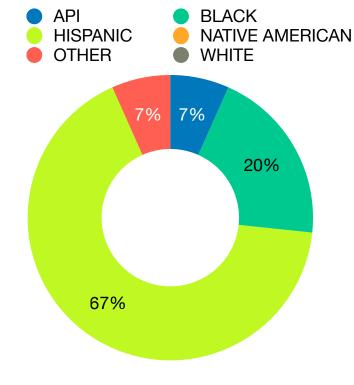
O = Other

# **Monthly Demographics October 2021- Population 15**

Race	Age	Male	Female	City of Residence	Zip Code
Black	17	1		Pacifica	94044
Black	18	1		San Francisco	94115
Black	16	1		San Mateo	94401
Hispanic	17	1		East Palo Alto	94303
Hispanic	16	1		San Mateo	94401
Hispanic	17	1		Menlo Park	94025
Hispanic	16	1		San Mateo	94403
Hispanic	18	1		San Bruno	94066
Hispanic	16	1		Redwood City	94063
Hispanic	15	1		East Palo Alto	94303
Hispanic	16	1		Redwood City	94063
Hispanic	14	1		Redwood City	94061
Hispanic	17	1		Redwood City	94061
Pacific Islander	16	1		East Palo Alto	94303
Other	16	1		Sacramento	95965
	17	15	0		

City	Youth	%
East Palo Alto	3	20
Menlo Park	1	6.67
Pacifica	1	6.67
Redwood City	4	26.67
San Bruno	1	6.67
San Mateo	3	20
San Francisco	1	6.67
Sacramento	1	6.67
Total	15	100.02

## Race



API	В	Н	N	0	W	
1	3	10	0	1	0	15

## Key

API = Asian Pacific Islander

B = Black

H = Hispanic

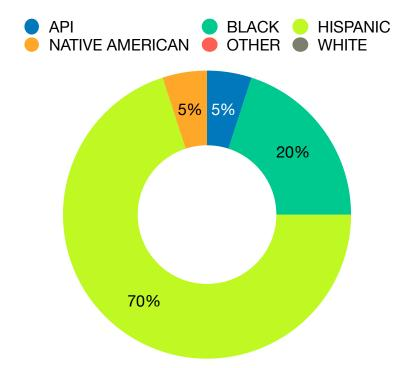
NA = Native American

O = Other

# **Monthly Demographics November 2021 - Population 20**

Race	Age	Male	Female	City of Residence	Zip Code
Native American	17	1		Redwood City	94063
Black	17	1		Pacifica	94044
Black	18	1		San Francisco	94115
Black	16	1		San Mateo	94401
Black	17	1		Redwood City	94061
Hispanic	17	1		East Palo Alto	94303
Hispanic	17	1		San Mateo	94401
Hispanic	17	1		Menlo Park	94025
Hispanic	16	1		San Mateo	94403
Hispanic	18	1		San Bruno	94066
Hispanic	15	1		East Palo Alto	94303
Hispanic	17	1		Redwood City	94063
Hispanic	14	1		Redwood City	94061
Hispanic	17	1		Redwood City	94061
Hispanic	17	1		South San Francisco	94080
Hispanic	17	1		Mountain View	94040
Hispanic	17	1		East Palo Alto	94303
Hispanic	14	1		San Bruno	94066
Hispanic	17	1		Sacramento	95822
Pacific Islander	16	1		East Palo Alto	94303
	17	20	0		

City	Youth	%
East Palo Alto	4	20
Menlo Park	1	5
Mountain View	1	5
Pacifica	1	5
Redwood City	5	25
San Bruno	2	10
San Mateo	3	15
San Francisco	1	5
Sacramento	1	5
South San Francisco	1	5
Total	20	100



## Race

API	В	Н	NA	0	W	
1	4	14	1	0	0	20

## Key

API = Asian Pacific Islander

B = Black

H = Hispanic

NA = Native American

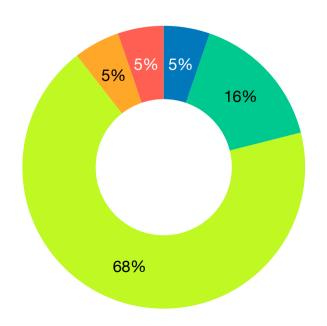
O = Other

# Monthly Demographics December 2021 - Population 19

Race	Age	Male	Female	City of Residence	Zip Code
Native American	17	1		Redwood City	94063
Black	17	1		Pacifica	94044
Black	18	1		San Francisco	94115
Black	15	1		Hayward	94541
Hispanic	17	1		East Palo Alto	94303
Hispanic	17	1		San Mateo	94401
Hispanic	17	1		Menlo Park	94025
Hispanic	16	1		San Mateo	94403
Hispanic	18	1		San Bruno	94066
Hispanic	15	1		East Palo Alto	94303
Hispanic	17	1		Redwood City	94063
Hispanic	14	1		Redwood City	94061
Hispanic	17	1		Redwood City	94061
Hispanic	17	1		Mountain View	94040
Hispanic	14	1		San Bruno	94066
Hispanic	17	1		Sacramento	95822
Hispanic		1		Redwood City	94061
Pacific Islander	17	1		East Palo Alto	94303
Other	19	1		Daly City	94015
	17	19	0		

City	Youth	%
Daly City	1	5.26
East Palo Alto	3	15.79
Hayward	1	5.26
Menlo Park	1	5.26
Mountain View	1	5.26
Pacifica	1	5.26
Redwood City	5	26.32
San Bruno	2	10.53
San Mateo	2	10.53
San Francisco	1	5.26
Sacramento	1	5.26
Total	19	99.99





## Race

API	В	Н	NA	0	W	
1	3	13	1	1	0	19

## Key

API = Asian Pacific Islander

B = Black

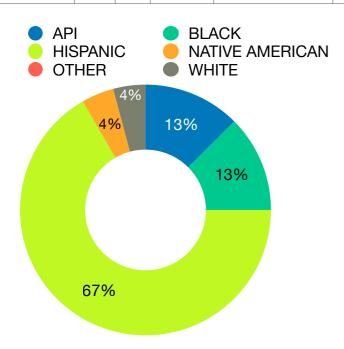
H = Hispanic

NA = Native American

O = Other

# **Monthly Demographics January 2022 - Population 24**

Race	Age	Ma le	Female	City of Residence	Zip Code
Native American	17	1		Redwood City	94063
Black	18	1		Pacifica	94044
Black	18	1		San Francisco	94115
Black	16	1		Hayward	94541
Hispanic	17	1		East Palo Alto	94303
Hispanic	17	1		San Mateo	94401
Hispanic	17	1		Menlo Park	94025
Hispanic	16	1		San Mateo	94403
Hispanic	19	1		San Bruno	94066
Hispanic	15	1		East Palo Alto	94303
Hispanic	17	1		Redwood City	94063
Hispanic	14	1		Redwood City	94061
Hispanic	17	1		Redwood City	94061
Hispanic	17	1		Mountain View	94040
Hispanic	14	1		San Bruno	94066
Hispanic	18	1		Redwood City	94061
Pacific Islander	16	1		East Palo Alto	94303
Hispanic	19	1		Redwood City	94061
Asian	16	1		Vacaville	95687
Pacific Islander	16	1		San Bruno	94066
Hispanic	19	1		San Mateo	94401
Hispanic	16	1		San Mateo	94401
Hispanic	17		1	Redwood City	94061
White	16	1		San Bruno	94066
	17	23	1		



City	Youth	%
Antioch	1	4.16
East Palo Alto	2	8.33
Hayward	1	4.16
Menlo Park	1	4.16
Mountain View	1	4.16
Pacifica	1	4.16
Redwood City	7	29.12
San Bruno	4	16.67
San Mateo	4	16.67
San Francisco	1	4.16
Vacaville	1	4.16
Total	24	99.91

## Race

API	В	Н	NA	0	W	
3	3	16	1	0	1	24

## Key

API = Asian Pacific Islander

B = Black

H = Hispanic

NA = Native American

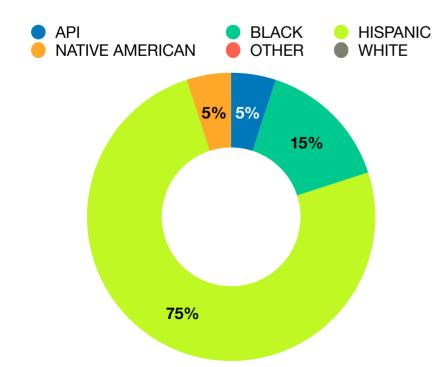
O = Other

# **Monthly Demographics February 2022 - Population 20**

Race	Age	Male	Female	City of Residence	Zip Code
Native American	17	1		Redwood City	94063
Black	18	1		Pacifica	94044
Black	18	1		San Francisco	94115
Hispanic	17	1		San Mateo	94401
Hispanic	17	1		Menlo Park	94025
Hispanic	16	1		San Mateo	94403
Hispanic	15	1		East Palo Alto	94303
Hispanic	17	1		Redwood City	94063
Hispanic	14	1		Redwood City	94061
Hispanic	17	1		Redwood City	94061
Hispanic	17	1		Mountain View	94040
Hispanic	14	1		San Bruno	94066
Hispanic	18	1		Redwood City	94061
Pacific Islander	16	1		East Palo Alto	94303
Hispanic	16	1		San Mateo	94401
Hispanic	17	1		Redwood City	94063
Black	16	1		Antioch	94509
Hispanic	17	1		Redwood City	94063
Hispanic	17		1	San Mateo	94403
Hispanic	19	1		San Bruno	94066
	17	19	1		

City	Youth	%
Antioch	1	5
East Palo Alto	2	10
Menlo Park	1	5
Mountain View	1	5
Pacifica	1	5
Redwood City	7	35
San Bruno	2	10
San Mateo	4	20
San Francisco	1	5
Total	20	100

## Race



API	В	Н	NA	0	W	
1	3	15	1	0	0	20

## Key

API = Asian Pacific Islander

B = Black

H = Hispanic

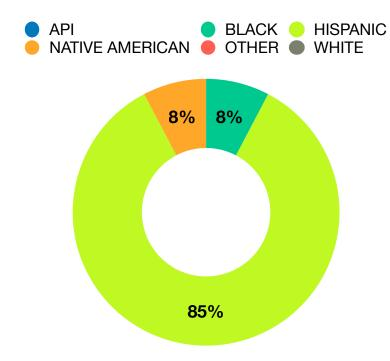
NA = Native American

O = Other

## Monthly Demographics March 2022 - Population 13

Race	Age	Male	Female	City of Residence	Zip Code
Native American	18	1		Redwood City	94063
Black	18	1		San Francisco	94115
Hispanic	17	1		San Mateo	94401
Hispanic	17	1		Menlo Park	94025
Hispanic	15	1		East Palo Alto	94303
Hispanic	17	1		Redwood City	94061
Hispanic	17	1		Mountain View	94040
Hispanic	14	1		San Bruno	94066
Hispanic	18	1		Redwood City	94061
Hispanic	16	1		San Mateo	94401
Hispanic	17	1		San Mateo	94401
Hispanic	17		1	East Palo Alto	94403
Hispanic	17	1		East Palo Alto	94303
	17	12	1		

City	Youth	%
East Palo Alto	3	23.08
Menlo Park	1	7.69
Mountain View	1	7.69
Redwood City	3	23.09
San Bruno	1	7.69
San Mateo	3	23.09
San Francisco	1	7.69
Total	13	100.02



## Race

API	В	Н	NA	0	W	
0	1	11	1	0	0	13

## Key

API = Asian Pacific Islander

B = Black

H = Hispanic

NA = Native American

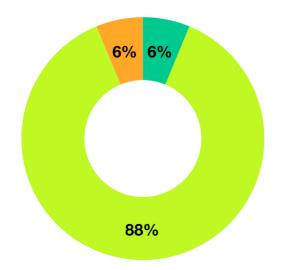
O = Other

# **Monthly Demographics April 2022 - Population 16**

Race	Age	Male	Female	City of Residence	Zip Code
Native American	18	1		Redwood City	94063
Hispanic	17	1		San Mateo	94401
Hispanic	17	1		Menlo Park	94025
Hispanic	15	1		East Palo Alto	94303
Hispanic	17	1		Redwood City	94061
Hispanic	18	1		Mountain View	94040
Hispanic	14	1		San Bruno	94066
Hispanic	18	1		Redwood City	94061
Hispanic	17	1		San Mateo	94401
*Hispanic	17	1		San Mateo	94401
Black	16	1		*Pittsburg/S.F.	94565
Hispanic	17		1	San Mateo	94404
Hispanic	17	1		Belmont	94002
Hispanic	16	1		South San Francisco	94080
Hispanic	16	1		San Bruno	94066
Hispanic	16	1		San Mateo	94401
	17	15	1		

City	Youth	%
Belmont	1	6.25
East Palo Alto	1	6.25
Menlo Park	1	6.25
Mountain View	1	6.25
Redwood City	3	18.75
San Bruno	2	12.50
San Mateo	5	31.25
*San Francisco	1	6.25
South San Francisco	1	6.25
Total	16	100





## **Race**

API	В	Н	NA	0	W	
0	1	14	1	0	0	16

## Key

API = Asian Pacific Islander

B = Black

H = Hispanic

NA = Native American

O = Other

## Monthly Demographics

## May 2022- Population 21

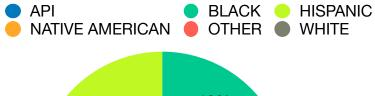
Race	Age	M	Fem	City	Zip Code
Hispani	17	1		San Mateo	94401
Hispani	17	1		Menlo Park	94025
Hispani	15	1		East Palo	94303
Hispani	17	1		Redwood	94061
Hispani	18	1		Mountain	94040
Hispani	14	1		San Bruno	94066
Hispani	18	1		Redwood	94061
Hispani	17	1		San Mateo	94401
*Hispani	17	1		San Mateo	94401
Black	16	1		Pittsburg/	94565
Hispani	17	1		San Mateo	94404
Hispani	17	1		Belmont	94002
*Hispani	16	1		San Bruno	94066
Hispani	16	1		San Mateo	94401
Black	13	1		San	94105
Hispani	17	1		Oakland	94603
Hispani	16	1		San	94134
Hispani	15	1		San Mateo	94401
Hispani	17	1		Redwood	94063
Black	15	1		San	94124
Black	14	1		Stockton	95206
	16	21	0		

City	Youth	%	
Belmont	1	4.76	
East Palo Alto	1	4.76	
Menlo Park	1	4.76	
Mountain View	1	4.76	
Oakland	1	4.76	
Redwood City	3	14.29	
San Bruno	2	9.52	
San Mateo	6	28.57	
*San Francisco	4	19.05	
Stockton	1	4.76	
Total	21	99.99	

## Race

API	В	Н	NA	0	W	
0	4	17	0	0	0	21

API = Asian Pacific Islander



**81%** 

## 19%

NA = Native American

O = Other

B = Black

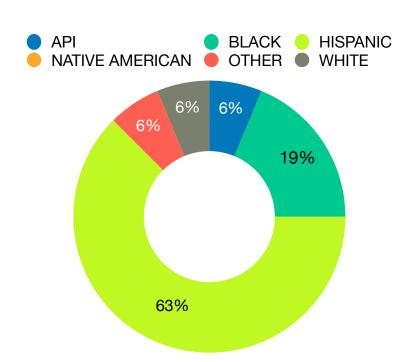
H = Hispanic

Key

# Monthly Demographics June 2022 - Population 16

Race	Age	Male	Female	City of Residence	Zip
Hispanic	17	1		San Mateo	94401
Hispanic	17	1		Menlo Park	94025
Hispanic	17	1		Redwood City	94061
Hispanic	18	1		Mountain View	94040
Hispanic	14	1		San Bruno	94066
Hispanic	18	1		Redwood City	94061
Black	16	1		Pittsburg/S.F.	94565
Hispanic	16	1		San Mateo	94401
Black	13	1		San Francisco	94105
Black	15	1		San Francisco	94124
Other	16		1	San Bruno	94066
Hispanic	15	1		San Bruno	94303
Hispanic	18	1		San Mateo	94404
Pacific Islander	15	1		Palo Alto	94306
Hispanic	14	1		San Francisco	94105
White	16	1		San Mateo	94404
Total	16	15	1		

City	Youth	%
Menlo Park	1	6.25
Mountain View	1	6.25
Palo Alto	1	6.25
Redwood City	2	12.50
San Bruno	3	18.75
San Mateo	4	25
San Francisco	4	25
Total	16	100



## **Race**

API	В	Н	NA	0	W	
1	3	10	0	1	1	16

## Key

API = Asian Pacific Islander

B = Black

H = Hispanic

NA = Native American

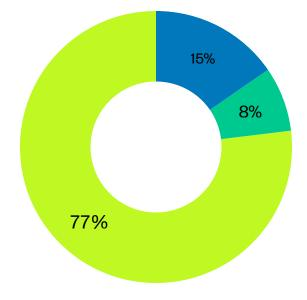
O = Other

# **Monthly Demographics** July 2022 - Population 13

Race	Age	Mal	Femal	City	Zip Code
Hispanic	17	1		San Mateo	94401
Hispanic	17	1		Menlo Park	94025
Hispanic	17	1		Redwood City	94061
Hispanic	18	1		Mountain View	94040
Hispanic	14	1		San Bruno	94066
Hispanic	18	1		Redwood City	94061
Hispanic	17	1		San Mateo	94401
Black	15	1		San Francisco	94124
Hispanic	15	1		East Palo Alto	94303
Pacific Islander	15	1		Palo Alto	94306
Hispanic	17	1		Redwood City	94063
Asian	14	1		Daly City	94015
Hispanic	17	1		South San Francisco	94080
	16	13	0		

City	Youth	%
Daly City	1	7.69
East Palo Alto	1	7.69
Menlo Park	1	7.69
Mountain View	1	7.69
Palo Alto	1	7.69
Redwood City	3	23.06
San Bruno	1	7.69
San Mateo	2	15.38
San Francisco	1	7.69
South San Francisco	1	7.69
Total	13	





API	В	Н	NA	0	W	
2	1	10	0	0	0	13

Race

# Key

API = Asian Pacific Islander

B = Black

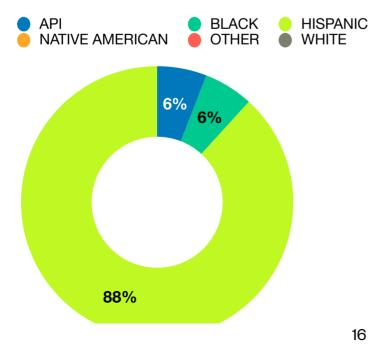
H = Hispanic

NA = Native American

O = Other

# **Monthly Demographics** August 2022 - Population 17

Race	Age	Male	Female	City	Zip Code
Hispanic	17	1		San Mateo	94401
Hispanic	17	1		Menlo Park	94025
Unknown	18	1		San Mateo	94401
Hispanic	15	1		East Palo Alto	94303
Hispanic	16	1		East Palo Alto	94303
Hispanic	17	1		San Mateo	94401
Hispanic	15	1		Redwood City	94063
Hispanic	17	1		Redwood City	94061
Hispanic	18	1		Mountain View	94040
Hispanic	18	1		Redwood City	94061
Hispanic	17	1		San Mateo	94401
Hispanic	17	1		Redwood City	94063
Hispanic	18		1	Concord	94520
Hispanic	16	1		San Mateo	94401
*Black	14	1		Moss Beach	94038
Pacific Islander	15	1		Palo Alto	94306
Hispanic	16	1		San Mateo	94401
Total/Avg:	17	16	1		



City	Youth	%
Concord	1	5.88
East Palo Alto	2	11.76
Menlo Park	1	5.88
Moss Beach	1	5.88
Mountain View	1	5.88
Palo Alto	1	5.88
Redwood City	4	23,53
San Mateo	6	35.28
Total	17	

## Race

API	В	Н	N	0	W
1	1	15	0	0	0

# Key

API = Asian Pacific Islander

B = Black

H = Hispanic

NA = Native American

O = Other

# **Annual Demographics August 2021 - August 2022**

# Based on population data from the last day of each month.

	08/21	9/21	10/21	11/21	12/21	01/22	02/22	03/22	04/22	05/22	06/22	07/22	08/22	Total	Average
Population	13	14	15	20	19	24	20	13	16	21	16	13	17	221	32
Male	11	13	15	20	19	23	18	12	15	21	15	13	16	211	16
Female	1	1	0	0	0	1	1	1	1	0	1	0	1	8	1
Age	16	17	17	17	17	17	17	17	17	16	16	16	17	_	17
City #1	San Mateo	San Mateo	Redwood City	Redwood City	Redwood City	Redwood City	Redwood City	Redwood City	San Mateo	San Mateo	San Mateo	Redwood City	San Mateo	Redwood City	
City #2	East Palo Alto	East Palo Alto	East Palo Alto	East Palo Alto	East Palo Alto	San Bruno	San Mateo	East Palo Alto	Redwood City	San Francisco	San Francisco	San Mateo	Redwood City	East Palo Alto	
City #3	N/A	Redwood City	San Mateo	San Mateo	San Mateo/ San Bruno	San Mateo	San Bruno/ East Palo Alto	San Mateo	San Bruno	Redwood City	Redwood City	N/A	East Palo Alto	San Mateo	

# **Racial Demographics**

DATE	API	В	Н	NA	0	W	
Total	12	34	163	6	3	3	221
Aug 21	12	4	8	0	0	1	25
Sep 21	1	3	10	0	0	0	14
Oct 21	1	3	10	0	1	0	15
Nov 21	1	4	14	1	0	0	20
Dec 21	1	3	13	1	1	0	19
Jan 22	3	3	16	1	0	1	24
Feb 22	1	3	15	1	0	0	20
Mar 22	0	1	11	1	0	0	13
Apr 22	0	1	14	1	0	0	16
May 22	0	4	17	0	0	0	21
Jun 22	1	3	10	0	1	1	16
Jul 22	2	1	10	0	0	0	13
Aug 22	1	1	15	0	0	0	17

# Key

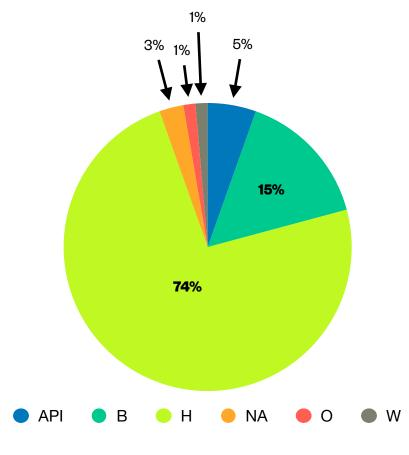
API = Asian Pacific Islander

B = Black

H = Hispanic

NA = Native American

O = Other



# Relationship of Childhood Abuse and Household Dysfunction to Many of the **Leading Causes of Death in Adults**

# The Adverse Childhood Experiences (ACE) Study

Vincent J. Felitti, MD, FACP, Robert F. Anda, MD, MS, Dale Nordenberg, MD, David F. Williamson, MS, PhD, Alison M. Spitz, MS, MPH, Valerie Edwards, BA, Mary P. Koss, PhD, James S. Marks, MD, MPH

#### **Background:**

The relationship of health risk behavior and disease in adulthood to the breadth of exposure to childhood emotional, physical, or sexual abuse, and household dysfunction during childhood has not previously been described.

#### **Methods:**

A questionnaire about adverse childhood experiences was mailed to 13,494 adults who had completed a standardized medical evaluation at a large HMO; 9,508 (70.5%) responded. Seven categories of adverse childhood experiences were studied: psychological, physical, or sexual abuse; violence against mother; or living with household members who were substance abusers, mentally ill or suicidal, or ever imprisoned. The number of categories of these adverse childhood experiences was then compared to measures of adult risk behavior, health status, and disease. Logistic regression was used to adjust for effects of demographic factors on the association between the cumulative number of categories of childhood exposures (range: 0-7) and risk factors for the leading causes of death in adult

#### **Results:**

More than half of respondents reported at least one, and one-fourth reported  $\geq 2$ categories of childhood exposures. We found a graded relationship between the number of categories of childhood exposure and each of the adult health risk behaviors and diseases that were studied (P < .001). Persons who had experienced four or more categories of childhood exposure, compared to those who had experienced none, had 4to 12-fold increased health risks for alcoholism, drug abuse, depression, and suicide attempt; a 2- to 4-fold increase in smoking, poor self-rated health, ≥50 sexual intercourse partners, and sexually transmitted disease; and a 1.4- to 1.6-fold increase in physical inactivity and severe obesity. The number of categories of adverse childhood exposures showed a graded relationship to the presence of adult diseases including ischemic heart disease, cancer, chronic lung disease, skeletal fractures, and liver disease. The seven categories of adverse childhood experiences were strongly interrelated and persons with multiple categories of childhood exposure were likely to have multiple health risk factors later in life.

#### **Conclusions:**

We found a strong graded relationship between the breadth of exposure to abuse or household dysfunction during childhood and multiple risk factors for several of the leading causes of death in adults.

Medical Subject Headings (MeSH): child abuse, sexual, domestic violence, spouse abuse, children of impaired parents, substance abuse, alcoholism, smoking, obesity, physical activity, depression, suicide, sexual behavior, sexually transmitted diseases, chronic obstructive pulmonary disease, ischemic heart disease. (Am J Prev Med 1998;14:245–258) © 1998 American Journal of Preventive Medicine

Department of Preventive Medicine, Southern California Permanente Medical Group (Kaiser Permanente), (Felitti) San Diego, California 92111. National Center for Chronic Disease Prevention and Health Promotion, Centers for Disease Control and Prevention, (Anda, Williamson, Spitz, Edwards, Marks) Atlanta, Georgia 30333. Department of Pediatrics, Emory University School Medicine, (Nordenberg) Atlanta, Georgia 30333. Department of Family and Community Medicine, University of Arizona Health Sciences Center, (Koss) Tucson, Arizona 85727.

Address correspondence to: Vincent J. Felitti, MD, Kaiser Permanente, Department of Preventive Medicine, 7060 Clairemont Mesa Boulevard, San Diego, California 92111.

#### Introduction

nly recently have medical investigators in primary care settings begun to examine associations between childhood abuse and adult health risk behaviors and disease. 1-5 These associations are important because it is now clear that the leading causes of morbidity and mortality in the United States<sup>6</sup> are related to health behaviors and lifestyle factors; these factors have been called the "actual" causes of

death.<sup>7</sup> Insofar as abuse and other potentially damaging childhood experiences contribute to the development of these risk factors, then these childhood exposures should be recognized as the basic causes of morbidity and mortality in adult life.

Although sociologists and psychologists have published numerous articles about the frequency<sup>8-12</sup> and long-term consequenc-

es<sup>13-15</sup> of childhood abuse, understanding their relevance to adult medical problems is rudimentary. Furthermore, medical research in this field has limited relevance to most primary care physicians because it is focused on adolescent health, 16-20 mental health in adults,<sup>20</sup> or on symptoms among patients in specialty clinics. 22,23 Studies of the long-term effects of childhood abuse have usually examined single types of abuse, particularly sexual abuse, and few have assessed the impact of more than one type of abuse.<sup>5,24-28</sup> Conditions such as drug abuse, spousal violence, and criminal activity in the household may co-occur with specific forms of abuse that involve children. Without measuring these household factors as well, long-term influence might be wrongly attributed solely to single types of abuse and the cumulative influence of multiple categories of adverse childhood experiences would not be assessed. To our knowledge, the relationship of adult health risk behaviors, health status, and disease states to childhood abuse and household dysfunction<sup>29-35</sup> has not been described.

We undertook the Adverse Childhood Experiences (ACE) Study in a primary care setting to describe the long-term relationship of childhood experiences to important medical and public health problems. The ACE Study is assessing, retrospectively and prospectively, the long-term impact of abuse and household dysfunction during childhood on the following outcomes in adults: disease risk factors and incidence, quality of life, health care utilization, and mortality. In this initial paper we use baseline data from the study to provide an overview of the prevalence and interrelation of exposures to childhood abuse and household dysfunction. We then describe the relationship between the number of categories of these deleterious childhood exposures and risk factors and those diseases that

underlie many of the leading causes of death in adults.6,7,36,37

#### Methods **Study Setting**

See

related

**Commentary** 

on pages 354,

356, 361.

The ACE Study is based at Kaiser Permanente's San Diego Health Appraisal Clinic. More than 45,000 adults undergo standardized examinations there each year, making this clinic one of the nation's largest free-

standing medical evaluation centers. All enrollees in the Kaiser Health Plan in San Diego are advised through sales literature about the services (free for members) at the clinic; after enrollment, members are advised again of its availability through newmember literature. Most members obtain appointments by self-referral; 20% are re-

ferred by their health care provider. A recent review of membership and utilization records among Kaiser members in San Diego continuously enrolled between 1992 and 1995 showed that 81% of those 25 years and older had been evaluated in the Health Appraisal Clinic.

Health appraisals include completion of a standardized medical questionnaire that requests demographic and biopsychosocial information, review of organ systems, previous medical diagnoses, and family medical history. A health care provider completes the medical history, performs a physical examination, and reviews the results of laboratory tests with the patient.

#### **Survey Methods**

The ACE Study protocol was approved by the Institutional Review Boards of the Southern California Permanente Medical Group (Kaiser Permanente), the Emory University School of Medicine, and the Office of Protection from Research Risks, National Institutes of Health. All 13,494 Kaiser Health Plan members who completed standardized medical evaluations at the Health Appraisal Clinic between August-November of 1995 and January-March of 1996 were eligible to participate in the ACE Study. Those seen at the clinic during December were not included because survey response rates are known to be lower during the holiday period.<sup>38</sup>

In the week after visiting the clinic, and hence having their standardized medical history already completed, members were mailed the ACE Study questionnaire that included questions about childhood abuse and exposure to forms of household dysfunction while growing up. After second mailings of the questionnaire to persons who did not respond to the first mailing, the response rate for the survey was 70.5% (9,508/13,494).

#### **Survey Wave I--complete** 71% response (9,508/13,494)\* **Mortality** All medical evaluations abstracted **National Death Index** Follow-up **Morbidity Hospital Discharge** (Cohort n=19,000) **Outpatient Visits** Survey Wave II-completed, **Emergency Room Visits** n=15,000 under evaluation **Pharmacy Utilization** All medical evaluations abstracted

Figure 1. ACE Study design. \*After exclusions, 59.7% of the original wave I sample (8,056/13,494) were included in this analysis.

A second survey wave of approximately the same number of patients as the first wave was conducted between June and October of 1997. The data for the second survey wave is currently being compiled for analysis. The methods for the second mail survey wave were identical to the first survey wave as described above. The second wave was done to enhance the precision of future detailed analyses on special topics and to reduce the time necessary to obtain precise statistics on follow-up health events. An overview of the total ACE Study design is provided in Figure 1.

# Comparison of Respondents and Nonrespondents

We abstracted the completed medical evaluation for every person eligible for the study; this included their medical history, laboratory results, and physical findings. Respondent (n=9,508) and nonrespondent (n=3,986) groups were similar in their percentages of women (53.7% and 51.0%, respectively) and in their mean years of education (14.0 years and 13.6 years, respectively). Respondents were older than nonrespondents (means 56.1 years and 49.3 years) and more likely to be white (83.9% vs. 75.3%) although the actual magnitude of the differences was small.

Respondents and nonrespondents did not differ with regard to their self-rated health, smoking, other substance abuse, or the presence of common medical conditions such as a history of heart attack or stroke, chronic obstructive lung disease, hypertension, or diabetes, or with regard to marital status or current family, marital, or job-related problems (data not shown). The health appraisal questionnaire used in the clinic con-

tains a single question about childhood sexual abuse that reads "As a child were you ever raped or sexually molested?" Respondents were slightly more likely to answer affirmatively than nonrespondents (6.1% vs. 5.4%, respectively).

#### Questionnaire Design

We used questions from published surveys to construct the ACE Study questionnaire. Questions from the Conflicts Tactics Scale<sup>39</sup> were used to define psychological and physical abuse during childhood and to define violence against the respondent's mother. We adapted four questions from Wyatt<sup>40</sup> to define contact sexual abuse during childhood. Questions about exposure to alcohol or drug abuse during childhood were adapted from the 1988 National Health Interview Survey.<sup>41</sup> All of the questions we used in this study to determine childhood experiences were introduced with the phrase "While you were growing up during your first 18 years of life . . ."

Questions about health-related behaviors and health problems were taken from health surveys such as the Behavioral Risk Factor Surveys<sup>42</sup> and the Third National Health and Nutrition Examination Survey,<sup>43</sup> both of which are directed by the Centers for Disease Control and Prevention. Questions about depression came from the Diagnostic Interview Schedule of the National Institute of Mental Health (NIMH).<sup>44</sup> Other information for this analysis such as disease history was obtained from the standardized questionnaire used in the Health Appraisal Clinic. (A copy of the questionnaires used in this study may be found at www.elsevier. com/locate/amepre.)

Table 1. Prevalence of childhood exposure to abuse and household dysfunction

Category of childhood exposure <sup>a</sup>	Prevalence (%)	Prevalence (%)
Abuse by category		
Psychological		11.1
(Did a parent or other adult in the household)		
Often or very often swear at, insult, or put you down?	10.0	
Often or very often act in a way that made you afraid that	4.8	
you would be physically hurt?		
Physical		10.8
(Did a parent or other adult in the household)		
Often or very often push, grab, shove, or slap you?	4.9	
Often or very often hit you so hard that you had marks or	9.6	
were injured?		
Sexual		22.0
(Did an adult or person at least 5 years older ever)		
Touch or fondle you in a sexual way?	19.3	
Have you touch their body in a sexual way?	8.7	
Attempt oral, anal, or vaginal intercourse with you?	8.9	
Actually have oral, anal, or vaginal intercourse with you?	6.9	
Household dysfunction by category		
Substance abuse		25.6
Live with anyone who was a problem drinker or alcoholic?	23.5	
Live with anyone who used street drugs?	4.9	
Mental illness		18.8
Was a household member depressed or mentally ill?	17.5	
Did a household member attempt suicide?	4.0	
Mother treated violently		12.5
Was your mother (or stepmother)		
Sometimes, often, or very often pushed, grabbed, slapped, or had something thrown at her?	11.9	
Sometimes, often, or very often kicked, bitten, hit with a fist, or hit with something hard?	6.3	
Ever repeatedly hit over at least a few minutes?	6.6	
Ever threatened with, or hurt by, a knife or gun?	3.0	
Criminal behavior in household		
Did a household member go to prison?	3.4	3.4
	Any category reported	52.1%

<sup>&</sup>lt;sup>a</sup>An exposure to one or more items listed under the set of questions for each category.

#### **Defining Childhood Exposures**

We used three categories of childhood abuse: psychological abuse (2 questions), physical abuse (2 questions), or contact sexual abuse (4 questions). There were four categories of exposure to household dysfunction during childhood: exposure to substance abuse (defined by 2 questions), mental illness (2 questions), violent treatment of mother or stepmother (4 questions), and criminal behavior (1 question) in the household. Respondents were defined as exposed to a category if they responded "yes" to 1 or more of the questions in that category. The prevalence of positive responses to the individual questions and the category prevalences are shown in Table 1.

We used these 7 categories of childhood exposures to abuse and household dysfunction for our analysis. The measure of childhood exposure that we used was simply the sum of the categories with an exposure; thus the possible number of exposures ranged from 0 (unexposed) to 7 (exposed to all categories).

#### Risk Factors and Disease Conditions Assessed

Using information from both the study questionnaire and the Health Appraisal Clinic's questionnaire, we chose 10 risk factors that contribute to the leading causes of morbidity and mortality in the United States. 6,7,36,37 The risk factors included smoking, severe obesity, physical inactivity, depressed mood, suicide attempts, alcoholism, any drug abuse, parenteral drug abuse, a high lifetime number of sexual partners (≥50), and a history of having a sexually transmitted disease.

We also assessed the relationship between childhood exposures and disease conditions that are among the leading causes of mortality in the United States.<sup>6</sup> The presence of these disease conditions was based upon medical histories that patients provided in response to the clinic questionnaire. We included a history of ischemic heart disease (including heart attack or use of nitroglycerin for exertional chest pain), any cancer, stroke, chronic bronchitis, or emphysema (COPD),

diabetes, hepatitis or jaundice, and any skeletal fractures (as a proxy for risk of unintentional injuries). We also included responses to the following question about self-rated health: "Do you consider your physical health to be excellent, very good, good, fair, or poor?" because it is strongly predictive of mortality. 45

#### **Definition of Risk Factors**

We defined severe obesity as a body mass index (kg/meter²) ≥35 based on measured height and weight; physical inactivity as no participation in recreational physical activity in the past month; and alcoholism as a "Yes" response to the question "Have you ever considered yourself to be an alcoholic?" The other risk factors that we assessed are self-explanatory.

#### **Exclusions from Analysis**

Of the 9,508 survey respondents, we excluded 51 (0.5%) whose race was unstated and 34 (0.4%) whose educational attainment was not reported. We also excluded persons who did not respond to certain questions about adverse childhood experiences. This involved the following exclusions: 125 (1.3%) for household substance abuse, 181 (1.9%) for mental illness in the home, 148 (1.6%) for violence against mother, 7 (0.1%) for imprisonment of a household member, 109 (1.1%) for childhood psychological abuse, 44 (0.5%) for childhood physical abuse, and 753 (7.9%) for childhood sexual abuse. After these exclusions, 8,056 of the original 9,508 survey respondents (59.7% of the original sample of 13,494) remained and were included in the analysis. Procedures for insuring that the findings based on complete data were generalizable to the entire sample are described below.

The mean age of the 8,506 persons included in this analysis was 56.1 years (range: 19–92 years); 52.1% were women; 79.4% were white. Forty-three percent had graduated from college; only 6.0% had not graduated from high school.

#### **Statistical Analysis**

We used the Statistical Analysis System (SAS)<sup>46</sup> for our analyses. We used the direct method to age-adjust the prevalence estimates. Logistic regression analysis was employed to adjust for the potential confounding effects of age, sex, race, and educational attainment on the relationship between the number of childhood exposures and health problems.

To test for a dose-response relationship to health problems, we entered the number of childhood exposures as a single ordinal variable (0, 1, 2, 3, 4, 5, 6, 7) into a separate logistic regression model for each risk factor or disease condition.

#### Assessing the Possible Influence of Exclusions

To determine whether our results were influenced by excluding persons with incomplete information on any of the categories of childhood exposure, we performed a separate sensitivity analysis in which we included all persons with complete demographic information but assumed that persons with missing information for a category of childhood exposure did not have an exposure in that category.

#### Results

#### **Adverse Childhood Exposures**

The level of positive responses for the 17 questions included in the seven categories of childhood exposure ranged from 3.0% for a respondent's mother (or stepmother) having been threatened with or hurt by a gun or knife to 23.5% for having lived with a problem drinker or alcoholic (Table 1). The most prevalent of the 7 categories of childhood exposure was substance abuse in the household (25.6%); the least prevalent exposure category was evidence of criminal behavior in the household (3.4%). More than half of respondents (52%) experienced  $\geq 1$  category of adverse childhood exposure; 6.2% reported  $\geq 4$  exposures.

### Relationships between Categories of Childhood Exposure

The probability that persons who were exposed to any single category of exposure were also exposed to another category is shown in Table 2. The relationship between single categories of exposure was significant for all comparisons (P < .001; chi-square). For persons reporting any single category of exposure, the probability of exposure to any additional category ranged from 65%–93% (median: 80%); similarly, the probability of  $\geq 2$  additional exposures ranged from 40%–74% (median: 54.5%).

The number of categories of childhood exposures by demographic characteristics is shown in Table 3. Statistically, significantly fewer categories of exposure were found among older persons, white or Asian persons, and college graduates (P < .001). Because age is associated with both the childhood exposures as well as many of the health risk factors and disease outcomes, all prevalence estimates in the tables are adjusted for age.

## Relationship between Childhood Exposures and Health Risk Factors

Both the prevalence and risk (adjusted odds ratio) increased for smoking, severe obesity, physical inactivity, depressed mood, and suicide attempts as the number of childhood exposures increased (Table 4). When

Relationships between categories of adverse childhood exposure અં Table

			ו בובבווו	nacoder (a/)	recent (70) maposed to tanounce energical	arcgory				
First Category of Childhood Exposure	Sample Size*	Psychological Abuse	Physical Abuse	Sexual Abuse	Substance Abuse	Mental Illness	Treated Violently	Imprisoned Member	Any One Additional Category	Any Two Additional Categories
Childhood Abuse:										
Psychological	868	1	52*	47	51	50	39	6	93	74
Physical abuse	874	54	1	44	45	38	35	6	98	64
Sexual abuse	1770	24	22		39	31	23	9	65	41
Household dysfunction:										
Substance abuse	2064	25	19	34		34	29	~	69	40
Mental illness	1512	30	22	37	46	1	26	7	74	47
Mother treated violently	1010	34	31	41	59	38	1	10	98	62
Member imprisoned	271	29	29	40	62	42	37	1	98	64
•	median	29.5	25.4	40.5	48.5	38	32	8.5	80	54.5
	range	(22-54)	(19-52)	(34-47)	(39-62)	(31-50)	(23-39)	(6-10)	(65-93)	(40-74)
*Number exposed to first category. For example, among persons who were psychologically abused, 35% were also physically abused. More persons were a second category than would be	For exan	aple, among persons	who were psv	chologically al	bused, 52% wer	re also physical	ly abused. Mor	e persons were a s	second category	than

psychologically who Number exposed to first category. For example, among V persons with 4 categories of exposure were compared to those with none, the odds ratios ranged from 1.3 for physical inactivity to 12.2 for suicide attempts (Table 4).

Similarly, the prevalence and risk (adjusted odds ratio) of alcoholism, use of illicit drugs, injection of illicit drugs, ≥50 intercourse partners, and history of a sexually transmitted disease increased as the number of childhood exposures increased (Table 5). In comparing persons with ≥4 childhood exposures to those with none, odds ratios ranged from 2.5 for sexually transmitted diseases to 7.4 for alcoholism and 10.3 for injected drug use.

### Childhood Exposures and **Clustering of Health Risk Factors**

We found a strong relationship between the number of childhood exposures and the number of health risk factors for leading causes of death in adults (Table 6). For example, among persons with no childhood exposures, 56% had none of the 10 risk factors whereas only 14% of persons with ≥4 categories of childhood exposure had no risk factors. By contrast, only 1% of persons with no childhood exposures had four or more risk factors, whereas 7% of persons with ≥4 childhood exposures had four or more risk factors (Table 6).

## Relationship between **Childhood Exposures and Disease Conditions**

When persons with 4 or more categories of childhood exposure were compared to those with none, the odds ratios for the presence of studied disease conditions ranged from 1.6 for diabetes to 3.9 for chronic bronchitis or emphysema (Table 7). Similarly, the odds ratios for skeletal fractures, hepatitis or jaundice, and poor self-rated health were 1.6, 2.3, and 2.2, respectively (Table 8).

#### Significance of Dose-Response Relationships

In logistic regression models (which included age, gender, race, and educational attainment as covariates) we found a strong, dose-response relationship between the number of childhood exposures and each of the 10 risk factors for the leading causes of death that we studied (P < .001). We also found a significant (P < .001).05) dose-response relationship between the number of childhood exposures and the following disease conditions: ischemic heart disease, cancer, chronic bronchitis or emphysema, history of hepatitis or jaundice, skeletal fractures, and poor self-rated health. There was no statistically significant dose-response relationship for a history of stroke or diabetes.

Table 3. Prevalence of categories of adverse childhood exposures by demographic characteristics

	Sample size		Num	ber of categories	s (%) <sup>a</sup>	
Characteristic	(N)	0	1	2	3	4
Age group (years)						
19–34	807	35.4	25.4	17.2	11.0	10.9
35-49	2,063	39.3	25.1	15.6	9.1	10.9
50-64	2,577	46.5	25.2	13.9	7.9	6.6
≥65	2,610	60.0	24.5	8.9	4.2	2.4
Gender <sup>b</sup>						
Women	4,197	45.4	24.0	13.4	8.7	8.5
Men	3,859	53.7	25.8	11.6	5.0	3.9
Race <sup>b</sup>						
White	6,432	49.7	25.3	12.4	6.7	6.0
Black	385	38.8	25.7	16.3	12.3	7.0
Hispanic	431	42.9	24.9	13.7	7.4	11.2
Asian	508	66.0	19.0	9.9	3.4	1.7
Other	300	41.0	23.5	13.9	9.5	12.1
Education <sup>b</sup>						
No HS diploma	480	56.5	21.5	8.4	6.5	7.2
HS graduate	1,536	51.6	24.5	11.3	7.4	5.2
Any college	2,541	44.1	25.5	14.8	7.8	7.8
College graduate	3,499	51.4	25.1	12.1	6.1	5.3
All participants	8,056	49.5	24.9	12.5	6.9	6.2

<sup>&</sup>lt;sup>a</sup>The number of categories of exposure was simply the sum of each of the seven individual categories that were assessed (see Table 1).

#### Assessment of the Influence of Exclusions

In the sensitivity analysis where missing information for a category of childhood exposure was considered as no exposure, the direction and strength of the associations between the number of childhood exposures and the risk factors and disease conditions were nearly identical (data not shown). Thus, the results we present appear to be unaffected by our decision to exclude persons for whom information on any category of childhood exposure was incomplete.

#### **Discussion**

We found a strong dose response relationship between the breadth of exposure to abuse or household dysfunction during childhood and multiple risk factors for several of the leading causes of death in adults. Disease conditions including ischemic heart disease, cancer, chronic lung disease, skeletal fractures, and liver disease, as well as poor self-rated health also showed a graded relationship to the breadth of childhood exposures. The findings suggest that the impact of these adverse childhood experiences on adult health status is strong and cumulative.

The clear majority of patients in our study who were exposed to one category of childhood abuse or household dysfunction were also exposed to at least one other. Therefore, researchers trying to understand the long-term health implications of childhood abuse may benefit from considering a wide range of related adverse childhood exposures. Certain adult health out-

comes may be more strongly related to unique combinations or the intensity of adverse childhood exposures than to the total breadth of exposure that we used for our analysis. However, the analysis we present illustrates the need for an overview of the net effects of a *group* of complex interactions on a wide range of health risk behaviors and diseases.

Several potential limitations need to be considered when interpreting the results of this study. The data about adverse childhood experiences are based on self-report, retrospective, and can only demonstrate associations between childhood exposures and health risk behaviors, health status, and diseases in adulthood. Second, some persons with health risk behaviors or diseases may have been either more, or less, likely to report adverse childhood experiences. Each of these issues potentially limits inferences about causality. Furthermore, disease conditions could be either over- or under-reported by patients when they complete the medical questionnaire. In addition, there may be mediators of the relationship between childhood experiences and adult health status other than the risk factors we examined. For example, adverse childhood experiences may affect attitudes and behaviors toward health and health care, sensitivity to internal sensations, or physiologic functioning in brain centers and neurotransmitter systems. A more complete understanding of these issues is likely to lead to more effective ways to address the long-term health problems associated with childhood abuse and household dysfunction.

However, our estimates of the prevalence of child-

<sup>&</sup>lt;sup>b</sup>Prevalence estimates adjusted for age.

Table 4. Number of categories of adverse childhood exposure and the adjusted odds of risk factors including current smoking, severe obesity, physical inactivity, depressed mood, and suicide attempt

	Number	Sample		Adjusted	95%
	of	size	Prevalence	odds	confidence
Health problem	categories	( <b>N</b> ) <sup>a</sup>	(%) <sup>b</sup>	ratio <sup>c</sup>	interval
Current smoker <sup>d</sup>	0	3,836	6.8	1.0	Referent
	1	2,005	7.9	1.1	(0.9-1.4)
	2	1,046	10.3	1.5	(1.1-1.8)
	3	587	13.9	2.0	(1.5-2.6)
	4 or more	544	16.5	2.2	(1.7-2.9)
	Total	8,018	8.6	_	_ ′
Severe obesity <sup>d</sup>	0	3,850	5.4	1.0	Referent
$(BMI \ge 35)$	1	2,004	7.0	1.1	(0.9-1.4)
` '	2	1,041	9.5	1.4	(1.1-1.9)
	3	590	10.3	1.4	(1.0-1.9)
	4 or more	543	12.0	1.6	(1.2-2.1)
	Total	8,028	7.1		_ ′
No leisure-time	0	3,634	18.4	1.0	Referent
physical activity	1	1,917	22.8	1.2	(1.1-1.4)
1 / /	2	1,006	22.0	1.2	(1.0-1.4)
	3	559	26.6	1.4	(1.1-1.7)
	4 or more	523	26.6	1.3	(1.1-1.6)
	Total	7,639	21.0	_	_ ′
Two or more weeks of	0	3,799	14.2	1.0	Referent
depressed mood in the past year		,			
1 /	1	1,984	21.4	1.5	(1.3-1.7)
	2 3	1,036	31.5	2.4	(2.0-2.8)
	3	584	36.2	2.6	(2.1-3.2)
	4 or more	542	50.7	4.6	(3.8–5.6)
	Total	7.945	22.0		_ ′
Ever attempted suicide	0	3,852	1.2	1.0	Referent
1	1	1,997	2.4	1.8	(1.2-2.6)
	2	1,048	4.3	3.0	(2.0-4.6)
	3	587	9.5	6.6	(4.5–9.8)
	4 or more	544	18.3	12.2	(8.5-17.5)
	Total	8,028	3.5	_	` — '

<sup>&</sup>lt;sup>a</sup>Sample sizes will vary due to incomplete or missing information about health problems.

hood exposures are similar to estimates from nationally representative surveys, indicating that the experiences of our study participants are comparable to the larger population of U.S. adults. In our study, 23.5% of participants reported having grown up with an alcohol abuser; the 1988 National Health Interview Survey estimated that 18.1% of adults had lived with an alcohol abuser during childhood.<sup>41</sup> Contact sexual abuse was reported by 22% of respondents (28% of women and 16% of men) in our study. A national telephone survey of adults in 1990 using similar criteria for sexual abuse estimated that 27% of women and 16% of men had been sexually abused.<sup>12</sup>

There are several reasons to believe that our estimates of the long-term relationship between adverse childhood experiences and adult health are conservative. Longitudinal follow-up of adults whose childhood abuse was well documented has shown that their retrospective reports of childhood abuse are likely to under-

estimate actual occurrence. 47,48 Underestimates of childhood exposures would result in downwardly biased estimates of the relationships between childhood exposures and adult health risk behaviors and diseases. Another potential source of underestimation of the strength of these relationships is the lower number of childhood exposures reported by older persons in our study. This may be an artifact caused by premature mortality in persons with multiple adverse childhood exposures; the clustering of multiple risk factors among persons with multiple childhood exposures is consistent with this hypothesis. Thus, the true relationships between adverse childhood exposures and adult health risk behaviors, health status, and diseases may be even stronger than those we report.

An essential question posed by our observations is, "Exactly how are adverse childhood experiences linked to health risk behaviors and adult diseases?" The link-

<sup>&</sup>lt;sup>b</sup>Prevalence estimates are adjusted for age.

<sup>&</sup>lt;sup>c</sup>Odds ratios adjusted for age, gender, race, and educational attainment.

<sup>&</sup>lt;sup>d</sup>Indicates information recorded in the patient's chart before the study questionnaire was mailed.

**Table 5.** Number of categories of adverse childhood exposure and the prevalence and risk (adjusted odds ratio) of health risk factors including alcohol or drug abuse, high lifetime number of sexual partners, or history of sexually transmitted disease

Health problem	Number of categories	Sample size (N) <sup>a</sup>	Prevalence (%) <sup>b</sup>	Adjusted odds ratio <sup>c</sup>	95% confidence interval
-		, ,			
Considers self an	0	3,841	2.9	1.0	Referent
alcoholic	1	1,993	5.7	2.0	(1.6-2.7)
	2	1,042	10.3	4.0	(3.0-5.3)
	3	586	11.3	4.9	(3.5-6.8)
	4 or more	540	16.1	7.4	(5.4-10.2)
	Total	8,002	5.9	_	_
Ever used illicit drugs	0	3,856	6.4	1.0	Referent
Ü	1	1,998	11.4	1.7	(1.4-2.0)
	2	1,045	19.2	2.9	(2.4-3.6)
	3	589	21.5	3.6	(2.8-4.6)
	4 or more	541	28.4	4.7	(3.7-6.0)
	Total	8,029	11.6	_	
Ever injected drugs	0	3,855	0.3	1.0	Referent
	1	1,996	0.5	1.3	(0.6-3.1)
	2	1,044	1.4	3.8	(1.8-8.2)
	3	587	2.3	7.1	(3.3-15.5)
	4 or more	540	3.4	10.3	(4.9-21.4)
	Total	8,022	0.8	_	_
Had 50 or more	0	3,400	3.0	1.0	Referent
intercourse partners	ĺ	1,812	5.1	1.7	(1.3-2.3)
nicereo arso par eners	2	926	6.1	2.3	(1.6-3.2)
	3	526	6.3	3.1	(2.0-4.7)
	4 or more	474	6.8	3.2	(2.1-5.1)
	Total	7,138	4.4	5.2	(2.1 5.1)
Ever had a sexually	0	3,848	5.6	1.0	Referent
transmitted disease <sup>d</sup>	1	2,001	8.6	1.4	(1.1-1.7)
transmitted disease	2	1,044	10.4	1.5	(1.1-1.7) (1.2-1.9)
	3	588	13.1	1.9	` ,
					(1.4-2.5)
	4 or more	542	16.7	2.5	(1.9-3.2)
	Total	8023	8.2	_	

<sup>&</sup>lt;sup>a</sup>Sample sizes will vary due to incomplete or missing information about health problems.

ing mechanisms appear to center on behaviors such as smoking, alcohol or drug abuse, overeating, or sexual behaviors that may be consciously or unconsciously used because they have immediate pharmacological or psychological benefit as coping devices in the face of the stress of abuse, domestic violence, or other forms of family and household dysfunction. High levels of exposure to adverse childhood experiences would expectedly produce anxiety, anger, and depression in children. To the degree that behaviors such as smoking, alcohol, or drug use are found to be effective as coping devices, they would tend to be used chronically. For

**Table 6.** Relationship between number of categories of childhood exposure and number of risk factors for the leading causes of death<sup>a</sup>

	Sample		% with	number of risk	factors	
Number of categories	size	0	1	2	3	4
0	3,861	56	29	10	4	1
1	2,009	42	33	16	6	2
2	1,051	31	33	20	10	4
3	590	24	33	20	13	7
≥4	545	14	26	28	17	7
Total	8,056	44	31	15	7	3

<sup>&</sup>lt;sup>a</sup>Risk factors include: smoking, severe obesity, physical inactivity, depressed mood, suicide attempt, alcoholism, any drug use, injected drug use, ≥50 lifetime sexual partners, and history of a sexually transmitted disease.

<sup>&</sup>lt;sup>b</sup>Prevalence estimates are adjusted for age.

<sup>&</sup>lt;sup>c</sup>Odds ratios adjusted for age, gender, race, and educational attainment.

dIndicates information recorded in the patient's chart before the study questionnaire was mailed.

Table 7. Number of categories of adverse childhood exposure and the prevalence and risk (adjusted odds ratio) of heart attack, cancer, stroke, COPD, and diabetes

Disease condition <sup>d</sup>	Number of categories	Sample size (N) <sup>a</sup>	Prevalence (%) <sup>b</sup>	Adjusted odds ratio <sup>c</sup>	95% confidence interval
Ischemic heart disease	0	3,859	3.7	1.0	Referent
ischemic heart disease	1	2,009	3.5	0.9	(0.7-1.3)
	2	1,050	3.4	0.9	(0.7-1.3) (0.6-1.4)
	3	590	4.6	1.4	(0.8-2.4)
	4 or more	545	5.6	2.2	(0.3-2.4) $(1.3-3.7)$
	Total	8,022	3.8	4.4	(1.3-3.7)
Any concer	0	3,842	1.9	1.0	Referent
Any cancer		/	1.9	1.0	
	$\frac{1}{2}$	1,995 1,043	1.9	1.2	(1.0-1.5) (1.0-1.5)
	3	1,045 588	1.9	1.0	'
					(0.7-1.5)
	4 or more	543	1.9 1.9	1.9	(1.3-2.7)
C4 1	Total	8,011			D - C
Stroke	0	3,832	2.6	1.0	Referent
	1	1,993	2.4	0.9	(0.7-1.3)
	2	1,042	2.0	0.7	(0.4-1.3)
	3	588	2.9	1.3	(0.7-2.4)
	4 or more	543	4.1	2.4	(1.3-4.3)
	Total	7,998	2.6	<del>-</del>	_
Chronic bronchitis or	0	3,758	2.8	1.0	Referent
emphysema	1	1,939	4.4	1.6	(1.2-2.1)
	2	1,009	4.4	1.6	(1.1-2.3)
	3	565	5.7	2.2	(1.4-3.3)
	4 or more	512	8.7	3.9	(2.6-5.8)
	Total	7,783	4.0		_
Diabetes	0	3,850	4.3	1.0	Referent
	1	2,002	4.1	1.0	(0.7-1.3)
	2	1,046	3.9	0.9	(0.6-1.3)
	3	587	5.0	1.2	(0.8-1.9)
	4 or more	542	5.8	1.6	(1.0-2.5)
	Total	8,027	4.3	_	_

<sup>&</sup>lt;sup>a</sup>Sample sizes will vary due to incomplete or missing information about health problems.

example, nicotine is recognized as having beneficial psychoactive effects in terms of regulating affect<sup>49</sup> and persons who are depressed are more likely to smoke.<sup>50,51</sup> Thus, persons exposed to adverse childhood experiences may benefit from using drugs such as nicotine to regulate their mood. 49,52

Consideration of the positive neuroregulatory effects of health-risk behaviors such as smoking may provide biobehavioral explanations<sup>53</sup> for the link between adverse childhood experiences and health risk behaviors and diseases in adults. In fact, we found that exposure to higher numbers of categories of adverse childhood experiences increased the likelihood of smoking by the age of 14, chronic smoking as adults, and the presence of smoking-related diseases. Thus, smoking, which is medically and socially viewed as a "problem" may, from the perspective of the user, represent an effective immediate solution that leads to chronic use. Decades later, when this "solution" manifests as emphysema, cardiovascular disease, or malignancy, time and the

tendency to ignore psychological issues in the management of organic disease make improbable any full understanding of the original causes of adult disease (Figure 2). Thus, incomplete understanding of the possible benefits of health risk behaviors leads them to be viewed as irrational and having solely negative consequences.

Because adverse childhood experiences are common and they have strong long-term associations with adult health risk behaviors, health status, and diseases, increased attention to primary, secondary, and tertiary prevention strategies is needed. These strategies include prevention of the occurrence of adverse childhood experiences, preventing the adoption of health risk behaviors as responses to adverse experiences during childhood and adolescence, and, finally, helping change the health risk behaviors and ameliorating the disease burden among adults whose health problems may represent a long-term consequence of adverse childhood experiences.

<sup>&</sup>lt;sup>b</sup>Prevalence estimates are adjusted for age.

<sup>&</sup>lt;sup>c</sup>Odds ratios adjusted for age, gender, race, and educational attainment.

<sup>&</sup>lt;sup>d</sup>Indicates information recorded in the patient's chart before the study questionnaire was mailed.

**Table 8.** Number of categories of adverse childhood exposure and the prevalence and risk (adjusted odds ratio) of skeletal fracture, hepatitis or jaundice, and poor self-rated health

Disease condition	Number of categories	Sample size (N) <sup>a</sup>	Prevalence (%) <sup>b</sup>	Adjusted odds ratio <sup>c</sup>	95% confidence interval
Ever had a skeletal	0	3,843	3.6	1.0	Referent
fracture	1	1,998	4.0	1.1	(1.0-1.2)
	2	1,048	4.5	1.4	(1.2-1.6)
	3	587	4.0	1.2	(1.0-1.4)
	4 or more	544	4.8	1.6	(1.3-2.0)
	Total	8,020	3.9	_	· — ´
Ever had hepatitis or	0	3,846	5.3	1.0	Referent
jaundice	1	2,006	5.5	1.1	(0.9-1.4)
3	2	1,045	7.7	1.8	(1.4-2.3)
	3	590	10.2	1.6	(1.2-2.3)
	4 or more	543	10.7	2.4	(1.8-3.3)
	Total	8,030	6.5	_	
Fair or poor self-rated	0	3,762	16.3	1.0	Referent
health	1	1,957	17.8	1.2	(1.0-1.4)
	2	1,029	19.9	1.4	(1.2-1.7)
	3	584	20.3	1.4	(1.1-1.7)
	4 or more	527	28.7	2.2	(1.8-2.7)
	Total	7,859	18.2	_	

<sup>&</sup>lt;sup>a</sup>Sample sizes will vary due to incomplete or missing information about health problems.

Primary prevention of adverse childhood experiences has proven difficult<sup>54,55</sup> and will ultimately require societal changes that improve the quality of family and household environments during childhood. Recent research on the long-term benefit of early home visitation on reducing the prevalence of adverse childhood experiences is promising.<sup>56</sup> In fact, preliminary data from the ACE Study provided the impetus for the Kaiser Health Plan to provide funding to participate at 4 locations (including San Diego County, California) in the Commonwealth Fund's "Healthy Steps" program. This program extends the traditional practice of pediatrics by adding one or more specialists in the developmental and psychosocial dimensions of both childhood and parenthood. Through a series of office visits, home visits, and a telephone advice line for parents, these specialists develop close relationships between children and their families from birth to 3 years of age. This approach is consistent with the recommendation of the U.S. Advisory Board on Child Abuse and Neglect that a universal home visitation program for new parents be developed<sup>57,58</sup> and provides an example of a family-based primary prevention effort that is being explored in a managed care setting. If these types of approaches can be replicated and implemented on a large scale, the long-term benefits may include, somewhat unexpectedly, substantial improvements in overall adult health.

Secondary prevention of the effects of adverse childhood experiences will first require increased recognition of their occurrence and second, an effective un-

derstanding of the behavioral coping devices that commonly are adopted to reduce the emotional impact of these experiences. The improbability of giving up an immediate "solution" in return for a nebulous longterm health benefit has thwarted many well-intended preventive efforts. Although articles in the general medical literature are alerting the medical community to the fact that childhood abuse is common,<sup>59</sup> adolescent health care is often inadequate in terms of psychosocial assessment and anticipatory guidance.<sup>60</sup> Clearly, comprehensive strategies are needed to identify and intervene with children and families who are at risk for these adverse experiences and their related outcomes.<sup>61</sup> Such strategies should include increased communication between and among those involved in family practice, internal medicine, nursing, social work, pediatrics, emergency medicine, and preventive medicine and public health. Improved understanding is also needed of the effects of childhood exposure to domestic violence. 19,62 Additionally, increased physician training<sup>63</sup> is needed to recognize and coordinate the management of all persons affected by child abuse, domestic violence, and other forms of family adversity such as alcohol abuse or mental illness.

In the meantime, tertiary care of adults whose health problems are related to experiences such as childhood abuse<sup>5</sup> will continue to be a difficult challenge. The relationship between childhood experiences and adult health status is likely to be overlooked in medical practice because the time delay between exposure

<sup>&</sup>lt;sup>b</sup>Prevalence estimates are adjusted for age and gender.

<sup>&</sup>lt;sup>c</sup>Odds ratios adjusted for age, gender, race, and educational attainment.

<sup>&</sup>lt;sup>d</sup>Indicates information recorded in the patient's chart before the study questionnaire was mailed.

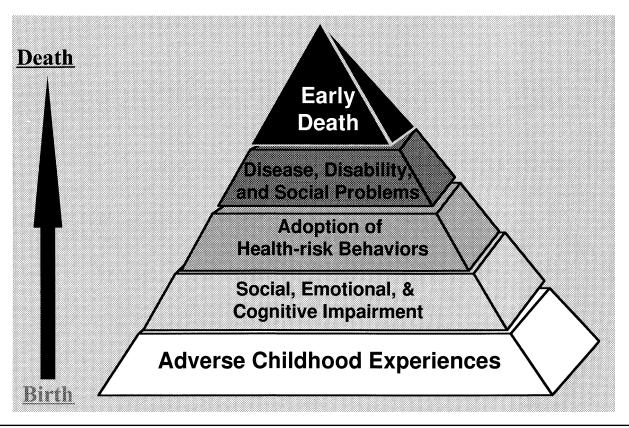


Figure 2. Potential influences throughout the lifespan of adverse childhood experiences.

during childhood and recognition of health problems in adult medical practice is lengthy. Moreover, these childhood exposures include emotionally sensitive topics such as family alcoholism<sup>29,30</sup> and sexual abuse.<sup>64</sup> Many physicians may fear that discussions of sexual violence and other sensitive issues are too personal even for the doctor-patient relationship. 65 For example, the American Medical Association recommends screening of women for exposure to violence at every entrance to the health system; 66 however, such screening appears to be rare. 67 By contrast, women who are asked about exposure to sexual violence say they consider such questions to be welcome and germane to routine medical care,<sup>68</sup> which suggests that physicians' fears about patient reactions are largely unfounded.

Clearly, further research and training are needed to help medical and public health practitioners understand how social, emotional, and medical problems are linked throughout the lifespan (Figure 2). Such research and training would provide physicians with the confidence and skills to inquire and respond to patients who acknowledge these types of childhood exposures. Increased awareness of the frequency and long-term consequences of adverse childhood experiences may also lead to improvements in health promotion and disease prevention programs. The magnitude of the difficulty of introducing the requisite changes into

medical and public health research, education, and practice can be offset only by the magnitude of the implications that these changes have for improving the health of the nation.

We thank Naomi Howard for her dedication to the ACE Study. This research is supported by the Centers for Disease Control and Prevention via cooperative agreement TS-44-10/12 with the Association of Teachers of Preventive Medicine.

#### References

- 1. Springs F, Friedrich WN. Health risk behaviors and medical sequelae of childhood sexual abuse. Mayo Clin Proc 1992;67:527-32.
- 2. Felitti VJ. Long-term medical consequences of incest, rape, and molestation. South Med J 1991;84:328–31.
- 3. Felitti VJ. Childhood sexual abuse, depression and family dysfunction in adult obese patients: a case control study. South Med J 1993;86:732-6.
- 4. Gould DA, Stevens NG, Ward NG, Carlin AS, Sowell HE, Gustafson B. Self-reported childhood abuse in an adult population in a primary care setting. Arch Fam Med 1994;3:252-6.
- 5. McCauley J, Kern DE, Kolodner K, Schroeder AF, et al. Clinical characteristics of women with a history of childhood abuse. JAMA 1997;277:1362-8.

- 6. Mortality patterns: United States, 1993. Morb Mortal Wkly Rep 1996;45:161–4.
- 7. McGinnis JM, Foege WH. Actual causes of death in the United States. JAMA 1993;270:2207–12.
- 8. Landis J. Experiences of 500 children with adult sexual deviation. Psychiatr Q 1956;30(Suppl):91–109.
- 9. Straus MA, Gelles RJ. Societal change and change in family violence from 1975 to 1985 as revealed by two national surveys. J Marriage Family 1986;48:465–79.
- Wyatt GE, Peters SD. Methodological considerations in research on the prevalence of child sexual abuse. Child Abuse Negl 1986;10:241–51.
- Berger AM, Knutson JF, Mehm JG, Perkins KA. The self-report of punitive childhood experiences of young adults and adolescents. Child Abuse Negl 1988;12:251– 62.
- Finkelhor D, Hotaling G, Lewis IA, Smith C. Sexual abuse in a national survey of adult men and women: prevalence, characteristics, and risk factors. Child Abuse Negl 1990; 14:19–28.
- 13. Egelend B, Sroufe LA, Erickson M. The developmental consequence of different patterns of maltreatment. Child Abuse Negl 1983;7:459–69.
- 14. Finkelhor D, Browne A. The traumatic impact of child sexual abuse Am J Orthopsychiatry. 1985;55:530–41.
- 15. Beitchman JH, Zucker KJ, Hood JE, DaCosta GA, Akman D, Cassavia E. A review of the long-term effects of sexual abuse. Child Abuse Negl 1992;16:101–18.
- 16. Hibbard RA, Ingersoll GM, Orr DP. Behavioral risk, emotional risk, and child abuse among adolescents in a nonclinical setting. Pediatrics 1990;86:896–901.
- 17. Nagy S, Adcock AG, Nagy MC. A comparison of risky health behaviors of sexually active, sexually abused, and abstaining adolescents. Pediatrics 1994;93:570–5.
- 18. Cunningham RM, Stiffman AR, Dore P. The association of physical and sexual abuse with HIV risk behaviors in adolescence and young adulthood: implications for public health. Child Abuse Negl 1994;18:233–45.
- 19. Council on Scientific Affairs. Adolescents as victims of family violence. JAMA 1993;270:1850-6.
- 20. Nelson DE, Higginson GK, Grant-Worley JA. Physical abuse among high school students. Prevalence and correlation with other health behaviors. Arch Pediatr Adolesc Med 1995;149:1254–8.
- 21. Mullen PE, Roman-Clarkson SE, Walton VA, Herbison GP. Impact of sexual and physical abuse on women's mental health. Lancet 1988;1:841–5.
- Drossman DA, Leserman J, Nachman G, Li Z, et al. Sexual and physical abuse in women with functional or organic gastrointestinal disorders. Ann Intern Med 1990;113: 828–33.
- 23. Harrop-Griffiths J, Katon W, Walker E, Holm L, Russo J, Hickok L. The association between chronic pelvic pain, psychiatric diagnoses, and childhood sexual abuse. Obstet Gynecol 1988;71:589–94.
- 24. Briere J, Runtz M. Multivariate correlates of childhood psychological and physical maltreatment among university women. Child Abuse Negl 1988;12:331–41.
- Briere J, Runtz M. Differential adult symptomatology associated with three types of child abuse histories. Child Abuse Negl 1990;14:357–64.

- 26. Claussen AH, Crittenden PM. Physical and psychological maltreatment: relations among types of maltreatment. Child Abuse Negl 1991;15:5–18.
- 27. Moeller TP, Bachman GA, Moeller JR. The combined effects of physical, sexual, and emotional abuse during childhood: long-term health consequences for women. Child Abuse Negl 1993;17:623–40.
- 28. Bryant SL, Range LM. Suicidality in college women who were sexually and physically punished by parents. Violence Vict 1995;10:195–201.
- Zeitlen H. Children with alcohol misusing parents. Br Med Bull 1994;50:139–51.
- 30. Dore MM, Doris JM, Wright P. Identifying substance abuse in maltreating families: a child welfare challenge. Child Abuse Negl 1995;19:531–43.
- 31. Ethier LS, Lacharite C, Couture G. Childhood adversity, parental stress, and depression of negligent mothers. Child Abuse Negl 1995;19:619–32.
- 32. Spaccarelli S, Coatsworth JD, Bowden BS. Exposure to family violence among incarcerated boys; its association with violent offending and potential mediating variables. Violence Vict 1995;10:163–82.
- 33. McCloskey LA, Figueredo AJ, Koss MP. The effects of systemic family violence on children's mental health. Child Dev 1995;66:1239–61.
- 34. Brent DA, Perper JA, Moritz G, Schweers J, Balach L, Roth C. Familial risk factors for adolescent suicide: a case-control study. Acta Psychiatr Scand 1994;89:52–8.
- 35. Shaw DS, Vondra JI, Hommerding KD, Keenan K, Dunn M. Chronic family adversity and early child behavior problems: a longitudinal study of low income families. J Child Psychol Psychiatry 1994;35:1109–22.
- 36. U.S. Department of Health and Human Services. Physical activity and health: A report of the Surgeon General. Atlanta, Georgia. U.S. Department of Health and Human Services, Centers for Disease Control and Prevention, National Center for Chronic Disease Prevention and Health Promotion; 1996.
- 37. Rivara FP, Mueller BA, Somes G, Mendoza CT, Rushforth NB, Kellerman AL. Alcohol and illicit drug abuse and the risk of violent death in the home. JAMA 1997;278:569–75.
- 38. Dillman DA. Mail and telephone surveys: the total design method. New York: John Wiley & Sons; 1978.
- 39. Straus M, Gelles RJ. Physical violence in American families: risk factors and adaptations to violence in 8,145 families. New Brunswick: Transaction Press; 1990.
- Wyatt GE. The sexual abuse of Afro-American and White-American women in childhood. Child Abuse Negl 1985; 9:507–19.
- 41. National Center for Health Statistics. Exposure to alcoholism in the family: United States, 1988. Advance Data, No. 205. U.S. Department of Health and Human Services, Washington, DC; September 30, 1991.
- 42. Siegel PZ, Frazier EL, Mariolis P, et al. Behaviorial risk factor surveillance, 1991; Monitoring progress toward the Nation's Year 2000 Health Objectives. Morb Mortal Wkly Rep 1992;42(SS-4).1–15.
- 43. Crespo CJ, Keteyian SJ, Heath GW, Sempos CT. Leisuretime physical activity among US adults: Results from the

- Third National Health and Nutrition Examination Survev. Arch Intern Med 1996;156:93-8.
- 44. Robins LN, Helzer JE, Groughan J, Ratliff K. National Institute of Mental Health Diagnostic Interview Schedule: its history, characteristics, and validity. Arch Gen Psychiatry 1981;38:381-9.
- 45. Idler E, Angel RJ. Self-rated health and mortality in the NHANES I Epidemiologic Follow-up Study. Am J Pub Health 1990;80:446-52.
- 46. SAS Procedures Guide. SAS Institute Inc. Version 6, 3rd edition, Cary, NC: SAS Institute; 1990.
- 47. Femina DD, Yeager CA, Lewis DO. Child abuse: adolescent records vs. adult recall. Child Abuse Negl 1990;14:
- 48. Williams LM. Recovered memories of abuse in women with documented child sexual victimization histories. I Traumatic Stress 1995;8:649-73.
- 49. Carmody TP. Affect regulation, nicotine addiction, and smoking cessation. J Psychoactive Drugs 1989;21:331–42.
- 50. Anda RF, Williamson DF, Escobedo LG, Mast EE, Giovino GA, Remington PL. Depression and the dynamics of smoking. A national perspective. JAMA 1990;264:1541-5.
- 51. Glassman AH, Helzer JE, Covey LS, Cottler LB, Stetner F, Tipp JE, Johnson J. Smoking, smoking cessation, and major depression. JAMA 1990;264:1546-9.
- 52. Hughes JR. Clonidine, depression, and smoking cessation. JAMA 1988;259:2901-2.
- 53. Pomerlau OF, Pomerlau CS. Neuroregulators and the reinforcement of smoking: towards a biobehavioral explanation. Neurosci Biobehav Rev 1984;8:503-13.
- 54. Hardy JB, Street R. Family support and parenting education in the home: an effective extension of clinic-based preventive health care services for poor children. J Pediatr 1989;115:927-31.
- 55. Olds DL, Henderson CR, Chamberlin R, Tatelbaum R. Preventing child abuse and neglect: a randomized trial of nurse home visitation. Pediatrics 1986;78:65-78.
- 56. Olds DL, Eckenrode J, Henderson CR, Kitzman H, et al. Long-term effects of home visitation on maternal life course and child abuse and neglect: Fifteen-year follow-up of a randomized trial. JAMA 1997;278:637-43.

- 57. U.S. Advisory Board on Child Abuse and Neglect. Child abuse and neglect: critical first steps in response to a national emergency. Washington, DC: U.S. Government Printing Office; August 1990; publication no. 017-092-00104-5.
- 58. U.S. Advisory Board on Child Abuse and Neglect. Creating caring communities: blueprint for an effective federal policy on child abuse and neglect. Washington, DC: U.S. Government Printing Office; September 1991.
- 59. MacMillan HL, Fleming JE, Trocme N, Boyle MH, et al. Prevalence of child physical and sexual abuse in the community. Results from the Ontario Health Supplement. JAMA 1997;278:131-5.
- 60. Rixey S. Family violence and the adolescent. Maryland Med J 1994;43:351-3.
- 61. Chamberlin RW. Preventing low birth weight, child abuse, and school failure: the need for comprehensive, community-wide approaches. Pediatr Rev 1992;13:64-71.
- 62. Kashani JH, Daniel AE, Dandoy AC, Holcomb WR. Family violence: impact on children. J Am Acad Child Adolesc Psychiatry 1992;31:181–9.
- 63. Dubowitz H. Child abuse programs and pediatric residency training. Pediatrics 1988;82:477-80.
- 64. Tabachnick J, Henry F, Denny L. Perceptions of child sexual abuse as a public health problem. Vermont, September 1995. Morb Mortal Wkly Rep 1997;46:801-3.
- 65. Sugg NK, Inui T. Primary care physicians' response to domestic violence. Opening Pandora's box. JAMA 1992; 267:3157-60.
- 66. Council on Scientific Affairs. American Medical Association Diagnostic and Treatment Guidelines on Domestic Violence. Arch Fam Med 1992;1:38-47.
- 67. Hamberger LK, Saunders DG, Hovey M. Prevalence of domestic violence in community practice and rate of physician inquiry. Fam Med 1992;24:283-7.
- 68. Friedman LS, Samet JH, Roberts MS, Hans P. Inquiry about victimization experiences. A survey of patient preferences and physician practices. Arch Int Med 1992;152: 1186-90.



## **Pediatric ACEs and Related Life Events Screener**

**TEEN (Self-Report)** 

Many families experience stressful life events. Over time these experiences can affect you r health and wellbeing. We would like to ask you questions so we can help y o be as healthy as possible.





# Pediatric ACEs and Related Life Events Screener (PEARLS)

	TEEN (Self-Report)- To be completed by: Patient	
	At any point in time since you we brome, have ysæen or been present when the following experiences happened? Please include past and present experiences.	
	Please note, some questions have more than one part separated by " <u>OR</u> ." If any part of the question is answered "Yes," then the answer to the entire question is "Yes."	
P	ART 1: Please check "Yes" where apply.	$\Box$
1.	Have you ever lived with a parent/caregiver who went to jail/prison?	
2.	Have you ever felt unsupported, unloved and/or unprotected?	
3.	Have you ever lived with a parent/caregiver who had mental health issues? (for example, depression, schizophrenia, bipolar disorder, PTSD, or an anxiety disorder)	
4.	Has a parent/caregiver ever insulted, humiliated, or put you down?	
5.	Has your biological parent or any caregiver ever had, or currently has a problem with too much alcohol, street drugs or prescription medications use?	
6.	Have you ever lacked appropriate care by any caregiver? (for example, not being protected from unsafe situations, or not being cared for when sick or injured even when the resources were available)	
7.	Have you ever seen or heard a parent/caregiver being screamed at, sworn at, insulted or humiliated by another adult?	
	Or have you ever seen or heard a parent/caregiver being slapped, kicked, punched beaten up or hurt with a weapon?	
8.	Has any adult in the household often or very often pushed, grabbed, slapped or thrown something at you?	
	Or has any adult in the household ever hit you so hard that you had marks or were injured?	
	Or has any adult in the household ever threatened you or acted in a way that made you afraid that you might be hurt?	
9.	Have you ever experienced sexual abuse? (for example, has anyone touched you or asked you to touch that person in a way that was unwanted, or made you feel uncomfortable, or anyone ever attempted or actually had oral, anal, or vaginal sex with you)	
10.	.Have there ever been signifcant changes i (for example, a parent/caregiver got a divorce or separated, or a romantic partner moved in or out)	t
	How many "Yes" did you answer in Part 1?:	$\neg$





P	PART 2: Please check "Yes" where app	oly.	
1.	Have you ever seen, heard, or been a victim of violence in your neighborhood, commor or school?  (for example, targeted bullying, assault or other violent actions, war or terrorism)	unity	
2.	Have you experienced discrimination? (for example, being hassled or made to feel inferior or excluded because of their race, ethnicity, gender identity, sexual orientation, religion, learning differences, or disabilities		
3.	Have you ever had problems with housing? (for example, being homeless, not having a stable place to live, moved more than two times in a six-month period, faced eviction or foreclosure, or had to live with multiple families or family members)	)	
4.	Have you ever worried that you did not have enough food to eat or that food would rule before you or your parent/caregiver could buy more?	n out	
5.	Have you ever been separated from your parent or caregiver due to foster care, or immigration?		
6.	Have you ever lived with a parent/caregiver who had a serious physical illness or disability?	_	
7.	Have you ever lived with a parent or caregiver who died?		
8.	Have you ever been detained, arrested or incarcerated?		
9.	Have you ever experienced verbal or physical abuse or threats from a romantic partner (for example, a boyfriend or girlfriend)	ers?	
	How many "Yes" did you answer in Part	2?:	







## **Pediatric ACEs and Related Life Events Screener**

**TEEN (Self-Report)** 

Many families experience stressful life events. Over time these experiences can affect your health and wellbeing. We would like to ask you questions about your child so we can help you be as healthy as possible.





# Pediatric ACEs and Related Life Events Screener (PEARLS)

	TEEN (Self-Report)- To be completed by: Patient
	At any point in time since you were born, have you seen or been present when the following experiences happened? Please include past and present experiences.
	Please note, some questions have more than one part separated by " <u>OR</u> ." If any part of the question is answered "Yes," then the answer to the entire question is "Yes."
P	ART 1:
1.	Have you ever lived with a parent/caregiver who went to jail/prison?
2.	Have you ever felt unsupported, unloved and/or unprotected?
3.	Have you ever lived with a parent/caregiver who had mental health issues? (for example, depression, schizophrenia, bipolar disorder, PTSD, or an anxiety disorder)
4.	Has a parent/caregiver ever insulted, humiliated, or put you down?
5.	Has your biological parent or any caregiver ever had, or currently has a problem with too much alcohol, street drugs or prescription medications use?
6.	Have you ever lacked appropriate care by any caregiver? (for example, not being protected from unsafe situations, or not being cared for when sick or injured even when the resources were available)
7.	Have you ever seen or heard a parent/caregiver being screamed at, sworn at, insulted or humiliated by another adult?
	Or have you ever seen or heard a parent/caregiver being slapped, kicked, punched beaten up or hurt with a weapon?
8.	Has any adult in the household often or very often pushed, grabbed, slapped or thrown something at you?
	Or has any adult in the household ever hit you so hard that you had marks or were injured?
	Or has any adult in the household ever threatened you or acted in a way that made you afraid that you might be hurt?
9.	Have you ever experienced sexual abuse? (for example, has anyone touched you or asked you to touch that person in a way that was unwanted, or made you feel uncomfortable, or anyone ever attempted or actually had oral, anal, or vaginal sex with you)
10.	Have there ever been significant changes in the relationship status of your caregiver(s)? (for example, a parent/caregiver got a divorce or separated, or a romantic partner moved in or out)





Add up the "yes" answers for this first section:

P	ART 2:
1.	Have you ever seen, heard, or been a victim of violence in your neighborhood, community or school?  (for example, targeted bullying, assault or other violent actions, war or terrorism)
2.	Have you experienced discrimination? (for example, being hassled or made to feel inferior or excluded because of their race, ethnicity, gender identity, sexual orientation, religion, learning differences, or disabilities)
3.	Have you ever had problems with housing? (for example, being homeless, not having a stable place to live, moved more than two times in a six-month period, faced eviction or foreclosure, or had to live with multiple families or family members)
4.	Have you ever worried that you did not have enough food to eat or that food would run out before you or your parent/caregiver could buy more?
5.	Have you ever been separated from your parent or caregiver due to foster care, or immigration?
6.	Have you ever lived with a parent/caregiver who had a serious physical illness or disability?
7.	Have you ever lived with a parent or caregiver who died?
8.	Have you ever been detained, arrested or incarcerated?

Have you ever experienced verbal or physical abuse or threats from a romantic partners?

Add up the "yes" answers for the second section:	
--	--





(for example, a boyfriend or girlfriend)

# San Mateo, 300-Bed, 30-Building Juvenile Detention Facility

**Owner: San Mateo County** 

Location: San Mateo, CA.

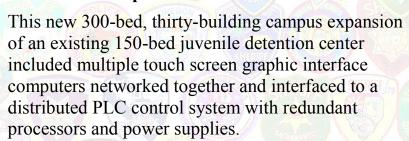
**Architect: KMD Justice** 

**Gross Construction Budget: \$130M** 

**Security Electronics Budget: \$2.5M** 

Gross Square Footage: 318K sq. ft.

**Date of Completion: 2006** 



The system integrated duress alarms, door control and monitoring, intercom and paging systems and CCTV system camera selection into the touch screen

system for monitoring and control. UPS power was provided to support uninterruptible conditioned power for the security systems.









The surveillance television system included low resolution video recording for general surveillance and high resolution (4CIF@15fps) for all events and alarms.

The system also can be used for control of power outlets, lighting and TV power circuits, and detainee telephone circuits. Other systems include CATV/SATV distribution with local media panels, courtroom sound and audio-visual and access control systems.





# PINE: 4 2022 WEEKLY SCHEDULE

SUN	MON	TUES	WED	THURS	FRI	SAT
BREAKFAST 8:00AM	BREAKFAST 8:00AM	BREAKFAST 8:00AM	BREAKFAST 8:00AM	BREAKFAST 8:00AM	BREAKFAST 8:00AM	BREAKFAST 7:30AM
AM PROGRAM 9:30-11:00AM	SCHOOL 8:45-2:40PM	SCHOOL 8:45-2:40PM	SCHOOL 9:00-12:30PM	SCHOOL 8:45-2:40PM	SCHOOL 8:45-2:40PM	UNIT/ROOM CLEANING 8:30-10:30AM
CHURCH SERVICES SILENT READING						MOVIE/ACTIVITIES 10:30-11:50AM
						MBA 10:30-11:30AM
LUNCH 11:30PM						
LMA 1:30-2:30PM	LUNCH 12:30-1:00PM	LUNCH 12:30-1:00PM	LUNCH 12:30-1:00PM	LUNCH 12:30-1:00PM	LUNCH 12:30-1:00PM	LUNCH 12:00PM
SHOWERS 2:50PM	LMA 3:00PM	LMA 3:00PM	FLY 1:30-2:30PM	YOGA 3:00-4:00PM	LMA 3:00PM	ART OF YOGA 1:00-2:00PI
DINNER 4:00PM	SHOWERS 4:00PM	SHOWERS 4:00PM	YOGA 3:00-4:00PM	SHOWERS 4:00PM	SHOWERS 4:00PM	SHOWERS 3:00PM
			SHOWERS 4:00PM			
DINNER 4:00FM	DINNER 4:20PM	DINNER 4:20PM	DINNER 4:30PM	DINNER 4:20PM	DINNER 4:20PM	DINNER 3:50PM
	EDUCATIONAL 6-7PM	BIBLE STUDY 6-7PM		SUCCESS CENTERS	ART UNITY MOVEMENT	MOVIE NIGHT/OPEN REC
OPEN REC.	OPEN REC.	WRITING/WHY TRY	6-7:00PM	6-7:30PM	6:00-7:00PM	6-8:30PM
6-8:30PM	7:00-8:30PM	7-8:30PM	BOARD GAMES 7-8:30PM	TV TIME 7:30PM-8:30PM	OPEN REC. 7:30-8:30PM	
NIGHT SNACK 8:30PM	NIGHT SNACK 8:30PM	NIGHT SNACK 8:30PM	NIGHT SNACK 8:30PM	NIGHT SNACK 8:30PM	NIGHT SNACK 8:30PM	NIGHT SNACK 8:30PM
3	PHONE CALL #1(10MIN.)		PHONE CALL #2(10MIN.)		PHONE CALL #3(10MIN.)	PHONE CALL #4(10MIN.)
ZOOM CALL #1(15MIN.)			ZOOM SIGN UP DAY DURING CALLS		ZOOM CALL #2(15MIN.)	ZOOM CALL #3(15MIN.)

# FORREST 3 WEEKLY SCHEDULE

	SUNDAY	MILINDAY	THESDAY	MEDNESDAY	THURSDAY	FRIDAY	SATURDAY
	BREAKFAST 7:30AM	BREAKFAST 7:30AM	BREAKFAST 7:30AM	BREAKFAST 7:30AM	BREAKFAST 7:30AM	BREAKFAST 7:30AM	BREAKFAST 7:30AM
SHIF	. Philippola 254046 - 1653944	SCHOOL 9:00AM	SCHOOL 9:00AM	SCHOOL 9:00AM	SCHOOL 9:00AM	SCHOOL 9:00AM	
S	(Aggletturi i Henri Hine	LUNCH 12:10PM	LUNCH 12:10PM	LUNCH 12:30PM	LUNCH 12:10PM	LUNCH 12:10PM	Pikhikasa pida Masadikis
AM	LUNCH 11:45AM	SCHOOL 12:45PM	SCHOOL 12:45PM		SCHOOL 12:45PM	SCHOOL 12:45PM	SERTAN - ERITAN PERSENANG PEN SERTAN - BENSAN
		COURTHBOPN	GOLIRT (£30PM	COURTA:30PM	COURTABORM	COURT 1:SOPM	LUNCH 11:45AM
	LMA 2:00PM	LMA 2:00PM	LMA 2:00PM	LMA 2:00PM	LMA Z:OOPM	LMA Z:00PM	LMA 1:00PM
  -	SHOWERS 3:10PM	SHOWERS 3:10PM	SHOWERS 3:10PM	SHOWERS 3:00PM	SHOWERS 3:10PM	SHOWERS 3:10PM	SHOWERS 2:30PM
댎	DINNER 4:00PM	DINNER 4:00PM	DINNER 4:00PM	DINNER 4:00PM	DINNER 4:00PM	DINNER 4:00PM	DINNER 4:00PM
M.	970137745 19137 5505-8730 W	erranyog Standisto - Bauret - Zarlet	Mandaga, maja simb Bijaten - Andra	ramidoviše nada sprijave dogave	PARIERADARY Galleradary	PROGRAM (1999) SIDE IS - 7 (1997)	
	NIGHT SNACK	NIGHT SNACK	NIGHT SNACK	NIGHT SNACK	NIGHT SNACK	NIGHT SNACK	NIGHT SNACK
PHONE CAULS	PHONE CALL #1 (10MIN.)			PHONE CALL #2 (10Min.)		PHONE CALL #3 (10MIN.)	PHONE CALL #4 (20MIN.)
ZOOM CALLS	ZOOM CALL #1 (15MIN.)						ZOOM CALL #2 (15MIN.)

<sup>\*</sup>ALL SCHEDULED PROGRAMS ARE SUBJECT TO CHANGE, DUE TO UNFORESEEN CIRCUMSTANCES.\*

San Mateo County Food and Nutrition Juvenile Menu 2021 Page 1 Apr 9, 2021 Youth Menu Week 1

<sup>\*</sup>N/A\* - denotes a nutrient that is either missing or incomplete for an individual ingredient.
\*- denotes combined nutrient totals with either missing or incomplete nutrient data.

NOTICE: The data contained within this report and the NUTRIKIDS® Menu Planning and Nutritional Analysis software should not be used for and does not provide menu planning for a child with a medical condition or food allergy. Ingredients and menu items are subject to change or substitution without notice. Please consult a medical professional for assistance in planning for or treating medical conditions.

#### San Mateo County Food and Nutrition

Page 1 Juvenile Menu 2021 Apr 9, 2021 Youth Menu Week 2

YOUTH MEHU WEEK 2							
Sunday	Monday	Tuesday	Wednesday	Thursday	Friday	Saturday	Nutrients
Sunday  Breakfast2 Froot Loops Yogurt wi Fruit Apple Juice Lowfat 1% Milk . SNACK Corn Chips - Frito Lay Hummus	Monday  Breakfast2 Oatmeal Hard Boiled Egg Diced Peaches Lowfat 1% Milk  SNACK Apple Fruit Yogurt	Breakfast2 Pancakes Diced Peaches Turkey Sausage Patty Lowfat 1% Milk Chocolate Milk SNACK Snack Mix - Spicy	Wednesday  Breakfast2 Oatmeal Egg Patty Diced Peaches Orange Juice Lowfat 1% Milk SNACK Granola Bar	Thursday  Breakfast2 Biscuits Cream Gravy Turkey Sausage Patty Apple Juice Lowfat 1% Milk SNACK Goldfish	Friday  Breakfast2 Cinnamon Toast Crunch Hard Boiled Egg Apple Juice Lowfat 1% Milk . SNACK Mini Bagel Cream Cheese	Breakfast2 Oatmeal Fried Egg Diced Peaches Apple Juice Lowfat 1% Milk . SNACK Dried Fruit	Nutrients  Avg Nutrients Target Cals 3085* 110% Chol 382* mg 76% Sodium. 5035* mg Fiber 36.7* g 147% Iron 74.6* mg 498% Calcium1891.5 mg 158%
LUNCH Dragon Noodles Diced Chicken Asian Style Mix Veggies Cold Tray Mandarin Oranges Asian Coleslaw Lowfat 1% Milk DINNER Breaded Chicken Patty BBO Sauce Peas and Carrots Potato Wedges Cold Tray Whole Wheat Bun Ketchup Mustard and Mayonnaise Jello wi Fruit Lettuce and Tomato Lowfat 1% Milk SNACK Pretzels Fresh Fruit Cheese Stick	LUNCH Chicken Stir Fry Brown Rice  Cold Tray Com and Black Bean Sala Applesauce Lowfat 1% Milk  DINNER Bean and Cheese Burrito Diced Potatoes Salsa  Cold Tray Green Salad w/ Cucumber Green Peas Italian Dressing Fruit Crisp Lowfat 1% Milk  SNACK Oatmeal Raisin Cookie Fresh Fruit Lowfat 1% Milk	Seasonal Fruit Apple Juice  LUNCH Flour Tortilla Shredded Chicken Pinto Beans  Cold Tray Shredded Lettuce Salsa Mandarin Oranges Lowfat 1% Milk  DINNER Turkey Frank Potato Wedges Carrots and Corn  Cold Tray Hot Dog Bun Ketchup Mustard and Mayonnaise Pear Slices Lowfat 1% Milk  SNACK Cheese Stick Saltines Crackers Fresh Fruit	Vanilla Yogurt . LUNCH Chicken Teriyaki Brown Rice Mixed Vegetable Cold Tray Salad w/ Crispy Noodles Sesame Vinaigarette Fruit Cooktail Lowfat 1% Milk . DINNER Cold Tray Green Beans Cold Tray Green Salad w/ Cucumber Ranch Dressing Pineapple Tidbits Lowfat 1% Milk . SNACK Chocolate Chip Cookie Lowfat 1% Milk Fresh Fruit	Seasonal Fruit LUNCH Meat Sandwich Mustard and Mayonnaise Potato Chips Celery Sticks Ranch Dressing Pear Slices Lowfat 1% Milk  DINNER Meatballs Rotini Noodles Gravy Brown Steamed Broccoli Cold Tray Salad, Green w/ Peppers Thousand Island Dinner Roll w/ Margarine Mandarin Oranges Lowfat 1% Milk  SNACK Banana Layer Pudding Fresh Fruit Lowfat 1% Milk	LUNCH Bean and Cheese Burrito Corn w/ Peppers Salsa  * Creamy Coleslaw Applesauce Lowfat 1% Milk  DINNER Chicken Nuggets Sweet Potato Tots BBQ Sauce  * Cold Tray Green Salad w/ Croutons Ranch Dressing Fruit Crisp Lowfat 1% Milk  SNACK Peanut Butter Cookies Fresh Fruit Lowfat 1% Milk	Trail Mix . LUNCH Grilled Chicken Verde Sauce Diced Potatoes  Cold Tray Green Salad w/ Tomatoes Italian Dressing Fruit Cocktail Lowfat 1% Milk . DINNER Turkey Corn Dog Mustard Baked Beans - Vegetarian Mixed Vegetable . Cold Tray Baby Carrots Ranch Dressing Jello w/ Fruit Lowfat 1% Milk . SNACK Cheez It Lowfat 1% Milk Banana	Vit A 14858* tU2123% Vit C 250.8* mg 334% Vit C 250.8* mg 7.2%Cal Prot 123.8*g 16.1%Cal Carb 433.5*g 56.2%Cal T.Fat 97.3*g 28.4%Cal S.Fat 28.1*g 8.2%Cal

Title 15 Review - Meets Requirments

<sup>\*</sup>N/A\* - denotes a nutrient that is either missing or incomplete for an individual ingredient.
\*- denotes combined nutrient totals with either missing or incomplete nutrient data.



# PROBATION DEPARTMENT COUNTY OF SAN MATEO

John T. Keene, Chief Probation Officer

#### PERSONAL VISITS

Each youth in custody is allowed two (2) one-hour visits each week (Monday begins the visiting week.) Only parents and guardians can visit. All other visitors must be approved by the judge, or by the youth's Probation Officer and Juvenile Hall Director.

People visiting must call 650-312-5240 Monday – Friday between 9:00am and 4:00pm to schedule an appointment with the YSC receptionist. With the exception of initial visits (new bookings with new charges), no visits are scheduled holidays, weekends, or after-hours. Visiting hours are:

Monday – Thursday	Saturday – Sunday
5:30pm – 6:30pm	8:30am – 9:30am
6:45pm – 7:45pm	9:45am – 10:45am
	11:00am – 1200pm
	1:00pm – 2:00pm
NO VISITS ON FRIDAY	2:45pm – 3:45pm
	5:30pm - 6:30pm
	6:45pm – 7:45pm

All visitors must have proper identification (Picture I.D.). Please make sure you arrive at least 15 minutes prior to your scheduled visit. Staff escorts parents to the visiting room 5 minutes prior to visit start time. Parents arriving late WILL NOT be allowed to visit.

Visitors can bring blank paper, envelopes, PICTURES, BOOKS AND MAGAZINES. Any of these materials CANNOT contain photos or information about guns, violence, people in bikinis or underwear, sexual material, drugs, alcohol or gang-related material. No hardcover books or local newspapers are allowed. Please refer to the Juvenile Hall Reading Materials List to see approved books and magazines. No games, letters or cards will be given to youth. The Juvenile Hall Visiting Staff must approve all items prior to them being given to the youth.

Visitors MAY NOT bring any contraband (prohibited or illegal) into the facility. Please leave all items in your vehicle or store items in the provided lockers. Example of items NOT permitted in the visitation area include:

Purses, Wallets, Handbags,     Backpacks	Keys (except locker keys)	Hats, Caps or any head gear
Cell Phones, Cameras or any electronic devices	Unauthorized     Medications	Cigarettes, Cigars,     Tobacco Products,     Lighters or Matches
Weapons, Drugs,     Drug Paraphernalia,     Alcohol	Candy, Gum, Food or Drink of any kind	

Once in the visiting area, all visitors must sit in the chair provided and remain seated throughout the visiting period. If assistance is needed, or you need to use the restroom, please notify staff prior to leaving your seat. A brief hug, kiss, and/or handshake can take place at the beginning and/or end of the visit.

Rev: 11/05/2018



# PROBATION DEPARTMENT COUNTY OF SAN MATEO

John T. Keene, Chief Probation Officer

## List of Approved Magazines

This is not a complete list, **STAFF HAVE THE RIGHT TO REFUSE ANY MAGAZINE**. Staff will not accept magazines containing inappropriate materials such as but **not limited to**: guns and violence, people wearing bikinis or underwear, sexually explicit material or drug and gang-related material. Staples and perfume packets will be removed from magazines.

#### **ALLOWED:**

- ALLURE
- AM HEALTH FOR WOMEN
- AMERICAN PHOTO
- ART IN AMERICA
- ART NEWS
- ATLANTIC
- AUDIO
- AUTO WEEK
- AUTOMOBILE
- BASEBALL DIGEST
- BASKETBALL DIGEST
- BETTER HOMES & GARDENS
- BICYCLE
- BLACK ENTERPRISE
- BMW MAGAZINE
- BRIDE'S
- BUSINESS WEEK
- CAR AUDIO & ELECTRONICS
- CAR CRAFT
- CAR & DRIVER
- CONSUMER DIGEST
- DETAILS
- DISCOVER
- DISNEY ADVENTURES
- EBONY
- ELECTRONICS NOW
- ELLE
- ENTERTAINMENT WEEKLY
- ENTREPRENEUR
- ESPN
- ESQUIRE
- ESSENCE
- \FAMILY LIFE
- FAMILY CIRCLEFIELD & STREAN
- FIELD & STREAM

- FITNESS
- FOOTBALL DIGEST
- FORBES
- FORTUNE
- GEORGE
- GOLD DIGEST
- HOUSE BEAUTIFUL
- INSTYLE JANE
- JUICY
- LADIES HOME JOURNAL
  - LIFE
- MARIE CLARE
- MEN'S FITNESS
- MEN'S HEALTH
- METROPOLITAN HOME
- MODERN BRIDE
- MONEY
- MOTORCYLES
- NATONAL
- GEOGRAPHIC
- NATIONAL REVIEW
- NEW WOMAN
- NEW REPUBLIC
- NEW YORKER
- NEWSWEEK
- OUTDOOR LIFE
- PARENTING
- READER'S DIGEST
- REDBOOK
- REDBOOK
   ROLLING STONE
- SELF
- SEVENTEEN
- SHAPE
- SKIING
- SPANISH PEOPLE
- SPIN
- TEEN
- TEEN PEOPLE
- TENNIS
- TIME

- TV GUIDE
- VANITY FAIR
- WOMEN'S MAGAZINE
- WOMEN'S SPORT
- COMPUTER
- WORD UP

#### **NOT ALLOWED:**

- COSMOPOLITAN
- CYCLE WORLD
- FHM
- GLAMOUR
- GUNS & AMMO
- HIGH TIMES
- HOT ROD
- LOW RIDER
- MAXIM
- MH18
- ORLIE'S LOW RIDER
- SWIMSUIT ILLUSTRATED
- SOURCE
- STUFF
- TURBO
- VIBE VOGUE
- XXL

## **NOT ALLOWED:**

#### Gang Related Books

- NUESTRA FAMILIA
- THE BLACK HANDART OF WAR
- 48 LAWS OF POWER
- THE ANARCHIST COOBOOK
- MACHIAVELI
- THE TURNER DIARY
- BOOK OF 5 RINGS

NOT ALLOWED: EROTIC / LUSTY NOVELS

# SF GATE – Feb. 10, 1999 Marshall Wilson – Chronicle Staff Writer

# Plan for New Juvenile Hall OK'd / San Mateo County wants facility to offer preventive programs

**1999-02-10 04:00:00 PDT SAN MATEO COUNTY** -- San Mateo County supervisors yesterday approved an ambitious plan to build a "youth services campus" that would include not only cells but expanded substance abuse treatment, special help for girls and a boot camp.

The goal is to replace the aging Hillcrest Juvenile Hall with programs to steer children from crime. By focusing on prevention, officials believe they can cut juvenile crime.

Supervisor Rich Gordon, one of the chief backers of the "campus" concept, said many children in the justice system are victims of abuse or use drugs or alcohol. Treatment and counseling, consolidated at one location, can help turn their lives around, he said. "I think it's imperative that we have a holistic approach to the needs of our young people," he said.

Although certified for 163 beds, Hillcrest last year housed an average of 176 youths each day and at times more than 200. To manage, some of them are forced to share cramped cinder-block cells.

Meanwhile, a consultant last year found that some services, especially for girls, were severely lacking. Girls "are often in detention for their own protection" and may be victims of physical and sexual abuse, rather than serious law breakers, according to a report.

Meeting in the gym at Hillcrest, supervisors voted unanimously to solicit designs for a new juvenile facility. Before construction could begin, they would still need to approve more detailed plans and a way to finance the project. But their enthusiasm signaled a commitment to the concept.

Next, a committee of juvenile justice officials is to come up witNext, a committee of juvenile justice officials is to come up with a ballpark price tag. A now-shelved proposal for a new, larger juvenile hall minus the expanded treatment programs put the cost last year at nearly \$40 million.

Justice officials and youth advocates have for years talked about the need to replace Hillcrest, which was built in 1947, near Interstate 280 and Highway 92. In December, the county's civil grand jury said the hall was once "largely devoted to runaways" but today "many of the inmates . . . stand accused of felonies, including capital offenses."

Hillcrest typically houses juveniles waiting for trial or sentencing or who have violated probation. For more serious crimes or multiple convictions, offenders are sent to the <u>California Youth Authority</u>, the state's prison system for children.

The question has been how to house violent teens while offering treatment and help to less serious offenders.

The county plan would build a new juvenile hall next to Hillcrest. Officials have not determined how many lock-up beds it would include, said Gene Roh, the county's chief probation officer.

Last year's study suggested the county would need as many as 268 beds to cope with an expected increase in juvenile crime. But officials figure that they can eventually reduce the number by expanding services.

Under the plan, the county would build an unlocked boot camp-type program for up to 25 youths ages 14 to 18. The program would be for wards of the court "with serious emotional/behavioral disorders who need a highly structured residential environment," according to the proposal.

The program would eliminate the need to send wards to controversial out-of-state programs like the one run at an Arizona ranch where a Sacramento boy died last year.

The plan also includes a center, where youths entering the justice system can be assessed for their health, mental health and educational needs. To help girls, plans call for a 15-bed unlocked facility designed to meet their special needs.

https://www.sfgate.com/bayarea/article/Plan-for-New-Juvenile-Hall-OKd-San-Mateo-County-2947739.php#photo-2259879