





Recovery Funding Allocation Principles



Align with community priorities and needs



Advance equity and help those most impacted by COVID-19

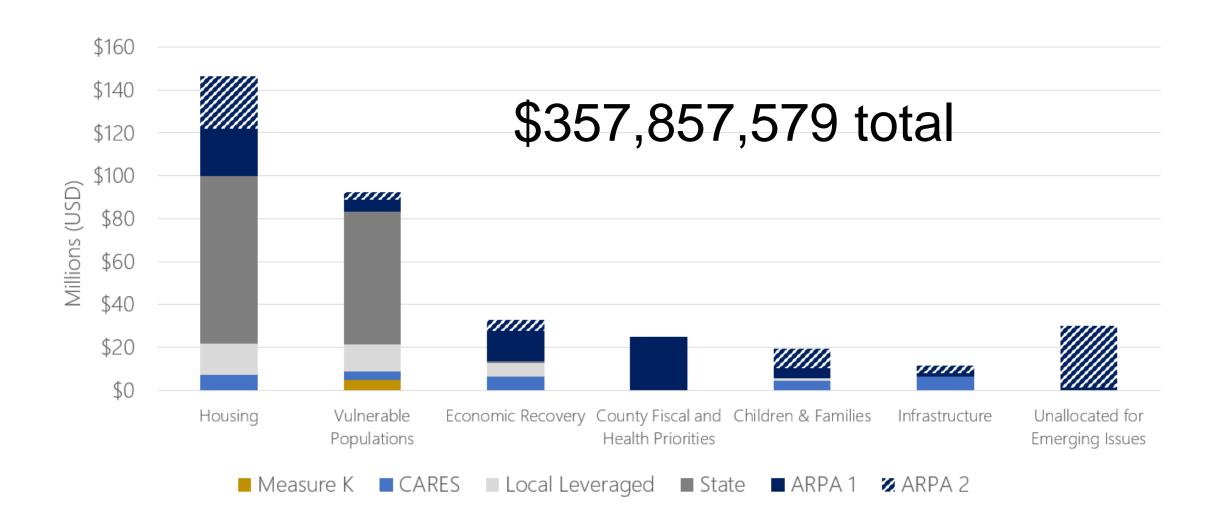


Contribute to improved physical and mental well-being



"Test and Learn" opportunity for proof of concept prior to expansion

COVID Recovery Funding – May 2022





Progress on Racial and Social Justice

- Racial and Social Equity Action Plan
- Development of goals in Countywide Racial and Social Justice Action Plan
- County Survey
- Improvement of data practices
- Equity Art Webinar Series
- Resolution to Advance Shared Prosperity through Inclusive Staffing and Procurement Practices.



Anchor Institution Framework

Inclusive Workforce

Inclusive Procurement

Inclusive Investments





Achieving Functional Zero Homelessness: FY 2022-23 Priorities

The goal is to provide on-going support for the development of affordable housing for residents with extremely low incomes.

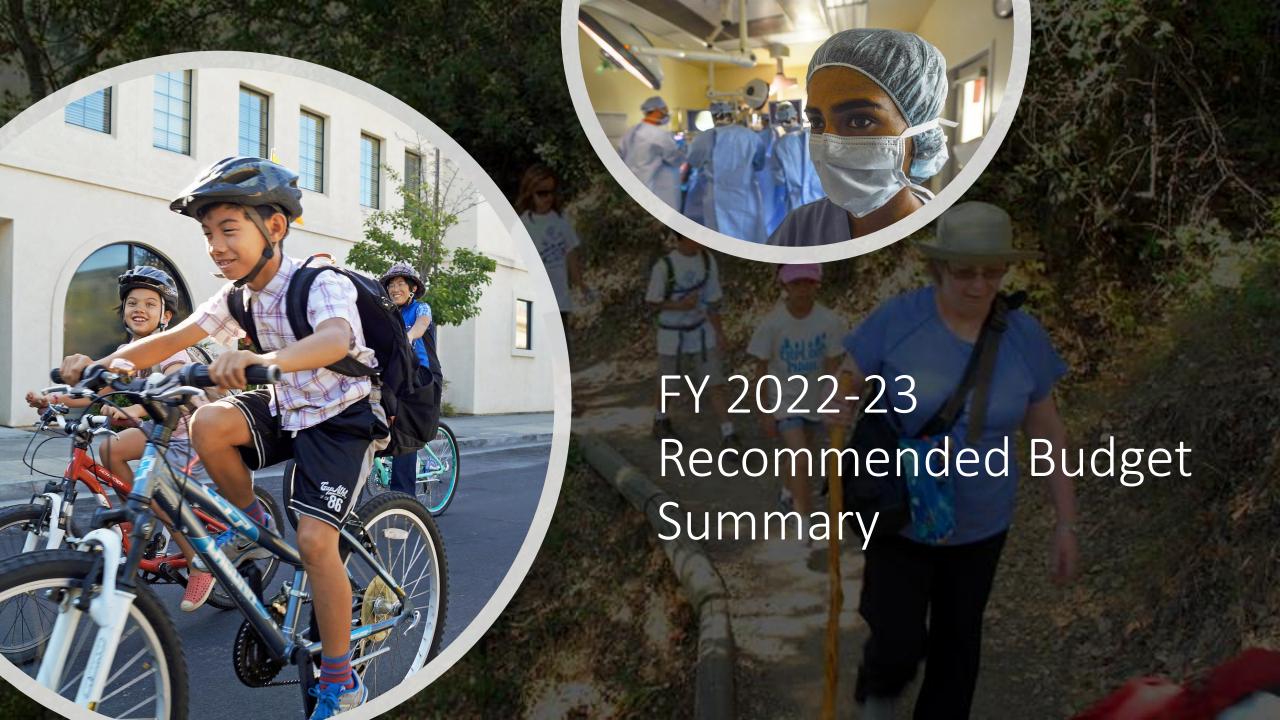
- Continued Support of Transitional and Affordable Housing
- Completion of Navigation Center
- Maintain Rent Relief and Assistance Programs
- Continue Working Together to End Homelessness Initiative



Be strong, be fearless, be beautiful. And believe that anything is possible when you have the right people there to support you.

Misty Copeland





County of San Mateo – All Funds

FY 2022-23 Summary of Budget and Position Changes

	2022-23	2022-23 May	Amount	Percent
	Revised	Recommended	Change	Change
Total Sources	\$2.98B	\$3.43B	\$452M	15.2%
Net Appropriations	\$2.55B	\$2.97B	\$420M	16.4%
Total Requirements	\$2.98B	\$3.43B	\$452M	15.2%
Net County Cost	\$0	\$0	\$0	-
Total Positions	5,631.0	5,616.0	(15)	-0.3%
Total FTE	5,536.3	5,521.7	(14.6)	-0.3%

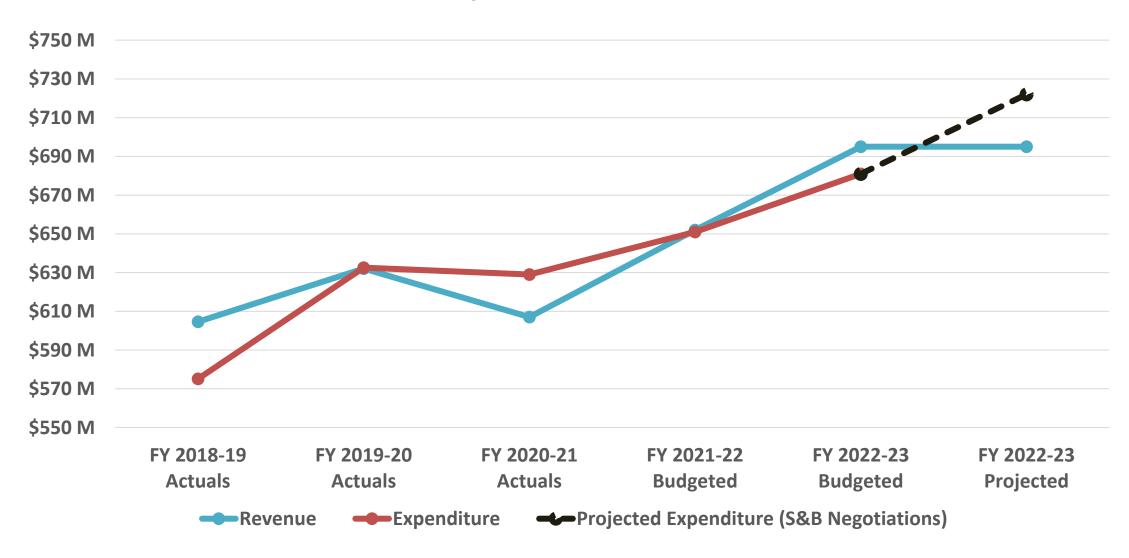
County of San Mateo – General Fund

FY 2022-23 Summary of Budget by Agency

Agency	2022-23 Adopted	2022-23 May Recommended	Amount Change	Percent Change
Administration & Fiscal	516,901,138	710,301,309	193,400,171	5.3%
Community Services	202,714,738	214,948,948	12,234,210	4.5%
Criminal Justice	496,234,993	522,390,645	26,155,652	9.1%
Health	518,217,043	541,756,670	23,539,627	6.0%
Social Services	287,733,888	313,999,847	26,265,959	37.4%
Total	2,021,801,800	2,303,397,419	281,595,619	13.9%

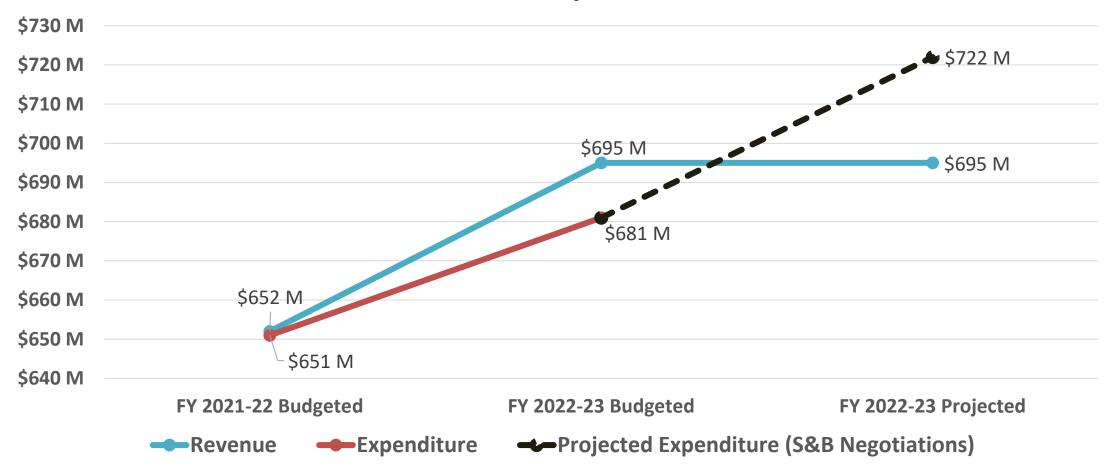


Ongoing Expenditures vs. Ongoing Revenues County General Fund

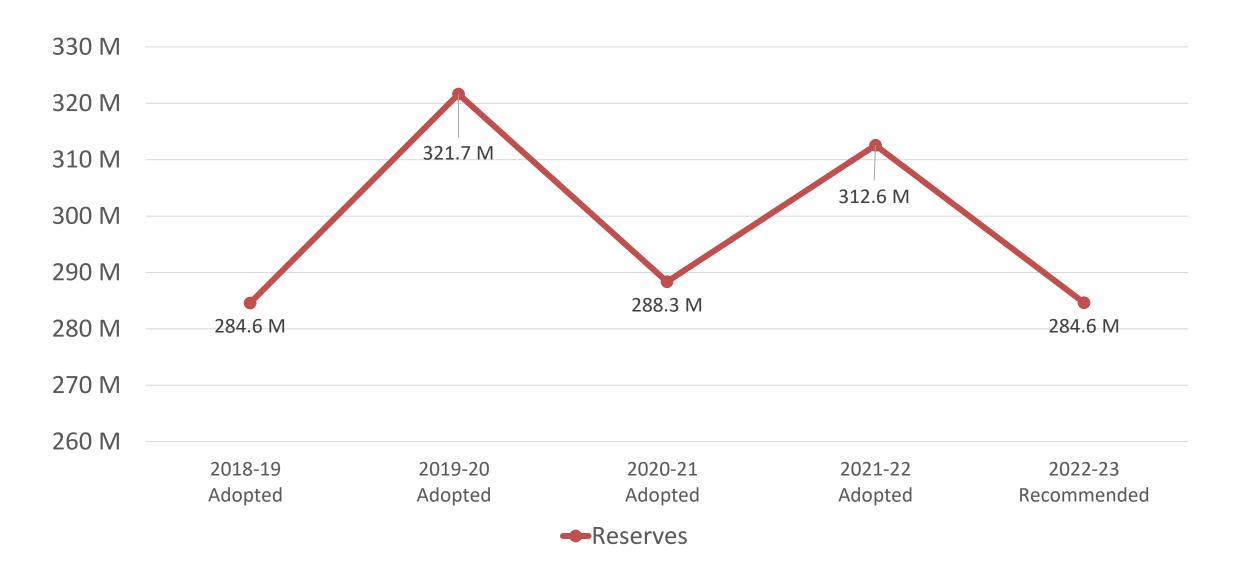


Ongoing Expenditures vs. Ongoing Revenues County General Fund

FY 2022-23 Projection Detail



Reserves



Reserves as % of Net Appropriations General Fund

