

Sandie Arnott TREASURER- TAX COLLECTOR

TREASURER - TAX COLLECTOR - REVENUE SERVICES

Charles M. Tovstein ASSISTANT TREASURER Robin N. Elliott ASSISTANT TAX COLLECTOR

DATE: May 10, 2016

TO: San Mateo County Pool Participants

FROM: Sandie Arnott, Treasurer-Tax Collector

SUBJECT: April, 2016 - Monthly Investment Report

Gross earnings for the month ending April 30, 2016 were .875%. The current average maturity of the portfolio is 1.16 years with an average duration of 1.13 years. The current par value of the pool is \$4.899 Billion. The largest non-government aggregate position is currently Wells Fargo at 3.06%. The portfolio continues to hold no derivative products.

The San Mateo County Pool complies with Government Code Section 53646, which requires the ability to meet its expenditure requirements for the next six months.

I certify, and our investment advisor, PFM Asset Management, confirms these reports are in compliance with the investment policy dated Calendar Year 2016. Please visit our website if you wish to review PFM's monthly compliance report: <u>http://www.sanmateocountytreasurer.org/PFMReports.html</u>

If you have any questions regarding any of these reports, please call Charles Tovstein at (650) 363-4228 or myself at (650) 363 – 4470.

Best regards,

Sandie Arnott Treasurer-Tax Collector

SAN MATEO COUNTY PORTFOLIO

April 30, 2016

Table of Contents

Month End Pool Earnings Report	3
Total Return	4
SMC Pool vs. LAIF	5
Fixed Income Distribution	6-7
Portfolio Appraisal	8-26
Asset Allocation Graph	27
Credit Quality Graph - Moody's Rating	28
Credit Quality Graph - S&P Rating	29
Diversification Report	30
12 Month Cash-Flow Projection	31
Historical Yield Curves	32-33

COUNTY OF SAN MATEO ESTIMATED SUMMARY OF POOL EARNINGS APRIL 2016

	Par Value	Gross <u>Earnings</u>
Fixed Income Securities Maturing > 1 year		
U S Treasury Notes	525,000,000	\$356,488.95
Federal Agencies	934,856,000	605,495.94
Corporate Notes	376,595,000	378,110.77
Floating Rate Securities	160,000,000	101,117.69
	1,996,451,000	\$1,441,213.35
Short Term Securities Maturing < 1 year		
U S Treasury Notes	50,000,000	32,094.32
Federal Agencies	1,675,048,000	589,655.93
Corporate Notes	154,500,000	79,803.48
Floating Rate Securities	188,000,000	111,265.71
LAIF	65,000,000	26,639.34
Commercial Paper	437,834,000	195,116.23
Certificate of Deposit	80,000,000	41,270.49
U S Treasury Bills	25,000,000	6,145.83
Repurchase Agreements	227,250,000	3,535.00
	2,902,632,000	\$1,085,526.33
Total Accrued Interest	4,899,083,000	\$2,526,739.68
Realized Gain/Loss & Interest Received		¢506.046.69
U S Treasury Notes		\$506,046.68
Federal Agencies Corporate Notes		180,625.76 155,461.99
Floating Rate Securities		53,520.70
LAIF		8,761.79
Commercial Paper		31,395.84
Repurchase Agreements		76,468.24
Total Realized Income		\$1,012,281.00
TOTAL DOLLAR EARNINGS		\$3,539,020.68

AVERAGE BALANCE		\$4,932,590,793.60
GROSS EARNINGS RATE / GROSS DOLLAR EARNINGS ADMINISTRATION FEES	0.875%	\$3,539,020.68 (\$464,957.33)
NET EARNINGS RATE / NET DOLLAR EARNINGS	0.760%	\$3,074,063.35

MERRILL LYNCH TAXABLE BOND INDEX vs. SAN MATEO COUNTY POOL

CHARACTERISTICS

<u>INDEX</u>	4/30/16	POOL
2.24	AVERAGE MATURITY (yrs)	1.16
2.13	DURATION (yrs)	1.13
0.90	YIELD TO MATURITY (%)	0.70

TIME WEIGHTED/TOTAL RETURN

.064	1 MONTH (%)	0.04
.573	3 MONTHS (%)	0.29
1.066	6 MONTHS (%)	0.51
1.454	1 YEAR (%)	0.89

SYNTHETIC BENCHMARK

ALLOCATION OF INDEX

- 30% 0-1 year U.S. Government
- 20% 1-2.99 year U.S. Government
- 20% 3-5 year U.S. Government
- 10% 1-10 year U.S. Government
- 20% 1-5 year Corporate Bonds

*** THE MEASURE THAT CAN BE USED TO ASSESS THE PERFORMANCE OF A PORTFOLIO OVER SOME INVESTMENT HORIZON IS THE TOTAL RETURN. TOTAL RETURN IS THE SUM OF PRINCIPAL AND INTEREST PAYMENTS AS WELL AS ANY REINVESTMENT INCOME RECEIVED OVER A HOLDING PERIOD PLUS ANY CAPITAL GAIN OR LOSS.

SAN MATEO COUNTY INVESTMENT POOL vs LOCAL AGENCY INVESTMENT FUND

	EARNINGS RATES ending 4/30/16	
POOL		LAIF
0.875%	1 MONTH	0.525%
0.910%	3 MONTHS	0.500%
0.900%	6 MONTHS	0.453%
0.881%	1 YEAR	0.387%

SAN MATEO COUNTY TREASURER'S OFFICE FIXED INCOME DISTRIBUTION - SETTLED TRADES SAN MATEO COUNTY POOL

April 30, 2016

Summary Information

	Totals	Weighted Averag	ges
Par Value	4,899,083,000	Average YTM	0.70
Market Value	4,908,756,886.54	Average Maturity (yrs)	1.16
Total Cost	4,895,029,328.13	Average Coupon (%)	0.61
Net Gain/Loss	13,727,558.41	Average Duration	1.13
Annual Income	29,795,391.50	Average Moody Rating	Aa1/P-1
Accrued Interest	5,617,373.69	Average S&P Rating	AA/A-1
Number of Issues	243		

Distribution by Maturity

Maturity	Number	Mkt Value	% Bond Holdings	Average Y T M	Average <u>Coupon</u>	Average Duration
Under 1 Yr	137	2,903,011,822.65	59.1	0.5	0.248 %	0.2
1 Yr - 3 Yrs	87	1,514,283,924.67	30.8	0.9	1.019 %	1.7
3 Yrs - 5 Yrs	18	440,713,543.07	9.0	1.3	1.457 %	4.2
5 Yrs - 7 Yrs	1	50,747,596.15	1.0	1.6	1.750 %	6.3

Distribution by Coupon

Coupon %	Number	Mkt Value	% Bond Holdings	Average Y T M	Average Coupon	Average Duration
Under 1%	159	3,409,259,912.94	69.5	0.5	0.307 %	0.5
1% - 3%	84	1,499,496,973.60	30.5	1.1	1.299 %	2.6

Distribution by Duration

Duration	Number	Mkt Value	% Bond Holdings	Average Y T M	Average Coupon	Average Duration
Under 1 Yr	138	2,923,013,662.65	<u> </u>	0.5	0.251 %	0.2
1 Yr - 3 Yrs	86	1.494.282.084.67	30.4	0.9	1.023 %	1.8
3 Yrs - 5 Yrs	18	440,713,543.07	9.0	1.3	1.457 %	4.2
5 Yrs - 7 Yrs	1	50,747,596.15	1.0	1.6	1.750 %	6.3

SAN MATEO COUNTY TREASURER'S OFFICE FIXED INCOME DISTRIBUTION - SETTLED TRADES SAN MATEO COUNTY POOL

April 30, 2016

Distribution by Moody Rating

Rating	<u>Number</u>	Mkt Value	% Bond Holdings	Average Y T M	Average Coupon	Average Duration
Aaa	161	3,593,972,705.69	73.2	0.7	0.583 %	1.2
Aal	15	253,123,242.83	5.2	0.9	1.082 %	1.3
Aa2	7	93,351,273.06	1.9	1.0	1.059 %	1.2
Aa3	18	204,832,681.00	4.2	1.0	1.243 %	1.5
A1	7	60,216,743.49	1.2	0.8	1.074 %	1.5
A2	7	80,582,275.90	1.6	1.1	1.249 %	1.7
P-1	27	557,663,610.41	11.4	0.6	0.126 %	0.1
Not Rated	1	65,014,354.17	1.3	0.5	0.530 %	0.0

Distribution by S&P Rating

			% Bond	Average	Average	Average
Rating	Number	Mkt Value	Holdings	Y T M	Coupon	Duration
AAA	5	73,771,278.42	1.5	1.1	1.287 %	2.7
AA+	164	3,620,564,280.79	73.8	0.7	0.577 %	1.2
AA	5	53,300,000.50	1.1	0.9	1.059 %	1.5
AA-	31	410,866,051.65	8.4	1.0	1.198 %	1.4
A+	4	57,092,623.08	1.2	1.0	1.114 %	1.0
А	6	70,484,687.53	1.4	1.2	1.304 %	1.8
A-1+	17	302,778,709.02	6.2	0.5	0.115 %	0.1
A-1	7	189,970,826.39	3.9	0.6	0.187 %	0.2
Not Rated	4	129,928,429.17	2.6	0.6	0.265 %	0.1

** MARKET VALUE ON THE FIXED INCOME DISTRIBUTION REPORT INCLUDES ANY ACCRUED INTEREST THAT A SECURITY HAS EARNED. TOTAL COST DOES NOT REFLECT AMORTIZATIONS OR ACCRETIONS BUT INCLUDES PURCHASED ACCRUED INTEREST. MONTHLY TRANSACTION SUMMARY REPORT IS AVAILABLE UPON REQUEST.

Security	Call Date One	Call Price One	Quantity	Unit Cost	Total Cost	Market Price	Market Value	Accrued Interest	Market Value + Accrued Interest	S&P	Pct Assets
CERTIFICATE OF DEPOSIT WELLS FARGO BANK NA 0.480% Due 05-04-16			20,000,000	100.00	20,000,000.00	100.00	20,000,000.00	47,466.67	20,047,466.67	A-1+	0.41
WELLS FARGO BANK NA			25,000,000	100.00	25,000,000.00	100.00	25,000,000.00	69,791.67	25,069,791.67	A-1+	0.51
0.670% Due 06-01-16 WELLS FARGO & CO			40,000,000	100.00	40,000,000.00	100.00	40,000,000.00	110,000.00	40,110,000.00	A-1	0.82
0.500% Due 06-30-16 MUFG UNION BANK NA			25,000,000	100.00	25,000,000.00	100.00	25,000,000.00	18,513.89	25,018,513.89	A-1	0.51
0.620% Due 07-11-16 WELLS FARGO BANK NA			10,000,000	100.00	10,000,000.00	100.00	10,000,000.00	15,347.22	10,015,347.22	A-1+	0.20
0.850% Due 09-01-16			120,000,000		120,000,000.00		120,000,000.00	261,119.44	120,261,119.44	-	2.45
COMMERCIAL PAPER											
EXXON MOBIL CORP 0.000% Due 05-03-16			13,450,000	99.97	13,446,368.50	100.00	13,449,596.50	0.00	13,449,596.50	A-1+	0.27
BANK OF NEW YORK MELLON			25,000,000	99.98	24,995,555.56	100.00	24,999,110.00	0.00	24,999,110.00	A-1+	0.51
0.000% Due 05-04-16 BANK OF NEW YORK MELLON			25,000,000	99.99	24,998,166.67	100.00	24,998,855.00	0.00	24,998,855.00	A-1+	0.51
0.000% Due 05-05-16 BANK TOKYO-MIT UFJ NY			25,000,000	99.85	24,962,500.00	99.99	24,997,917.50	0.00	24,997,917.50	A-1	0.51
0.000% Due 05-05-16 BANK OF NEW YORK MELLON			25,000,000	99.99	24,997,708.33	99.99	24,998,625.00	0.00	24,998,625.00	A-1+	0.51
0.000% Due 05-06-16 BANK TOKYO-MIT UFJ NY			25,000,000	99.92	24,980,833.33	99.98	24,995,847.50	0.00	24,995,847.50	A-1	0.51
0.000% Due 05-13-16 TOYOTA MOTOR CREDIT CORP			10,000,000	99.83	9,982,736.11	99.98	9,998,014.00	0.00	9,998,014.00	A-1+	0.20
0.000% Due 05-13-16 RABOBANK NEDERLAND NV NY			25,000,000	99.78	24,945,333.33	99.97	24,992,890.00	0.00	24,992,890.00	A-1	0.51
0.000% Due 05-16-16 UNIVERSITY OF CALIFORNIA-CP			10,000,000	99.86	9,986,116.67	99.97	9,997,308.00	0.00	9,997,308.00	A-1+	0.20
0.000% Due 05-19-16 BAYERISCHE LANDESBK GIRO			20,000,000	99.92	19,983,283.33	99.96	19,991,150.00	0.00	19,991,150.00	NR	0.41
0.000% Due 05-27-16 SWEDBANK			25,000,000	99.93	24,983,750.00	99.95	24,988,082.50	0.00	24,988,082.50	A-1+	0.51
0.000% Due 06-13-16 GENERAL ELECTRIC CO			10,000,000	99.90	9,990,250.00	99.92	9,992,375.00	0.00	9,992,375.00	A-1+	0.20
0.000% Due 06-30-16 GENERAL ELECTRIC CO			10,000,000	99.90	9,990,375.00	99.92	9,992,375.00	0.00	9,992,375.00	A-1+	0.20
0.000% Due 06-30-16									, ,		
TOYOTA MOTOR CREDIT CORP 0.000% Due 07-08-16			25,000,000	99.59	24,896,888.89	99.88	24,969,332.50	0.00	24,969,332.50	A-1+	0.51
UNIVERSITY OF CALIFORNIA 0.000% Due 07-08-16			6,000,000	99.87	5,992,373.33	99.90	5,994,019.80	0.00	5,994,019.80	A-1+	0.12
UNIVERSITY OF CALIFORNIA 0.000% Due 07-08-16			13,384,000	99.87	13,367,180.73	99.90	13,370,660.17	0.00	13,370,660.17	A-1+	0.27
0.000% Due 07-08-16 TOYOTA MOTOR CREDIT CORP 0.000% Due 07-11-16			25,000,000	99.61	24,901,416.67	99.84	24,961,000.00	0.00	24,961,000.00	A-1+ 8	0.51

Security	Call Date One	Call Price One	Quantity	Unit Cost	Total Cost	Market Price	Market Value	Accrued Interest	Market Value + Accrued Interest	S&P	Pct Assets
BAYERISCHE LANDESBK GIRO			25,000,000	99.73	24,932,833.33	99.82	24,956,125.00	0.00	24,956,125.00	NR	0.51
0.000% Due 07-20-16 LANDESBK BADEN-WURTT NY			20,000,000	99.75	19,949,600.00	99.83	19,966,800.00	0.00	19,966,800.00	NR	0.41
0.000% Due 07-22-16 BANK TOKYO-MIT UFJ NY			25,000,000	99.77	24,941,666.67	99.77	24,943,610.00	0.00	24,943,610.00	A-1	0.51
0.000% Due 08-24-16 TOYOTA MOTOR CREDIT CORP			25,000,000	99.69	24,921,416.67	99.75	24,936,750.00	0.00	24,936,750.00	A-1+	0.51
0.000% Due 09-09-16 RABOBANK NEDERLAND NV NY			25,000,000	99.57	24,893,750.00	99.65	24,912,047.50	0.00	24,912,047.50	A-1	0.51
0.000% Due 09-26-16			437,834,000		437,040,103.12		437,402,490.97	0.00	437,402,490.97	-	8.92
LOCAL AGENCY INVESTMENT FUND LAIF 0.530% Due 05-02-16			65,000,000	100.00	65,000,000.00	100.00	65,000,000.00	14,354.17	65,014,354.17		1.33
REPURCHASE AGREEMENTS REPURCHASE AGREEMENT(U.S. TREAS NTS COLLAT) 0.280% Due 05-02-16			227,250,000	100.00	227,250,000.00	100.00	227,250,000.00	1,767.50	227,251,767.50	AA+	4.63
UNITED STATES TREASURY-BILLS UNITED STATES TREAS BILL 0.000% Due 05-19-16			25,000,000	99.92	24,979,513.89	99.98	24,996,107.50	0.00	24,996,107.50	AA+	0.51
UNITED STATES TREASURY-NOTES UNITED STATES TREAS NTS			25,000,000	99.94	24,985,351.56	100.04	25,009,450.00	41,552.20	25,051,002.20	AA+	0.51
0.500% Due 06-30-16 UNITED STATES TREAS NTS			25,000,000	99.57	24,892,578.12	100.23	25,056,650.00	90,846.99	25,147,496.99	AA+	0.51
0.875% Due 11-30-16 UNITED STATES TREAS NTS			25,000,000	98.70	24,673,828.13	99.91	24,977,550.00	12,807.38	24,990,357.38	AA+	0.51
0.625% Due 09-30-17 UNITED STATES TREAS NTS			50,000,000	99.41	49,707,031.25	99.68	49,839,850.00	0.00	49,839,850.00	AA+	1.02
0.625% Due 04-30-18 UNITED STATES TREAS NTS			50,000,000	99.19	49,593,750.00	99.68	49,839,850.00	0.00	49,839,850.00	AA+	1.02
0.625% Due 04-30-18 UNITED STATES TREAS NTS			50,000,000	99.62	49,812,500.00	100.40	50,201,150.00	208,791.21	50,409,941.21	AA+	1.02
1.000% Due 05-31-18 UNITED STATES TREAS NTS			50,000,000	99.60	49,800,781.25	100.86	50,427,750.00	0.00	50,427,750.00	AA+	1.03
1.375% Due 04-30-20 UNITED STATES TREAS NTS			50,000,000	99.66	49,828,125.00	100.62	50,310,550.00	56,352.46	50,366,902.46	AA+	1.03
1.375% Due 09-30-20 UNITED STATES TREAS NTS			50,000,000	100.97	50,484,718.41	100.48	50,240,250.00	169,986.26	50,410,236.26	AA+	1.02
1.375% Due 01-31-21 UNITED STATES TREAS NTS 1.125% Due 02.28.21			50,000,000	99.38	49,691,406.25	99.36	49,677,750.00	93,240.49	49,770,990.49	AA+	1.01
1.125% Due 02-28-21 UNITED STATES TREAS NTS 1.250% Due 03-31-21			50,000,000	100.30	50,150,870.90	99.85	49,923,850.00	52,649.46	49,976,499.46	AA+	1.02

Security	Call Date One	Call Price One	Quantity	Unit Cost	Total Cost	Market Price	Market Value	Accrued Interest	Market Value + Accrued Interest	S&P	Pct Assets
UNITED STATES TREAS NTS			50,000,000	99.53	49,767,055.16	99.85	49,923,850.00	52,649.46	49,976,499.46	AA+	1.02
1.250% Due 03-31-21 UNITED STATES TREAS NTS 1.750% Due 01-31-23			50,000,000	101.59	50,796,875.00	101.06	50,531,250.00	216,346.15	50,747,596.15	AA+	1.03
1.750 % Due 01-51-25			575,000,000		574,184,871.03		575,959,750.00	995,222.06	576,954,972.06		11.75
FEDERAL AGENCY - FLOATING RATE SEC FEDERAL FARM CREDIT BANK 0.492% Due 02-27-17	URITIES		20,000,000	100.00	20,000,000.00	100.02	20,003,920.00	819.75	20,004,739.75	AA+	0.41
FEDERAL AGENCY SECURITIES FEDERAL HOME LOAN BANK-DISCOUNT NOTE			10,000,000	99.89	9,989,466.67	99.99	9,998,903.00	0.00	9,998,903.00	AA+	0.20
0.000% Due 05-10-16 FEDERAL HOME LOAN BANK-DISCOUNT NOTE			10,000,000	99.89	9,989,466.67	99.99	9,998,903.00	0.00	9,998,903.00	AA+	0.20
0.000% Due 05-10-16 FEDERAL NATIONAL MORTGAGE ASSOCIATION DISCOUNT			22,000,000	99.88	21,974,040.00	99.99	21,997,580.00	0.00	21,997,580.00	AA+	0.45
0.000% Due 05-11-16 FEDERAL MORTGAGE CORPORATION DN			25,000,000	99.88	24,969,166.67	99.99	24,996,917.50	0.00	24,996,917.50	AA+	0.51
0.000% Due 05-12-16 FEDERAL HOME LOAN BANK-DISCOUNT NOTE			25,000,000	99.90	24,974,875.00	99.99	24,996,975.00	0.00	24,996,975.00	AA+	0.51
0.000% Due 05-13-16 FEDERAL HOME LOAN BANK-DISCOUNT NOTE			15,000,000	99.90	14,984,483.33	99.99	14,997,942.00	0.00	14,997,942.00	AA+	0.31
0.000% Due 05-13-16 FEDERAL HOME LOAN BANK DISCOUNT NOTE			10,000,000	99.82	9,981,602.78	99.98	9,998,356.00	0.00	9,998,356.00	AA+	0.20
0.000% Due 05-16-16 FEDERAL HOME LOAN BANK DISCOUNT NOTE			10,000,000	99.82	9,981,602.78	99.98	9,998,356.00	0.00	9,998,356.00	AA+	0.20
0.000% Due 05-16-16 FEDERAL HOME LOAN BANK-DISCOUNT NOTE			25,000,000	99.88	24,971,076.39	99.98	24,995,382.50	0.00	24,995,382.50	AA+	0.51
0.000% Due 05-19-16 FEDERAL HOME LOAN BANK-DISCOUNT NOTE			20,000,000	99.89	19,978,116.67	99.98	19,995,666.00	0.00	19,995,666.00	AA+	0.41
0.000% Due 05-20-16 FEDERAL HOME LOAN BANK-DISCOUNT NOTE			8,000,000	99.89	7,991,246.67	99.98	7,998,266.40	0.00	7,998,266.40	AA+	0.16
0.000% Due 05-20-16 FEDERAL HOME LOAN BANK-DISCOUNT NOTE 0.000% Due 05-20-16			20,000,000	99.89	19,978,116.67	99.98	19,995,666.00	0.00	19,995,666.00	AA+	0.41

	Call	Call					•• • •		Market Value		
Security	Date One	Price One	Quantity	Unit Cost	Total Cost	Market Price	Market Value	Accrued Interest	+ Accrued Interest	S&P	Pct Assets
FEDERAL HOME LOAN BANK-DISCOUNT NOTE			10,889,000	99.91	10,879,711.08	99.97	10,886,202.62	0.00	10,886,202.62	AA+	0.22
0.000% Due 05-25-16 FEDERAL HOME LOAN BANK-DISCOUNT NOTE			5,000,000	99.86	4,993,000.00	99.97	4,998,483.50	0.00	4,998,483.50	AA+	0.10
0.000% Due 05-26-16 FEDERAL MORTGAGE CORPORATION DN			25,000,000	99.86	24,964,173.61	99.97	24,993,047.50	0.00	24,993,047.50	AA+	0.51
0.000% Due 05-26-16 FEDERAL NATIONAL MORTGAGE ASSOCIATION DISCOUNT 0.000% Due 05-27-16			7,000,000	99.86	6,990,417.77	99.83	6,988,450.00	0.00	6,988,450.00	AA+	0.14
FEDERAL HOME LOAN BANK-DISCOUNT NOTE			10,000,000	99.80	9,979,525.00	99.97	9,996,642.00	0.00	9,996,642.00	AA+	0.20
0.000% Due 05-31-16 FEDERAL HOME LOAN BANK-DISCOUNT NOTE			10,000,000	99.80	9,979,525.00	99.97	9,996,642.00	0.00	9,996,642.00	AA+	0.20
0.000% Due 05-31-16 FEDERAL HOME LOAN BANK-DISCOUNT NOTE			20,000,000	99.86	19,972,222.22	99.97	19,993,112.00	0.00	19,993,112.00	AA+	0.41
0.000% Due 05-31-16 FEDERAL HOME LOAN BANK-DISCOUNT NOTE			10,000,000	99.89	9,989,000.00	99.97	9,996,900.00	0.00	9,996,900.00	AA+	0.20
0.000% Due 05-31-16 FEDERAL HOME LOAN BANK-DISCOUNT NOTE			8,000,000	99.86	7,988,702.22	99.96	7,997,084.80	0.00	7,997,084.80	AA+	0.16
0.000% Due 06-01-16 FEDERAL NATIONAL MORTGAGE ASSOCIATION DISCOUNT			5,000,000	99.84	4,991,833.33	99.96	4,998,133.50	0.00	4,998,133.50	AA+	0.10
0.000% Due 06-01-16 FEDERAL HOME LOAN BANK-DISCOUNT NOTE			20,000,000	99.86	19,971,555.56	99.96	19,992,444.00	0.00	19,992,444.00	AA+	0.41
0.000% Due 06-03-16 FEDERAL HOME LOAN BANK-DISCOUNT NOTE			5,500,000	99.84	5,491,078.54	99.97	5,498,558.45	0.00	5,498,558.45	AA+	0.11
0.000% Due 06-06-16 FEDERAL MORTGAGE CORPORATION DN			25,000,000	99.84	24,960,708.33	99.96	24,989,465.00	0.00	24,989,465.00	AA+	0.51
0.000% Due 06-06-16 FEDERAL HOME LOAN BANK-DISCOUNT NOTE			25,000,000	99.83	24,956,833.33	99.95	24,988,042.50	0.00	24,988,042.50	AA+	0.51
0.000% Due 06-10-16 FEDERAL HOME LOAN BANK-DISCOUNT NOTE			10,000,000	99.86	9,985,650.00	99.95	9,995,331.00	0.00	9,995,331.00	AA+	0.20
0.000% Due 06-10-16 FEDERAL HOME LOAN BANK-DISCOUNT NOTE 0.000% Due 06-13-16			28,000,000	99.88	27,966,516.67	99.96	27,988,021.60	0.00	27,988,021.60	AA+	0.57
0.000 /0 Due 00-13-10											

	Call	Call					•• • •		Market Value		
Security	Date One	Price One	Quantity	Unit Cost	Total Cost	Market Price	Market Value	Accrued Interest	+ Accrued Interest	S&P	Pct Assets
FEDERAL HOME LOAN BANK-1 0.400% Due 06-17-16			25,000,000	100.00	25,000,000.00	100.01	25,002,900.00	36,944.44	25,039,844.44	AA+	0.51
0.400% Due 06-17-18 FEDERAL HOME LOAN BANK-1 0.400% Due 06-17-16			10,000,000	100.00	10,000,000.00	100.01	10,001,160.00	14,777.78	10,015,937.78	AA+	0.20
FEDERAL MORTGAGE CORPORATION			25,000,000	99.86	24,965,166.67	99.95	24,987,072.50	0.00	24,987,072.50	AA+	0.51
0.000% Due 06-20-16 FEDERAL MORTGAGE CORPORATION DN			25,000,000	99.86	24,965,166.67	99.95	24,987,072.50	0.00	24,987,072.50	AA+	0.51
0.000% Due 06-20-16 FEDERAL MORTGAGE CORPORATION DN			40,000,000	99.87	39,949,305.56	99.95	39,979,316.00	0.00	39,979,316.00	AA+	0.82
0.000% Due 06-20-16 FEDERAL HOME LOAN BANK			10,000,000	99.82	9,982,300.00	100.01	10,000,990.00	32,395.83	10,033,385.83	AA+	0.20
0.375% Due 06-24-16 FEDERAL HOME LOAN BANK			5,000,000	99.82	4,991,150.00	100.01	5,000,495.00	16,197.92	5,016,692.92	AA+	0.10
0.375% Due 06-24-16 FEDERAL HOME LOAN BANK			20,000,000	99.82	19,964,600.00	100.01	20,001,980.00	64,791.67	20,066,771.67	AA+	0.41
0.375% Due 06-24-16 FEDERAL HOME LOAN BANK-DISCOUNT NOTE			7,500,000	99.87	7,490,000.00	99.94	7,495,416.75	0.00	7,495,416.75	AA+	0.15
0.000% Due 06-24-16 FEDERAL HOME LOAN BANK-DISCOUNT NOTE			15,000,000	99.91	14,986,800.00	99.94	14,991,750.00	0.00	14,991,750.00	AA+	0.31
0.000% Due 06-24-16 FEDERAL HOME LOAN BANK-DISCOUNT NOTE			15,500,000	99.89	15,482,368.75	99.94	15,490,092.40	0.00	15,490,092.40	AA+	0.32
0.000% Due 06-28-16 FEDERAL NATIONAL MORTGAGE ASSOCIATION			10,000,000	99.65	9,965,500.00	100.00	10,000,190.00	11,979.17	10,012,169.17	AA+	0.20
0.375% Due 07-05-16 FEDERAL HOME LOAN BANK-DISCOUNT NOTE			20,000,000	99.87	19,973,263.89	99.93	19,985,242.00	0.00	19,985,242.00	AA+	0.41
0.000% Due 07-06-16 FEDERAL HOME LOAN BANK-DISCOUNT NOTE			25,000,000	99.87	24,967,500.00	99.92	24,980,000.00	0.00	24,980,000.00	AA+	0.51
0.000% Due 07-11-16 FEDERAL HOME LOAN BANK-DISCOUNT NOTE			25,000,000	99.91	24,978,513.89	99.93	24,983,000.00	0.00	24,983,000.00	AA+	0.51
0.000% Due 07-11-16 FEDERAL NATIONAL MORTGAGE ASSOCIATION DISCOUNT			25,000,000	99.86	24,965,500.00	99.93	24,982,000.00	0.00	24,982,000.00	AA+	0.51
0.000% Due 07-11-16 FEDERAL HOME LOAN BANK-DISCOUNT NOTE 0.000% Due 07-12-16			3,000,000	99.86	2,995,850.00	99.92	2,997,475.50	0.00	2,997,475.50	AA+	0.06

	Call	Call							Market Value		_
Security	Date One	Price One	Quantity	Unit Cost	Total Cost	Market Price	Market Value	Accrued Interest	+ Accrued Interest	S&P	Pct Assets
FEDERAL HOME LOAN BANK-DISCOUNT NOTE			40,000,000	99.89	39,956,400.00	99.92	39,969,600.00	0.00	39,969,600.00	AA+	0.82
0.000% Due 07-15-16 FEDERAL HOME LOAN BANK-DISCOUNT NOTE			20,000,000	99.69	19,938,777.78	99.87	19,974,222.00	0.00	19,974,222.00	AA+	0.41
0.000% Due 07-19-16 FEDERAL HOME LOAN BANK-DISCOUNT NOTE			15,000,000	99.91	14,985,768.75	99.92	14,988,213.00	0.00	14,988,213.00	AA+	0.31
0.000% Due 07-21-16 FEDERAL MORTGAGE CORPORATION DN			20,000,000	99.76	19,952,977.78	99.89	19,978,788.00	0.00	19,978,788.00	AA+	0.41
0.000% Due 07-22-16 FEDERAL HOME LOAN BANK-DISCOUNT NOTE			5,000,000	99.82	4,990,772.22	99.90	4,995,222.00	0.00	4,995,222.00	AA+	0.10
0.000% Due 07-25-16 FEDERAL NATIONAL MORTGAGE ASSOCIATION DISCOUNT			25,000,000	99.84	24,958,833.33	99.91	24,976,707.50	0.00	24,976,707.50	AA+	0.51
0.000% Due 07-25-16 FEDERAL NATIONAL MORTGAGE ASSOCIATION DISCOUNT			20,000,000	99.83	19,966,444.44	99.91	19,981,366.00	0.00	19,981,366.00	AA+	0.41
0.000% Due 07-25-16 FEDERAL HOME LOAN BANK-DISCOUNT NOTE			25,000,000	99.87	24,967,770.83	99.91	24,976,437.50	0.00	24,976,437.50	AA+	0.51
0.000% Due 07-26-16 FEDERAL HOME LOAN BANK-DISCOUNT NOTE			15,000,000	99.87	14,980,662.50	99.91	14,985,862.50	0.00	14,985,862.50	AA+	0.31
0.000% Due 07-26-16 FEDERAL HOME LOAN BANK-DISCOUNT NOTE			7,905,000	99.75	7,885,237.50	99.88	7,895,338.51	0.00	7,895,338.51	AA+	0.16
0.000% Due 07-27-16 FEDERAL HOME LOAN BANK-DISCOUNT NOTE			10,000,000	99.89	9,989,500.00	99.91	9,991,347.00	0.00	9,991,347.00	AA+	0.20
0.000% Due 07-28-16 FEDERAL HOME LOAN BANK-DISCOUNT NOTE			25,000,000	99.89	24,973,750.00	99.91	24,978,367.50	0.00	24,978,367.50	AA+	0.51
0.000% Due 07-28-16 FARM CREDIT DISCOUNT NOTE 0.000% Due 07-29-16			20,000,000	99.66	19,932,666.67	99.90	19,980,000.00	0.00	19,980,000.00	AA+	0.41
FEDERAL HOME LOAN BANK-DISCOUNT NOTE			34,000,000	99.75	33,914,055.56	99.87	33,957,500.00	0.00	33,957,500.00	AA+	0.69
0.000% Due 07-29-16 FEDERAL CREDIT-DISCOUNT NOTE 0.000% Due 08-15-16			20,000,000	99.55	19,909,500.00	99.87	19,973,250.00	0.00	19,973,250.00	AA+	0.41
FEDERAL MORTGAGE CORPORATION DN 0.000% Due 08-15-16			10,000,000	99.81	9,981,000.00	99.87	9,986,625.00	0.00	9,986,625.00	AA+	0.20

	Call	Call							Market Value		_
Security	Date One	Price One	Quantity	Unit Cost	Total Cost	Market Price	Market Value	Accrued Interest	+ Accrued Interest	S&P	Pct Assets
FEDERAL HOME LOAN BANK-DISCOUNT NOTE			15,000,000	99.82	14,972,975.00	99.86	14,979,108.00	0.00	14,979,108.00	AA+	0.31
0.000% Due 08-17-16 FARM CREDIT DISCOUNT NOTE 0.000% Due 08-19-16			10,000,000	99.64	9,964,033.33	99.88	9,987,975.00	0.00	9,987,975.00	AA+	0.20
FEDERAL HOME LOAN BANK-DISCOUNT			20,000,000	99.88	19,975,111.11	99.89	19,978,416.00	0.00	19,978,416.00	AA+	0.41
0.000% Due 08-19-16 FEDERAL MORTGAGE CORPORATION DN			20,000,000	99.77	19,953,066.67	99.85	19,970,400.00	0.00	19,970,400.00	AA+	0.41
0.000% Due 08-19-16 FARM CREDIT DISCOUNT NOTE			10,000,000	99.76	9,976,238.89	99.85	9,984,986.00	0.00	9,984,986.00	AA+	0.20
0.000% Due 08-23-16 FARM CREDIT DISCOUNT NOTE			15,000,000	99.76	14,964,358.33	99.85	14,977,479.00	0.00	14,977,479.00	AA+	0.31
0.000% Due 08-23-16 FEDERAL HOME LOAN BANK-DISCOUNT NOTE			7,500,000	99.76	7,481,900.00	99.85	7,488,399.75	0.00	7,488,399.75	AA+	0.15
0.000% Due 08-24-16 FARM CREDIT DISCOUNT NOTE 0.000% Due 08-29-16			10,000,000	99.83	9,982,575.00	99.86	9,986,219.00	0.00	9,986,219.00	AA+	0.20
FEDERAL HOME LOAN BANK-DISCOUNT NOTE			15,000,000	99.87	14,979,875.00	99.88	14,982,354.00	0.00	14,982,354.00	AA+	0.31
0.000% Due 08-29-16 FEDERAL HOME LOAN BANK-1 0.510% Due 09-09-16			10,000,000	100.00	10,000,000.00	100.01	10,001,130.00	7,225.00	10,008,355.00	AA+	0.20
FEDERAL HOME LOAN BANK-1 0.510% Due 09-09-16			20,000,000	100.06	20,013,000.00	100.01	20,002,260.00	14,450.00	20,016,710.00	AA+	0.41
FEDERAL HOME LOAN BANK-1 0.510% Due 09-09-16			10,000,000	100.08	10,008,150.00	100.01	10,001,130.00	7,225.00	10,008,355.00	AA+	0.20
FEDERAL HOME LOAN BANK-1 0.510% Due 09-09-16			15,000,000	100.00	15,000,000.00	100.01	15,001,695.00	10,837.50	15,012,532.50	AA+	0.31
FEDERAL HOME LOAN BANK-DISCOUNT NOTE			25,000,000	99.77	24,942,881.94	99.83	24,956,917.50	0.00	24,956,917.50	AA+	0.51
0.000% Due 09-09-16 FEDERAL HOME LOAN BANK-DISCOUNT NOTE			6,567,000	99.76	6,551,239.20	99.82	6,555,004.06	0.00	6,555,004.06	AA+	0.13
0.000% Due 09-14-16 FEDERAL HOME LOAN BANK-DISCOUNT NOTE			10,000,000	99.76	9,975,733.33	99.81	9,981,467.00	0.00	9,981,467.00	AA+	0.20
0.000% Due 09-16-16 FEDERAL HOME LOAN BANK-DISCOUNT NOTE			14,000,000	99.76	13,966,026.67	99.81	13,974,053.80	0.00	13,974,053.80	AA+	0.29
0.000% Due 09-16-16 FEDERAL HOME LOAN BANK-DISCOUNT NOTE 0.000% Due 09-23-16			22,800,000	99.75	22,743,069.67	99.80	22,753,303.32	0.00	22,753,303.32	AA+	0.46

	Call	Call							Market Value		_
Security	Date One	Price One	Quantity	Unit Cost	Total Cost	Market Price	Market Value	Accrued Interest	+ Accrued Interest	S&P	Pct Assets
FEDERAL HOME LOAN BANK-DISCOUNT NOTE			25,000,000	99.75	24,937,576.39	99.80	24,948,797.50	0.00	24,948,797.50	AA+	0.51
0.000% Due 09-23-16 FEDERAL HOME LOAN BANK-DISCOUNT NOTE			9,000,000	99.76	8,978,538.75	99.80	8,982,297.90	0.00	8,982,297.90	AA+	0.18
0.000% Due 09-23-16 FEDERAL HOME LOAN BANK			7,000,000	99.77	6,984,250.00	100.02	7,001,680.00	3,111.11	7,004,791.11	AA+	0.14
0.500% Due 09-28-16 FEDERAL HOME LOAN BANK 0.500% Due 09-28-16			10,000,000	99.77	9,977,500.00	100.02	10,002,400.00	4,444.44	10,006,844.44	AA+	0.20
FEDERAL HOME LOAN BANK 0.500% Due 09-28-16			8,000,000	99.63	7,970,080.00	100.02	8,001,920.00	3,555.56	8,005,475.56	AA+	0.16
FEDERAL NATIONAL MORTGAGE ASSOCIATION			10,000,000	99.82	9,981,800.00	100.31	10,031,250.00	11,111.11	10,042,361.11	AA+	0.20
1.250% Due 09-28-16 FEDERAL HOME LOAN MORTGAGE CORPORATION			10,000,000	100.00	10,000,000.00	100.06	10,005,990.00	5,597.22	10,011,587.22	AA+	0.20
0.650% Due 09-29-16 FEDERAL HOME LOAN MORTGAGE CORPORATION			5,000,000	100.00	5,000,000.00	100.06	5,002,995.00	2,798.61	5,005,793.61	AA+	0.10
0.650% Due 09-29-16 FEDERAL HOME LOAN MORTGAGE CORPORATION 0.650% Due 09-29-16			15,000,000	100.00	15,000,000.00	100.06	15,008,985.00	8,395.83	15,017,380.83	AA+	0.31
6.630% Due 09-29-16 FARM CREDIT DISCOUNT NOTE 0.000% Due 10-11-16			13,050,000	99.71	13,012,481.25	99.77	13,020,274.71	0.00	13,020,274.71	AA+	0.27
FARM CREDIT DISCOUNT NOTE 0.000% Due 10-13-16			2,500,000	99.70	2,492,575.00	99.75	2,493,775.00	0.00	2,493,775.00	AA+	0.05
FEDERAL HOME LOAN MORTGAGE CORP.			10,000,000	99.98	9,998,500.00	100.15	10,015,270.00	3,888.89	10,019,158.89	AA+	0.20
0.875% Due 10-14-16 FEDERAL HOME LOAN BANK-DISCOUNT NOTE			20,000,000	99.78	19,955,900.00	99.80	19,960,334.00	0.00	19,960,334.00	AA+	0.41
0.000% Due 10-17-16 FEDERAL HOME LOAN BANK 0.450% Due 10-18-16			10,000,000	99.99	9,998,600.00	99.99	9,999,100.00	24,000.00	10,023,100.00	AA+	0.20
6.430% Due 10-10-10 FEDERAL HOME LOAN BANK 0.400% Due 10-28-16			20,000,000	100.00	20,000,000.00	99.92	19,984,360.00	444.44	19,984,804.44	AA+	0.41
FARM CREDIT DISCOUNT NOTE 0.000% Due 11-01-16			3,000,000	99.72	2,991,640.00	99.75	2,992,599.90	0.00	2,992,599.90	AA+	0.06
FARM CREDIT DISCOUNT NOTE 0.000% Due 11-04-16			15,000,000	99.72	14,957,800.00	99.75	14,962,399.50	0.00	14,962,399.50	AA+	0.31
0.540% Due 11-07-16	05-09-16	100.00	1,000,000	100.00	1,000,000.00	99.95	999,531.00	2,595.00	1,002,126.00	AA+	0.02
0.540% Due 11-07-16	05-09-16	100.00	1,000,000	100.00	1,000,000.00	99.95	999,531.00	2,595.00	1,002,126.00	AA+	0.02
FEDERAL FARM CREDIT BANK-A 0.540% Due 11-07-16	05-09-16	100.00	1,000,000	100.00	1,000,000.00	99.95	999,531.00	2,595.00	1,002,126.00	AA+	0.02

Security	Call Date One	Call Price One	Quantity	Unit Cost	Total Cost	Market Price	Market Value	Accrued Interest	Market Value + Accrued Interest	S&P	Pct Assets
FEDERAL FARM CREDIT BANK-A	05-09-16	100.00	2,000,000	100.00	2,000,000.00	99.95	1,999,062.00	5,190.00	2,004,252.00	AA+	0.04
0.540% Due 11-07-16 FARM CREDIT DISCOUNT NOTE 0.000% Due 11-23-16			25,000,000	99.70	24,925,666.67	99.72	24,931,000.00	0.00	24,931,000.00	AA+	0.51
FEDERAL HOME LOAN BANK 0.625% Due 11-23-16			5,000,000	99.96	4,998,000.00	100.06	5,002,825.00	13,628.47	5,016,453.47	AA+	0.10
FEDERAL HOME LOAN BANK 0.625% Due 11-23-16			10,000,000	99.96	9,996,000.00	100.06	10,005,650.00	27,256.94	10,032,906.94	AA+	0.20
FEDERAL HOME LOAN BANK 0.625% Due 11-23-16			10,000,000	99.96	9,996,000.00	100.06	10,005,650.00	27,256.94	10,032,906.94	AA+	0.20
FEDERAL HOME LOAN BANK 0.625% Due 11-23-16			10,000,000	99.96	9,996,000.00	100.06	10,005,650.00	27,256.94	10,032,906.94	AA+	0.20
FEDERAL HOME LOAN BANK 0.625% Due 12-28-16			10,000,000	99.71	9,971,400.00	100.06	10,006,270.00	21,180.56	10,027,450.56	AA+	0.20
FEDERAL HOME LOAN BANK 0.625% Due 12-28-16			10,000,000	99.71	9,971,400.00	100.06	10,006,270.00	21,180.56	10,027,450.56	AA+	0.20
FEDERAL HOME LOAN MORTGAGE CORPORATION			5,000,000	99.82	4,991,250.00	99.95	4,997,380.00	6,527.78	5,003,907.78	AA+	0.10
0.500% Due 01-27-17 FEDERAL HOME LOAN MORTGAGE CORPORATION			10,000,000	99.82	9,982,500.00	99.95	9,994,760.00	13,055.56	10,007,815.56	AA+	0.20
0.500% Due 01-27-17 FARM CREDIT DISCOUNT NOTE 0.000% Due 02-07-17			4,337,000	99.49	4,314,809.02	99.53	4,316,543.67	0.00	4,316,543.67	AA+	0.09
FEDERAL HOME LOAN MORTGAGE CORPORATION 0.875% Due 02-22-17			25,000,000	99.84	24,959,750.00	100.21	25,052,325.00	41,319.44	25,093,644.44	AA+	0.51
FEDERAL HOME LOAN MORTGAGE CORPORATION 1.000% Due 03-08-17			15,000,000	100.00	15,000,600.00	100.31	15,046,980.00	9,166.67	15,056,146.67	AA+	0.31
FEDERAL HOME LOAN BANK-1 0.850% Due 04-17-17	10-17-16	100.00	10,000,000	100.00	10,000,000.00	100.07	10,007,220.00	3,069.44	10,010,289.44	AA+	0.20
FEDERAL NATIONAL MORTGAGE ASSOCIATION 0.750% Due 04-20-17			10,000,000	99.65	9,965,100.00	100.07	10,006,840.00	2,083.33	10,008,923.33	AA+	0.20
FEDERAL HOME LOAN BANK 0.875% Due 05-24-17			10,000,000	99.81	9,980,700.00	100.21	10,021,220.00	37,916.67	10,059,136.67	AA+	0.20
FEDERAL HOME LOAN BANK 0.875% Due 05-24-17			15,000,000	99.81	14,971,050.00	100.21	15,031,830.00	56,875.00	15,088,705.00	AA+	0.31
FEDERAL HOME LOAN BANK-1 0.750% Due 05-25-17	11-25-16	100.00	20,000,000	100.00	20,000,000.00	100.01	20,001,840.00	0.00	20,001,840.00	AA+	0.41
FEDERAL HOME LOAN BANK 0.625% Due 05-30-17			13,000,000	99.92	12,989,210.00	99.98	12,997,478.00	33,854.17	13,031,332.17	AA+	0.27
FEDERAL HOME LOAN BANK 0.625% Due 05-30-17			10,000,000	99.92	9,991,700.00	99.98	9,998,060.00	26,041.67	10,024,101.67	AA+	0.20
FEDERAL HOME LOAN BANK 0.625% Due 05-30-17			10,000,000	99.92	9,991,700.00	99.98	9,998,060.00	26,041.67	10,024,101.67	AA+	0.20

	Call	Call							Market Value		
Security	Date One	Price One	Quantity	Unit Cost	Total Cost	Market Price	Market Value	Accrued Interest	+ Accrued Interest	S&P	Pct Assets
FEDERAL HOME LOAN MORTGAGE CORPORATION			15,000,000	99.48	14,922,450.00	100.25	15,038,250.00	50,416.67	15,088,666.67	AA+	0.31
1.000% Due 06-29-17 FEDERAL HOME LOAN BANK-1 0.800% Due 07-28-17	07-28-16	100.00	10,000,000	100.00	10,000,000.00	99.83	9,982,970.00	20,444.44	10,003,414.44	AA+	0.20
FEDERAL HOME LOAN BANK-1 0.800% Due 07-28-17	07-28-16	100.00	5,000,000	100.00	5,000,000.00	99.83	4,991,485.00	10,222.22	5,001,707.22	AA+	0.10
FEDERAL HOME LOAN BANK-1 0.800% Due 07-28-17	07-28-16	100.00	5,000,000	100.00	5,000,000.00	99.83	4,991,485.00	10,222.22	5,001,707.22	AA+	0.10
FEDERAL HOME LOAN BANK-1 1.250% Due 07-28-17	07-28-16	100.00	5,000,000	100.40	5,020,200.00	100.18	5,008,935.00	15,972.22	5,024,907.22	AA+	0.10
FEDERAL HOME LOAN BANK 0.750% Due 08-28-17			10,000,000	99.78	9,977,600.00	100.04	10,004,010.00	12,916.67	10,016,926.67	AA+	0.20
FEDERAL HOME LOAN BANK 0.750% Due 08-28-17			10,000,000	99.78	9,977,600.00	100.04	10,004,010.00	12,916.67	10,016,926.67	AA+	0.20
FEDERAL HOME LOAN MORTGAGE CORPORATION	06-08-16	100.00	5,000,000	100.00	5,000,000.00	99.96	4,997,785.00	7,222.22	5,005,007.22	AA+	0.10
1.000% Due 09-08-17 FEDERAL HOME LOAN MORTGAGE CORPORATION	06-08-16	100.00	5,000,000	100.00	5,000,000.00	99.96	4,997,785.00	7,222.22	5,005,007.22	AA+	0.10
1.000% Due 09-08-17 FEDERAL NATIONAL MORTGAGE ASSOCIATION			10,000,000	100.39	10,038,750.00	100.37	10,037,400.00	11,111.11	10,048,511.11	AA+	0.20
1.000% Due 09-20-17 FEDERAL NATIONAL MORTGAGE ASSOCIATION			10,000,000	100.26	10,025,800.00	100.37	10,037,400.00	11,111.11	10,048,511.11	AA+	0.20
1.000% Due 09-20-17 FEDERAL NATIONAL MORTGAGE ASSOCIATION			10,000,000	100.24	10,024,300.00	100.37	10,037,400.00	11,111.11	10,048,511.11	AA+	0.20
1.000% Due 09-20-17 FEDERAL NATIONAL MORTGAGE ASSOCIATION-1	09-26-16	100.00	2,550,000	101.91	2,598,832.50	100.50	2,562,857.10	4,816.67	2,567,673.77	AA+	0.05
2.000% Due 09-26-17 FEDERAL HOME LOAN MORTGAGE CORPORATION			5,000,000	100.00	5,000,000.00	100.38	5,018,995.00	4,583.33	5,023,578.33	AA+	0.10
1.000% Due 09-27-17 FEDERAL HOME LOAN MORTGAGE CORPORATION			10,500,000	100.26	10,527,300.00	100.38	10,539,889.50	9,625.00	10,549,514.50	AA+	0.21
1.000% Due 09-27-17 FEDERAL HOME LOAN MORTGAGE CORPORATION			25,000,000	100.26	25,065,000.00	100.38	25,094,975.00	22,916.67	25,117,891.67	AA+	0.51
1.000% Due 09-27-17 FEDERAL HOME LOAN MORTGAGE CORPORATION			10,000,000	100.27	10,026,900.00	100.38	10,037,990.00	9,166.67	10,047,156.67	AA+	0.20
1.000% Due 09-27-17 FEDERAL NATIONAL MORTGAGE ASSOCIATION			20,000,000	99.64	19,928,600.00	100.36	20,071,960.00	18,333.33	20,090,293.33	AA+	0.41
1.000% Due 09-27-17											

	Call	Call					•• • •		Market Value		
Security	Date One	Price One	Quantity	Unit Cost	Total Cost	Market Price	Market Value	Accrued Interest	+ Accrued Interest	S&P	Pct Assets
FEDERAL NATIONAL MORTGAGE ASSOCIATION 1.000% Due 09-27-17			10,000,000	99.64	9,964,300.00	100.36	10,035,980.00	9,166.67	10,045,146.67	AA+	0.20
FEDERAL FARM CREDIT BANK-A 0.810% Due 09-28-17	05-09-16	100.00	7,500,000	100.00	7,500,000.00	99.82	7,486,680.00	5,400.00	7,492,080.00	AA+	0.15
FEDERAL FARM CREDIT BANK-A 0.810% Due 09-28-17	05-09-16	100.00	7,500,000	100.00	7,500,000.00	99.82	7,486,680.00	5,400.00	7,492,080.00	AA+	0.15
FEDERAL HOME LOAN MORTGAGE CORPORATION-B 1.000% Due 09-28-17	06-28-16	100.00	6,306,000	99.99	6,305,684.70	100.03	6,307,790.90	5,605.33	6,313,396.24	AA+	0.13
FEDERAL HOME LOAN BANK 0.625% Due 10-26-17			5,000,000	99.78	4,989,150.00	99.82	4,990,845.00	347.22	4,991,192.22	AA+	0.10
FEDERAL HOME LOAN BANK 0.625% Due 10-26-17			20,000,000	99.78	19,956,600.00	99.82	19,963,380.00	1,388.89	19,964,768.89	AA+	0.41
FEDERAL HOME LOAN BANK 0.625% Due 10-26-17			25,000,000	99.78	24,945,750.00	99.82	24,954,225.00	1,736.11	24,955,961.11	AA+	0.51
FEDERAL NATIONAL MORTGAGE ASSOCIATION 0.875% Due 10-26-17			7,000,000	99.99	6,999,650.00	100.17	7,011,578.00	680.56	7,012,258.56	AA+	0.14
FEDERAL NATIONAL MORTGAGE ASSOCIATION 0.875% Due 10-26-17			5,000,000	99.99	4,999,750.00	100.17	5,008,270.00	486.11	5,008,756.11	AA+	0.10
FEDERAL HOME LOAN MORTGAGE CORPORATION			5,000,000	100.00	5,000,000.00	99.85	4,992,670.00	312.50	4,992,982.50	AA+	0.10
0.750% Due 10-27-17 FEDERAL HOME LOAN MORTGAGE CORPORATION			5,000,000	100.00	5,000,000.00	99.85	4,992,670.00	312.50	4,992,982.50	AA+	0.10
0.750% Due 10-27-17 FEDERAL HOME LOAN MORTGAGE CORPORATION			10,000,000	100.00	10,000,000.00	99.85	9,985,340.00	625.00	9,985,965.00	AA+	0.20
0.750% Due 10-27-17 FEDERAL HOME LOAN MORTGAGE CORPORATION-1	05-27-16	100.00	5,000,000	100.00	5,000,000.00	100.00	5,000,170.00	20,187.50	5,020,357.50	AA+	0.10
0.950% Due 11-27-17 FEDERAL HOME LOAN MORTGAGE CORPORATION-1	05-27-16	100.00	10,000,000	100.00	10,000,000.00	100.00	10,000,340.00	40,375.00	10,040,715.00	AA+	0.20
0.950% Due 11-27-17 FEDERAL HOME LOAN MORTGAGE CORPORATION-B	05-28-16	100.00	5,000,000	100.00	5,000,000.00	100.02	5,000,995.00	21,111.11	5,022,106.11	AA+	0.10
1.000% Due 11-28-17 FEDERAL NATIONAL MORTGAGE ASSOCIATION-B	06-12-16	100.00	10,000,000	100.00	10,000,000.00	100.00	10,000,190.00	38,333.33	10,038,523.33	AA+	0.20
1.000% Due 12-12-17 FEDERAL HOME LOAN MORTGAGE CORPORATION 1.000% Due 12-15-17			5,000,000	99.90	4,994,850.00	100.30	5,014,835.00	18,750.00	5,033,585.00	AA+	0.10

	Call	Call			T				Market Value		5.4
Security	Date One	Price One	Quantity	Unit Cost	Total Cost	Market Price	Market Value	Accrued Interest	+ Accrued Interest	S&P	Pct Assets
FEDERAL HOME LOAN MORTGAGE CORPORATION			10,000,000	99.90	9,989,700.00	100.30	10,029,670.00	37,500.00	10,067,170.00	AA+	0.20
1.000% Due 12-15-17 FEDERAL HOME LOAN MORTGAGE CORPORATION 1.000% Due 12-15-17			25,000,000	99.90	24,974,250.00	100.30	25,074,175.00	93,750.00	25,167,925.00	AA+	0.51
FEDERAL HOME LOAN BANK 1.000% Due 12-19-17			5,000,000	100.00	5,000,000.00	100.32	5,015,855.00	18,194.44	5,034,049.44	AA+	0.10
FEDERAL HOME LOAN BANK 1.000% Due 12-19-17			5,000,000	100.00	5,000,000.00	100.32	5,015,855.00	18,194.44	5,034,049.44	AA+	0.10
FEDERAL HOME LOAN BANK 1.000% Due 12-19-17			5,000,000	100.00	5,000,000.00	100.32	5,015,855.00	18,194.44	5,034,049.44	AA+	0.10
FEDERAL HOME LOAN BANK 1.000% Due 12-19-17			10,000,000	100.00	10,000,000.00	100.32	10,031,710.00	36,388.89	10,068,098.89	AA+	0.20
FEDERAL HOME LOAN BANK 1.000% Due 12-19-17			10,000,000	100.00	10,000,000.00	100.32	10,031,710.00	36,388.89	10,068,098.89	AA+	0.20
FEDERAL NATIONAL MORTGAGE ASSOCIATION 0.875% Due 12-20-17			10,000,000	99.55	9,955,500.00	100.11	10,011,220.00	31,597.22	10,042,817.22	AA+	0.20
FEDERAL HOME LOAN MORTGAGE CORPORATION-1 1.000% Due 01-29-18	07-29-16	100.00	10,000,000	100.00	10,000,000.00	100.02	10,001,730.00	25,277.78	10,027,007.78	AA+	0.20
FEDERAL HOME LOAN MORTGAGE CORPORATION-1 1.000% Due 01-29-18	07-29-16	100.00	10,000,000	100.00	10,000,000.00	100.02	10,001,730.00	25,277.78	10,027,007.78	AA+	0.20
FEDERAL HOME LOAN MORTGAGE CORPORATION-1 1.000% Due 01-29-18	07-29-16	100.00	5,000,000	100.00	5,000,000.00	100.02	5,000,865.00	12,638.89	5,013,503.89	AA+	0.10
FEDERAL NATIONAL MORTGAGE ASSOCIATION			5,000,000	99.72	4,986,150.00	100.07	5,003,730.00	9,965.28	5,013,695.28	AA+	0.10
0.875% Due 02-08-18 FEDERAL HOME LOAN MORTGAGE CORPORATION-1	08-22-16	100.00	20,000,000	100.45	20,089,728.00	100.32	20,063,940.00	56,666.67	20,120,606.67	AA+	0.41
1.500% Due 02-22-18 FEDERAL HOME LOAN MORTGAGE CORPORATION-B	05-26-16	100.00	15,000,000	100.00	15,000,000.00	100.00	15,000,735.00	70,583.33	15,071,318.33	AA+	0.31
1.100% Due 02-26-18 FEDERAL HOME LOAN MORTGAGE CORPORATION-B	05-26-16	100.00	10,000,000	100.00	10,000,000.00	100.00	10,000,490.00	47,055.56	10,047,545.56	AA+	0.20
1.100% Due 02-26-18 FEDERAL HOME LOAN MORTGAGE CORPORATION-B	05-26-16	100.00	5,000,000	100.00	5,000,000.00	99.95	4,997,395.00	9,333.33	5,006,728.33	AA+	0.10
1.050% Due 02-26-18 FEDERAL HOME LOAN MORTGAGE CORPORATION-B	05-26-16	100.00	5,000,000	100.00	5,000,000.00	99.95	4,997,395.00	9,333.33	5,006,728.33	AA+	0.10
1.050% Due 02-26-18 FEDERAL HOME LOAN BANK 0.875% Due 03-19-18			10,000,000	99.97	9,996,900.00	100.12	10,011,570.00	9,965.28	10,021,535.28	AA+	0.20

	Call	Call		11.5	T ()				Market Value		5.4
Security	Date One	Price One	Quantity	Unit Cost	Total Cost	Market Price	Market Value	Accrued Interest	+ Accrued Interest	S&P	Pct Assets
FEDERAL HOME LOAN BANK 0.875% Due 03-19-18			10,000,000	99.97	9,996,900.00	100.12	10,011,570.00	9,965.28	10,021,535.28	AA+	0.20
FEDERAL NATIONAL MORTGAGE			10,000,000	99.80	9,980,000.00	100.06	10,005,880.00	7,777.78	10,013,657.78	AA+	0.20
0.875% Due 03-28-18 FEDERAL NATIONAL MORTGAGE ASSOCIATION-B	06-28-16	100.00	2,500,000	100.00	2,500,000.00	100.01	2,500,200.00	2,500.00	2,502,700.00	AA+	0.05
1.125% Due 03-28-18 FEDERAL HOME LOAN MORTGAGE CORPORATION			15,000,000	99.84	14,976,450.00	99.87	14,979,855.00	6,562.50	14,986,417.50	AA+	0.31
0.750% Due 04-09-18 FEDERAL HOME LOAN BANK 1.125% Due 04-25-18			10,000,000	99.95	9,995,400.00	100.65	10,065,190.00	1,562.50	10,066,752.50	AA+	0.21
FEDERAL HOME LOAN BANK 1.125% Due 04-25-18			5,000,000	99.95	4,997,700.00	100.65	5,032,595.00	781.25	5,033,376.25	AA+	0.10
FEDERAL HOME LOAN BANK 1.125% Due 04-25-18			5,000,000	99.94	4,997,250.00	100.65	5,032,595.00	781.25	5,033,376.25	AA+	0.10
FEDERAL HOME LOAN BANK 1.125% Due 04-25-18			10,000,000	99.95	9,995,400.00	100.65	10,065,190.00	1,562.50	10,066,752.50	AA+	0.21
FEDERAL HOME LOAN BANK 1.125% Due 04-25-18			10,000,000	99.95	9,995,400.00	100.65	10,065,190.00	1,562.50	10,066,752.50	AA+	0.21
FEDERAL HOME LOAN BANK 1.125% Due 04-25-18			10,000,000	99.95	9,995,400.00	100.65	10,065,190.00	1,562.50	10,066,752.50	AA+	0.21
FEDERAL HOME LOAN MORTGAGE CORPORATION-B	07-26-16	100.00	5,000,000	100.00	5,000,000.00	100.01	5,000,335.00	583.33	5,000,918.33	AA+	0.10
1.050% Due 04-26-18 FEDERAL HOME LOAN MORTGAGE CORPORATION-B	07-26-16	100.00	5,000,000	100.00	5,000,000.00	100.01	5,000,335.00	583.33	5,000,918.33	AA+	0.10
1.050% Due 04-26-18 FEDERAL HOME LOAN MORTGAGE CORPORATION-B	07-26-16	100.00	5,000,000	100.00	5,000,000.00	100.01	5,000,335.00	583.33	5,000,918.33	AA+	0.10
1.050% Due 04-26-18 FEDERAL HOME LOAN MORTGAGE CORPORATION-B	07-27-16	100.00	5,000,000	100.00	5,000,000.00	100.01	5,000,340.00	437.50	5,000,777.50	AA+	0.10
1.050% Due 04-27-18 FEDERAL HOME LOAN MORTGAGE CORPORATION-B	07-27-16	100.00	5,000,000	100.00	5,000,000.00	100.01	5,000,340.00	437.50	5,000,777.50	AA+	0.10
1.050% Due 04-27-18 FEDERAL HOME LOAN MORTGAGE CORPORATION-B	07-27-16	100.00	5,000,000	100.00	5,000,000.00	100.01	5,000,340.00	437.50	5,000,777.50	AA+	0.10
1.050% Due 04-27-18 FEDERAL HOME LOAN MORTGAGE CORPORATION-B	07-27-16	100.00	5,000,000	100.00	5,000,000.00	100.01	5,000,340.00	437.50	5,000,777.50	AA+	0.10
1.050% Due 04-27-18 FEDERAL NATIONAL MORTGAGE ASSOCIATION-B 1.000% Due 04-30-18	07-30-16	100.00	2,500,000	100.00	2,500,000.00	100.01	2,500,265.00	0.00	2,500,265.00	AA+	0.05

	Call	Call		11.2	T . (.)	Marilari	Marilant	A	Market Value		Dat
Security	Date One	Price One	Quantity	Unit Cost	Total Cost	Market Price	Market Value	Accrued Interest	+ Accrued Interest	S&P	Pct Assets
FEDERAL NATIONAL MORTGAGE ASSOCIATION-B	07-30-16	100.00	2,500,000	100.00	2,500,000.00	100.01	2,500,265.00	0.00	2,500,265.00	AA+	0.05
1.000% Due 04-30-18 FEDERAL NATIONAL MORTGAGE ASSOCIATION-B	07-30-16	100.00	2,500,000	100.00	2,500,000.00	100.01	2,500,265.00	0.00	2,500,265.00	AA+	0.05
1.000% Due 04-30-18 FEDERAL NATIONAL MORTGAGE ASSOCIATION			10,000,000	99.79	9,978,600.00	100.11	10,010,810.00	38,645.83	10,049,455.83	AA+	0.20
0.875% Due 05-21-18 FEDERAL NATIONAL MORTGAGE ASSOCIATION			5,000,000	99.79	4,989,300.00	100.11	5,005,405.00	19,322.92	5,024,727.92	AA+	0.10
0.875% Due 05-21-18 FEDERAL NATIONAL MORTGAGE ASSOCIATION			5,000,000	99.79	4,989,300.00	100.11	5,005,405.00	19,322.92	5,024,727.92	AA+	0.10
0.875% Due 05-21-18 FEDERAL NATIONAL MORTGAGE ASSOCIATION			8,000,000	99.79	7,982,880.00	100.11	8,008,648.00	30,916.67	8,039,564.67	AA+	0.16
0.875% Due 05-21-18 FEDERAL HOME LOAN MORTGAGE CORPORATION-1			10,000,000	100.00	10,000,000.00	100.65	10,065,070.00	44,444.44	10,109,514.44	AA+	0.21
1.250% Due 06-22-18 FEDERAL HOME LOAN MORTGAGE CORPORATION-1			5,000,000	100.00	5,000,000.00	100.65	5,032,535.00	22,222.22	5,054,757.22	AA+	0.10
1.250% Due 06-22-18 FEDERAL NATIONAL MORTGAGE ASSOCIATION			10,000,000	99.82	9,981,700.00	100.51	10,051,130.00	31,250.00	10,082,380.00	AA+	0.20
1.125% Due 07-20-18 FEDERAL NATIONAL MORTGAGE ASSOCIATION	09-14-16	100.00	5,000,000	101.00	5,050,000.00	100.38	5,019,220.00	11,180.56	5,030,400.56	AA+	0.10
1.750% Due 09-14-18 FEDERAL NATIONAL MORTGAGE ASSOCIATION	09-14-16	100.00	5,000,000	101.00	5,050,000.00	100.38	5,019,220.00	11,180.56	5,030,400.56	AA+	0.10
1.750% Due 09-14-18 FEDERAL NATIONAL MORTGAGE ASSOCIATION	09-14-16	100.00	5,000,000	101.00	5,050,000.00	100.38	5,019,220.00	11,180.56	5,030,400.56	AA+	0.10
1.750% Due 09-14-18 FEDERAL NATIONAL MORTGAGE ASSOCIATION	09-14-16	100.00	5,000,000	101.00	5,050,000.00	100.38	5,019,220.00	11,180.56	5,030,400.56	AA+	0.10
1.750% Due 09-14-18 FEDERAL HOME LOAN MORTGAGE CORPORATION-B	06-28-16	100.00	5,000,000	100.00	5,000,000.00	100.01	5,000,485.00	5,333.33	5,005,818.33	AA+	0.10
1.200% Due 09-28-18 FEDERAL HOME LOAN MORTGAGE CORPORATION-B	06-28-16	100.00	10,000,000	100.00	10,000,000.00	100.01	10,000,970.00	10,666.67	10,011,636.67	AA+	0.20
1.200% Due 09-28-18 FEDERAL HOME LOAN MORTGAGE CORPORATION-B 1.200% Due 09-28-18	06-28-16	100.00	5,000,000	100.00	5,000,000.00	100.01	5,000,485.00	5,333.33	5,005,818.33	AA+	0.10
										~ .	

	Call	Call							Market Value		
Security	Date One	Price One	Quantity	Unit Cost	Total Cost	Market Price	Market Value	Accrued Interest	+ Accrued Interest	S&P	Pct Assets
FEDERAL NATIONAL MORTGAGE	10-19-16	100.00	5,000,000	100.70	5,035,075.00	100.31	5,015,715.00	2,100.69	5,017,815.69	AA+	0.10
1.375% Due 10-19-18 FEDERAL NATIONAL MORTGAGE ASSOCIATION-1	10-19-16	100.00	5,000,000	100.70	5,035,075.00	100.31	5,015,715.00	2,100.69	5,017,815.69	AA+	0.10
1.375% Due 10-19-18 FEDERAL NATIONAL MORTGAGE ASSOCIATION-B	07-29-16	100.00	5,000,000	100.00	5,000,000.00	99.87	4,993,450.00	156.25	4,993,606.25	AA+	0.10
1.125% Due 10-29-18 FEDERAL NATIONAL MORTGAGE ASSOCIATION-B	07-29-16	100.00	5,000,000	100.00	5,000,000.00	99.87	4,993,450.00	156.25	4,993,606.25	AA+	0.10
1.125% Due 10-29-18 FEDERAL NATIONAL MORTGAGE ASSOCIATION-B	07-29-16	100.00	5,000,000	100.00	5,000,000.00	99.87	4,993,450.00	156.25	4,993,606.25	AA+	0.10
1.125% Due 10-29-18 FEDERAL NATIONAL MORTGAGE ASSOCIATION-B	07-29-16	100.00	5,000,000	100.00	5,000,000.00	99.87	4,993,450.00	156.25	4,993,606.25	AA+	0.10
1.125% Due 10-29-18 FEDERAL NATIONAL MORTGAGE ASSOCIATION-B	07-29-16	100.00	10,000,000	100.00	10,000,000.00	99.87	9,986,900.00	312.50	9,987,212.50	AA+	0.20
1.125% Due 10-29-18 FEDERAL NATIONAL MORTGAGE ASSOCIATION			10,000,000	99.85	9,985,100.00	100.44	10,044,260.00	42,500.00	10,086,760.00	AA+	0.20
1.125% Due 12-14-18 FEDERAL NATIONAL MORTGAGE ASSOCIATION-1	02-22-17	100.00	10,000,000	100.73	10,073,250.00	100.68	10,068,460.00	30,694.44	10,099,154.44	AA+	0.21
1.625% Due 02-22-19 FEDERAL NATIONAL MORTGAGE ASSOCIATION-1	02-22-17	100.00	5,000,000	100.98	5,049,206.25	100.68	5,034,230.00	15,347.22	5,049,577.22	AA+	0.10
1.625% Due 02-22-19 FEDERAL NATIONAL MORTGAGE ASSOCIATION-1	09-22-16	100.00	10,000,000	100.60	10,059,700.00	100.51	10,051,130.00	21,111.11	10,072,241.11	AA+	0.20
2.000% Due 03-22-19 FEDERAL HOME LOAN MORTGAGE CORPORATION-1	09-28-16	100.00	5,000,000	100.00	5,000,000.00	100.00	5,000,210.00	5,555.56	5,005,765.56	AA+	0.10
1.250% Due 03-28-19 FEDERAL HOME LOAN MORTGAGE CORPORATION-B	06-29-16	100.00	10,000,000	100.00	10,000,000.00	100.01	10,000,610.00	12,055.56	10,012,665.56	AA+	0.20
1.400% Due 03-29-19 FEDERAL NATIONAL MORTGAGE ASSOCIATION			5,000,000	99.95	4,997,350.00	102.17	5,108,260.00	31,597.22	5,139,857.22	AA+	0.10
1.750% Due 06-20-19 FEDERAL NATIONAL MORTGAGE ASSOCIATION			5,000,000	99.44	4,971,850.00	102.16	5,107,900.00	11,666.67	5,119,566.67	AA+	0.10
1.750% Due 09-12-19 FEDERAL NATIONAL MORTGAGE ASSOCIATION 1.750% Due 09-12-19			5,000,000	99.44	4,971,850.00	102.16	5,107,900.00	11,666.67	5,119,566.67	AA+	0.10

	Call	Call				•• • •			Market Value		
Security	Date One	Price One	Quantity	Unit Cost	Total Cost	Market Price	Market Value	Accrued Interest	+ Accrued Interest	S&P	Pct Assets
FEDERAL NATIONAL MORTGAGE ASSOCIATION			7,500,000	99.55	7,466,550.00	102.12	7,658,940.00	56,875.00	7,715,815.00	AA+	0.16
1.750% Due 11-26-19 FEDERAL NATIONAL MORTGAGE ASSOCIATION			10,000,000	99.90	9,989,900.00	101.72	10,172,230.00	44,687.50	10,216,917.50	AA+	0.21
1.625% Due 01-21-20 FEDERAL NATIONAL MORTGAGE ASSOCIATION			10,000,000	99.65	9,965,100.00	101.01	10,100,980.00	53,333.33	10,154,313.33	AA+	0.21
1.500% Due 06-22-20 FEDERAL NATIONAL MORTGAGE ASSOCIATION			5,000,000	99.91	4,995,350.00	100.62	5,031,120.00	31,250.00	5,062,370.00	AA+	0.10
1.500% Due 11-30-20		2	2,589,904,000	2	2,587,339,458.42	:	2,591,185,354.14	2,361,490.06	2,593,546,844.20	-	52.85
US INSTRUMENTALITIES INTL BK RECON & DEVELOP 0.875% Due 07-19-18			15,000,000	99.82	14,973,450.00	99.86	14,978,745.00	4,010.42	14,982,755.42	AAA	0.31
INTL BK RECON & DEVELOP 0.875% Due 07-19-18			15,000,000	99.82	14,973,450.00	99.86	14,978,745.00	4,010.42	14,982,755.42	AAA	0.31
INTL BK RECON & DEVELOP 1.250% Due 04-26-19	04-26-17	100.00	2,500,000	100.00	2,500,000.00	99.96	2,498,942.50	347.22	2,499,289.72	AAA	0.05
INTL BK RECON & DEVELOP 1.250% Due 04-26-19	04-26-17	100.00	2,500,000	100.00	2,500,000.00	99.96	2,498,942.50	347.22	2,499,289.72	AAA	0.05
INTL BK RECON & DEVELOP 1.250% Due 04-26-19	04-26-17	100.00	2,500,000	100.00	2,500,000.00	99.96	2,498,942.50	347.22	2,499,289.72	AAA	0.05
INTL BK RECON & DEVELOP 1,250% Due 04-26-19	04-26-17	100.00	2,500,000	100.00	2,500,000.00	99.96	2,498,942.50	347.22	2,499,289.72	AAA	0.05
INTL BK RECON & DEVELOP 1.625% Due 03-09-21			20,000,000	99.85	19,969,400.00	100.69	20,138,620.00	46,041.67	20,184,661.67	AAA	0.41
1.023 / Due 03-03-21			60,000,000		59,916,300.00		60,091,880.00	55,451.39	60,147,331.39	-	1.23
FLOATING RATE SECURITIES APPLE INC.			20,000,000	100.00	20,000,000.00	100.00	20,000,000.00	32,315.67	20,032,315.67	AA+	0.41
0.669% Due 05-03-16 TORONTO-DOMINION BANK FLOAT			20,000,000	100.00	20,000,000.00	100.02	20,004,200.00	7,554.14	20,011,754.14	AA-	0.41
0.800% Due 07-13-16 BANK OF MONTREAL-FLOATER			7,000,000	100.00	7,000,000.00	100.10	7,006,944.00	3,349.35	7,010,293.35	A+	0.14
1.148% Due 07-15-16 TORONTO DOMINION BANK			35,000,000	100.00	35,000,000.00	100.15	35,052,045.00	55,413.94	35,107,458.94	AA-	0.71
1.096% Due 09-09-16 COCA-COLA CO./THE			10,000,000	100.00	10,000,000.00	100.01	10,001,420.00	17,691.22	10,019,111.22	AA-	0.20
0.716% Due 11-01-16 PROCTER & GAMBLE CO FLOATER			4,000,000	100.00	4,000,000.00	100.04	4,001,608.00	6,681.24	4,008,289.24	AA-	0.08
0.699% Due 11-04-16 TORONTO-DOMINION BANK			20,000,000	100.00	20,000,000.00	100.00	19,999,560.00	11,373.50	20,010,933.50	AA-	0.41
0.890% Due 01-06-17 GENERAL ELECTRIC CAPITAL CORP. 0.909% Due 01-09-17			7,000,000	100.00	7,000,000.00	100.18	7,012,649.00	3,710.93	7,016,359.93	AA+ 23	0.14

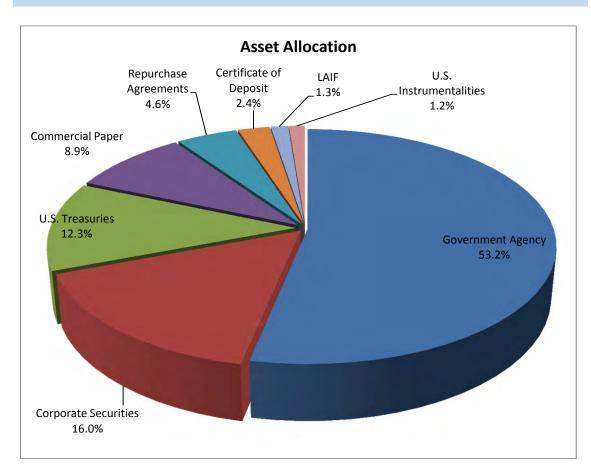
	Call Date	Call Price		Unit	Total	Market	Market	Accrued	Market Value		Pct
Security	One	One	Quantity	Cost	Cost	Price	Value	Interest	Accrued Interest	S&P	Assets
BERKSHIRE HATHAWAY FIN 0.779% Due 01-10-17			15,000,000	100.00	15,000,000.00	100.05	15,008,130.00	6,490.00	15,014,620.00	AA	0.31
EXXON MOBIL CORPORATION			25,000,000	100.00	25,000,000.00	99.97	24,991,700.00	21,525.76	25,013,225.76	AA+	0.51
0.674% Due 03-15-17 BANK OF NOVA SCOTIA 0.939% Due 04-11-17			25,000,000	100.00	25,000,000.00	99.95	24,988,700.00	12,386.94	25,001,086.94	A+	0.51
GENERAL ELECTRIC CAPITAL CORP. 0.898% Due 05-15-17			3,000,000	100.00	3,000,000.00	100.15	3,004,554.00	5,613.75	3,010,167.75	AA+	0.06
ORACLE CORP FLOATER			25,000,000	100.00	25,000,000.00	100.08	25,019,900.00	13,202.64	25,033,102.64	AA-	0.51
0.827% Due 07-07-17 PNC BANK NA-1	08-01-16	100.00	5,000,000	100.00	5,000,000.00	99.71	4,985,285.00	11,317.83	4,996,602.83	А	0.10
0.916% Due 08-01-17 WELLS FARGO BANK NA			15,000,000	100.00	15,000,000.00	100.13	15,019,860.00	26,428.50	15,046,288.50	AA-	0.31
1.175% Due 09-07-17 HOME DEPOT INC FLOATER			5,000,000	100.00	5,000,000.00	100.43	5,021,315.00	6,274.06	5,027,589.06	А	0.10
1.004% Due 09-15-17 CHEVRON CORP			15,000,000	100.00	15,000,000.00	99.72	14,958,330.00	23,974.42	14,982,304.42	AA-	0.31
0.788% Due 11-15-17 TOYOTA MOTOR CREDIT			5,000,000	100.00	5,000,000.00	99.87	4,993,595.00	2,377.00	4,995,972.00	AA-	0.10
CORPFLOATER 0.951% Due 01-12-18											
US BANK NA CINCINNATI 0.936% Due 01-26-18			12,000,000	100.00	12,000,000.00	99.95	11,993,592.00	1,247.80	11,994,839.80	AA-	0.24
IBM CORP FLOAT			10,000,000	100.00	10,000,000.00	99.62	9,962,350.00	18,904.67	9,981,254.67	AA-	0.20
0.810% Due 02-06-18 APPLE INC.			15,000,000	100.00	15,000,000.00	100.02	15,002,925.00	31,486.75	15,034,411.75	AA+	0.31
0.869% Due 05-03-18 APPLE INC.			10,000,000	100.08	10,008,400.00	100.02	10,001,950.00	20,991.17	10,022,941.17	AA+	0.20
0.869% Due 05-03-18 APPLE INC.			5,000,000	100.08	5,004,200.00	100.02	5,000,975.00	10,495.58	5,011,470.58	AA+	0.10
0.869% Due 05-03-18 MERCK & CO INC.			10,000,000	100.00	10,000,000.00	100.33	10,033,200.00	19,564.00	10,052,764.00	AA	0.20
0.978% Due 05-18-18 CISCO SYSTEMS INC			10,000,000	100.00	10,000,000.00	100.24	10,023,630.00	12,060.31	10,035,690.31	AA-	0.20
0.944% Due 06-15-18 ROYAL BANK OF CANADA			10,000,000	100.00	10,000,000.00	99.76	9,975,830.00	0.00	9,975,830.00	AA-	0.20
1.178% Due 07-30-18 BANK OF NY MELLON CORP			5,000,000	100.00	5,000,000.00	99.69	4,984,445.00	15,088.69	4,999,533.69	A	0.10
1.488% Due 08-17-20			348,000,000		348,012,600.00		348,048,692.00	397,519.88	348,446,211.88	-	7.10
CORPORATE BONDS											
APPLE INC. 0.450% Due 05-03-16			15,000,000	99.82	14,972,850.00	100.00	15,000,000.00	33,187.50	15,033,187.50	AA+	0.31
IBM CORP. 0.450% Due 05-06-16			25,000,000	99.72	24,929,500.00	100.00	24,999,925.00	54,375.00	25,054,300.00	AA-	0.51
JOHNSON & JOHNSON 2.150% Due 05-15-16			4,500,000	104.83	4,717,485.00	100.06	4,502,488.50	44,343.75	4,546,832.25	AAA	0.09
2.100 /0 Due 03-13-10										24	

	Call	Call					•• • •		Market Value		
Security	Date One	Price One	Quantity	Unit Cost	Total Cost	Market Price	Market Value	Accrued Interest	+ Accrued Interest	S&P	Pct Assets
JOHNSON & JOHNSON			4,000,000	101.80	4,071,840.00	100.06	4,002,212.00	39,416.67	4,041,628.67	AAA	0.08
2.150% Due 05-15-16 IBM CORP.			6,000,000	99.43	5,965,680.00	100.32	6,019,062.00	31,850.00	6,050,912.00	AA-	0.12
1.950% Due 07-22-16 IBM CORP.			10,000,000	101.28	10,127,530.00	100.32	10,031,770.00	53,083.33	10,084,853.33	AA-	0.20
1.950% Due 07-22-16 BERKSHIRE HATHAWAY FIN.			5,000,000	99.95	4,997,350.00	100.07	5,003,270.00	9,895.83	5,013,165.83	AA	0.10
0.950% Due 08-15-16 PROCTER & GAMBLE CO.			5,000,000	99.99	4,999,550.00	100.01	5,000,510.00	18,333.33	5,018,843.33	AA-	0.10
0.750% Due 11-04-16 BANK OF NOVA SCOTIA			10,000,000	99.97	9,997,100.00	100.15	10,014,800.00	41,861.11	10,056,661.11	A+	0.20
1.100% Due 12-13-16 EXXON MOBIL CORPORATION 0.921% Due 03-15-17			20,000,000	100.00	20,000,000.00	100.18	20,036,220.00	23,025.00	20,059,245.00	AA+	0.41
EXXON MOBIL CORPORATION 0.921% Due 03-15-17			5,000,000	100.31	5,015,700.42	100.18	5,009,055.00	5,756.25	5,014,811.25	AA+	0.10
GENERAL ELECTRIC CAPITAL CORPORATION			5,000,000	103.73	5,186,500.00	101.43	5,071,550.00	958.33	5,072,508.33	AA+	0.10
2.300% Due 04-27-17 GENERAL ELECTRIC CAPITAL CORPORATION			5,000,000	99.98	4,999,250.00	100.41	5,020,735.00	28,645.83	5,049,380.83	AA+	0.10
1.250% Due 05-15-17 WALT DISNEY COMPANY/THE			15,000,000	99.82	14,973,000.00	100.12	15,017,835.00	54,687.50	15,072,522.50	А	0.31
0.875% Due 05-30-17 WELLS FARGO & COMPANY 1.150% Due 06-02-17			25,000,000	99.87	24,968,500.00	100.07	25,017,900.00	118,194.44	25,136,094.44	А	0.51
3M COMPANY 1.000% Due 06-26-17			9,595,000	100.47	9,640,576.25	100.28	9,621,587.74	33,049.44	9,654,637.19	AA-	0.20
TOYOTA MOTOR CREDIT CORPORATION 1.250% Due 10-05-17			10,000,000	99.94	9,994,200.00	100.36	10,035,700.00	8,680.56	10,044,380.56	AA-	0.20
TOYOTA MOTOR CREDIT CORPORATION 1.250% Due 10-05-17			15,000,000	100.30	15,045,000.00	100.36	15,053,550.00	13,020.83	15,066,570.83	AA-	0.31
CHEVRON CORP 1.344% Due 11-09-17			15,000,000	100.00	15,000,000.00	100.48	15,071,580.00	95,760.00	15,167,340.00	AA-	0.31
CHEVRON CORP 1.345% Due 11-15-17			10,000,000	100.00	10,000,000.00	100.57	10,057,250.00	61,645.83	10,118,895.83	AA-	0.21
TOYOTA MOTOR CREDIT CORPORATION 1.450% Due 01-12-18			5,000,000	99.86	4,993,150.00	100.51	5,025,305.00	21,750.00	5,047,055.00	AA-	0.10
IBM CORP. 1.125% Due 02-06-18			5,000,000	99.69	4,984,750.00	100.21	5,010,680.00	13,125.00	5,023,805.00	AA-	0.10
ELI LILLY & CO 1.250% Due 03-01-18			5,000,000	99.91	4,995,600.00	100.68	5,034,115.00	10,243.06	5,044,358.06	AA-	0.10
CHEVRON CORP 1.365% Due 03-02-18			15,000,000	100.00	15,000,000.00	100.42	15,062,985.00	32,987.50	15,095,972.50	AA-	0.31
EXXON MOBIL CORPORATION 1.305% Due 03-06-18			12,000,000	100.00	12,000,000.00	100.62	12,073,968.00	23,490.00	12,097,458.00	AA+	0.25
BANK OF MONTREAL 1.400% Due 04-10-18			15,000,000	99.94	14,990,400.00	100.09	15,012,915.00	11,666.67	15,024,581.67	A+	0.31

Security	Call Date One	Call Price One	Quantity	Unit Cost	Total Cost	Market Price	Market Value	Accrued Interest	Market Value + Accrued Interest	S&P	Pct Assets
TORONTO DOMINION BANK 1.400% Due 04-30-18			12,000,000	99.93	11,991,960.00	100.06	12,006,996.00	0.00	12,006,996.00	AA-	0.24
MICROSOFT CORP.			5,000,000	99.94	4,996,850.00	100.21	5,010,625.00	24,861.11	5,035,486.11	AAA	0.10
1.000% Due 05-01-18 APPLE INC. 1.000% Due 05-03-18			15,000,000	99.63	14,944,650.00	100.04	15,006,360.00	73,750.00	15,080,110.00	AA+	0.31
BERKSHIRE HATHAWAY FIN.			8,000,000	99.94	7,995,360.00	100.36	8,028,664.00	47,666.67	8,076,330.67	AA	0.16
1.300% Due 05-15-18 BERKSHIRE HATHAWAY FIN. 1.300% Due 05-15-18			15,000,000	99.72	14,958,300.00	100.36	15,053,745.00	89,375.00	15,143,120.00	AA	0.31
CHEVRON CORP			10,000,000	100.00	10,000,000.00	100.96	10,095,540.00	60,130.00	10,155,670.00	AA-	0.21
1.718% Due 06-24-18 CHEVRON CORP 1.790% Due 11-16-18			10,000,000	100.00	10,000,000.00	101.27	10,127,370.00	81,544.44	10,208,914.44	AA-	0.21
EXXON MOBIL CORPORATION			15,000,000	100.00	15,000,000.00	101.52	15,228,150.00	34,106.25	15,262,256.25	AA+	0.31
1.819% Due 03-15-19 3M COMPANY 1.625% Due 06-15-19			15,000,000	99.43	14,915,100.00	101.62	15,243,210.00	91,406.25	15,334,616.25	AA-	0.31
US BANK NA			10,000,000	99.91	9,991,000.00	101.68	10,167,920.00	1,180.56	10,169,100.56	AA-	0.21
2.125% Due 10-28-19 WELLS FARGO & COMPANY 2.150% Due 01-30-20			15,000,000	99.86	14,979,600.00	101.14	15,171,720.00	80,625.00	15,252,345.00	А	0.31
ROYAL BANK OF CANADA			15,000,000	99.90	14,985,150.00	101.50	15,225,060.00	48,375.00	15,273,435.00	AA-	0.31
2.150% Due 03-06-20 TORONTO-DOMINION BANK 2.125% Due 04-07-21			10,000,000	99.83	9,983,000.00	100.29	10,028,990.00	13,576.39	10,042,566.39	AA-	0.20
			431,095,000		431,306,481.67		433,201,318.24	1,529,629.44	434,730,947.69	-	8.84
TOTAL PORTFOLIO		4	1,899,083,000	4	,895,029,328.14	4	4,903,139,512.85	5,617,373.69	4,908,756,886.54		100.00

** TOTAL COST DOES NOT REFLECT AMORTIZATIONS OR ACCRETIONS BUT INCLUDES PURCHASED ACCRUED INTEREST. MARKET PRICES ARE DOWNLOADED THROUGH (IDC) INTERACTIVE DATA CORP.

San Mateo County Treasurer - Asset Allocation as of April 30, 2016



53.2%

16.0%

12.3% 8.9%

4.6%

2.4%

1.3%

1.2%

100.0%

60,147,331

4,908,756,887

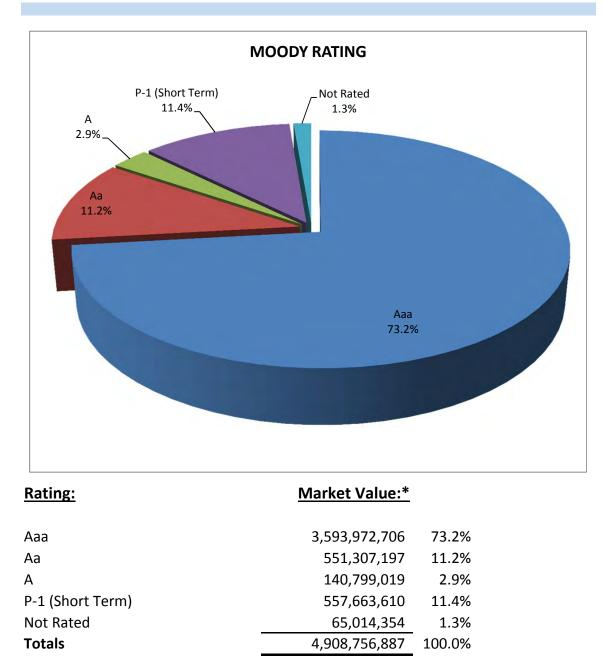
Sector:	Market Value:*
Government Agency	2,613,551,584
Corporate Securities	783,177,160
U.S. Treasuries	601,951,080
Commercial Paper	437,402,491
Repurchase Agreements	227,251,768
Certificate of Deposit	120,261,119
LAIF	65,014,354

*Market Values listed include accrued interest for the reported period.

U.S. Instrumentalities

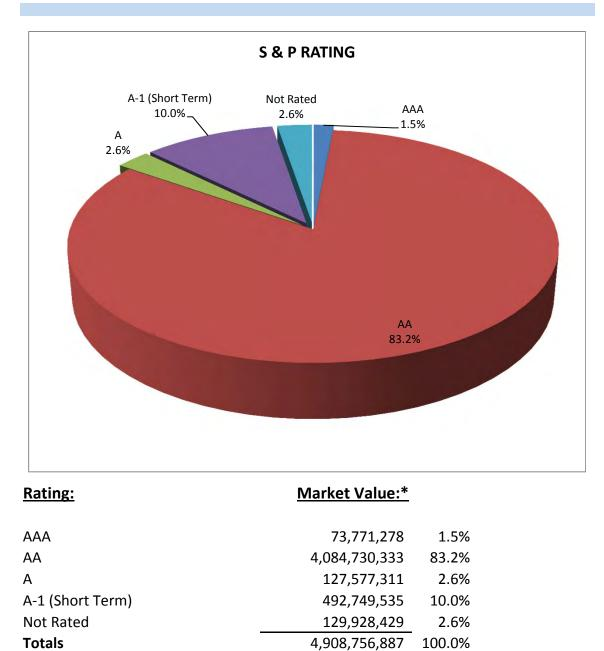
Totals

San Mateo County Treasurer - Credit Quality as of April 30, 2016



*Market Values listed include accrued interest for the reported period.

San Mateo County Treasurer - Credit Quality as of April 30, 2016



*Market Values listed include accrued interest for the reported period.

DIVERSIFICATION REPORT

Portf. Par Value

4,899,083,000.00

April 30, 2016					Portf. Par Value	4,899,083,000.00	
	US INSTRUMENTALITIES	CORP. BOND-fltr	CORPORATE BD	COMM. PAPER	CERTF. DEPOSIT	<u>TOTAL</u>	% to Port
Apple Inc.		50,000,000	30,000,000			80,000,000	1.63%
Bank of Montreal		7,000,000	15,000,000			22,000,000	0.45%
Bank of New York		5,000,000		75,000,000		80,000,000	1.63%
Bank of Nova Scotia		25,000,000	10,000,000			35,000,000	0.71%
Bank Tokyo-MIT UFJ NY				75,000,000		75,000,000	1.53%
Bayerische Landesk GIRO	C			45,000,000		45,000,000	0.92%
Berkshire Hathaway		15,000,000	28,000,000			43,000,000	0.88%
Chevron Corp.		15,000,000	60,000,000			75,000,000	1.53%
Cisco Systems Inc		10,000,000				10,000,000	0.20%
Coca Cola/KO		10,000,000				10,000,000	0.20%
Eli Lilly & Co.			5,000,000			5,000,000	0.10%
Exxon Mobil		25,000,000	52,000,000	13,450,000		90,450,000	1.85%
General Electric		10,000,000	10,000,000	20,000,000		40,000,000	0.82%
Home Depot Inc.		5,000,000				5,000,000	0.10%
Intl Bk Recon & Develop	60,000,000					60,000,000	1.22%
IBM Corp.		10,000,000	46,000,000			56,000,000	1.14%
Johnson & Johnson			8,500,000			8,500,000	0.17%
Landesbk Baden-Wurtt N	Y			20,000,000		20,000,000	0.41%
3M Company			24,595,000			24,595,000	0.50%
Merck & Co. Inc.		10,000,000				10,000,000	0.20%
Microsoft Corp.			5,000,000			5,000,000	0.10%
MUFG Union Bank NA					25,000,000	25,000,000	0.51%
Oracle Corp.		25,000,000				25,000,000	0.51%
Procter & Gamble Co.		4,000,000	5,000,000			9,000,000	0.18%
PNC Bank		5,000,000				5,000,000	0.10%
Rabo Bank Nederland				50,000,000		50,000,000	1.02%
Royal Bank of Canada		10,000,000	15,000,000			25,000,000	0.51%
Swedbank				25,000,000		25,000,000	0.51%
Toronto Dominion Bank		75,000,000	22,000,000			97,000,000	1.98%
Toyota Motor Credit		5,000,000	30,000,000	85,000,000		120,000,000	2.45%
University of California				29,384,000		29,384,000	0.60%
US Bank of Cincinnati		12,000,000	10,000,000			22,000,000	0.45%
Wal Mart Stores						0	0.00%
Walt Disney			15,000,000			15,000,000	0.31%
Wells Fargo		15,000,000	40,000,000		95,000,000	150,000,000	3.06%
	60,000,000	348,000,000	431,095,000	437,834,000	120,000,000	1,396,929,000	28.51%

ROLLING YEAR PROJECTED CASH FLOW

(IN 000'S)

(110 000 3)	2016								2017				
	MAY	JUNE	JULY	AUGUST	SEPTEMBER	OCTOBER	NOVEMBER	DECEMBER	JANUARY	FEBRUARY	MARCH	APRIL	TOTAL
CASH IN:													
Taxes: Secured	\$2,683.2	\$3,852.6	\$324.7	\$0.0	\$0.0	\$96,813.0	\$246,900.6	\$335,697.2	\$42,283.5	\$47,164.0	\$127,940.6	\$209,919.1	\$1,113,57
Unsecured Supplemental	\$0.0 \$170.9	\$13.1 \$0.0	\$1,719.9 \$69.8	\$7,001.5 \$0.0	\$1,812.9 \$176.1	\$963.4 \$115.7	\$308.4 \$266.5	\$2,502.9 \$485.6	\$3.0 \$0.0	\$0.0 \$0.0	\$0.0 \$369.7	\$0.0 \$53.0	\$14,3 \$1,7
Mixed	\$8,007.2	\$11,197.4	\$20,816.6	\$48,890.2	\$20,349.6	\$51,978.6	\$104,783.4	\$321,250.6	\$27,769.0	\$40,126.7	\$84,547.2	\$307,914.3	\$1,047,63
Automatics	\$43,717.9	\$45,236.6	\$36,911.8	\$34,198.4	\$47,625.1	\$32,610.3	\$32,408.3	\$35,910.4	\$34,978.5	\$45,607.9	\$35,549.0	\$28,055.5	\$452,8
Automatics - Schools Appt	\$575.2	\$14,630.8	\$873.2	\$9,987.2	\$15,032.3	\$26,173.4	\$17,791.8	\$29,912.2	\$22,084.5	\$11,281.6	\$24,880.5	\$10,926.4	\$184,1
Unscheduled Sub. (Lockbox)	\$15,537.1	\$31,705.9	\$20,695.1	\$20,457.5	\$87,813.1	\$29,026.0	\$22,257.9	\$26,885.4	\$26,963.9	\$21,243.7	\$40,675.8	\$28,601.4	\$371,8
Treasurer's Deposit	\$69,937.3	\$105,936.3	\$56,230.9	\$67,681.3	\$57,891.0	\$97,814.2	\$89,104.5	\$93,557.7	\$61,652.7	\$66,068.4	\$59,712.5	\$64,151.9	\$889,7
Hospitals (Treasurer's Office)	\$14,658.8	\$29,839.7	\$16,802.7	\$24,012.1	\$13,379.8	\$13,920.2	\$15,393.3	\$10,331.2	\$15,313.0	\$10,408.7	\$18,823.3	\$10,847.2	\$193,7
Revenue Services	\$667.6	\$764.9	\$745.3	\$752.0	\$334.4	\$628.2	\$914.0	\$1,557.3	\$1,708.7	\$667.7	\$785.8	\$413.3	\$9,93
Retirement Deposit	\$0.0	\$0.0	\$0.1	\$0.0	\$0.0	\$0.0	\$0.0	\$0.0	\$0.0	\$0.0	\$0.0	\$0.0	:
Housing Authority	\$3,388.4	\$5,387.4	\$4,778.1	\$3,624.0	\$3,500.7	\$3,059.2	\$2,563.7	\$3,441.9	\$2,934.3	\$4,686.2	\$3,987.3	\$3,119.5	\$44,4
TRAN/OTHER Deposits-county	\$0.0	\$0.0	\$0.0	\$241.3	\$1,868.7	\$550.9	\$759.8	\$624.5	\$0.0	\$0.0	\$250.4	\$6,192.5	\$10,4
TRAN/OTHER Deposits-schools	\$0.0	\$3,949.2	\$64,506.0	\$7,365.0	\$0.0	\$1,124.7	\$1,125.1	\$1,013.6	\$6,253.7	\$5,960.4	\$724.4	\$3,207.9	\$95,2
Bond/BANS Proceeds	\$0.0	\$209,939.7	\$860.9	\$1,207.7	\$0.0	\$0.0	\$0.0	\$191.7	\$0.0	\$3,141.2	\$0.0	\$205.0	\$215,5
Coupon Interest	\$2,090.6	\$2,351.6	\$1,136.5	\$813.5	\$1,911.9	\$1,142.6	\$1,636.3	\$1,867.4	\$803.3	\$743.0	\$2,403.8	\$2,844.5	\$19,7
LAIF WITHDRAWAL	,,		.,	•••••	•					• • •	• • • • •		
TOTAL CASH IN:	\$161,434.2	\$464,805.2	\$226,471.6	\$226,231.7	<u>\$251,695.6</u>	\$355,920.4	\$536,213.6	<u>\$865,229.6</u>	\$242,748.1	\$257,099.5	\$400,650.3	\$676,451.5	\$4,664,9
CASH OUT:	<u>+</u>	<u>+</u>			<u>+-+.,</u>				<u>+=</u>	<u>+-+</u>	<u></u>		• .,,.
Tax Apportionments: checks	(\$20,588.0)	(\$24,688.7)	(\$4,795.9)	\$0.0	\$0.0	(\$7,739.6)	(\$22,783.8)	(\$141,585.6)	(\$46,439.2)	(\$11,571.6)	(\$3,704.7)	(\$106,229.5)	(\$390,12
Outside Withdrawals	\$0.0	\$0.0	\$0.0	\$0.0	\$0.0	\$0.0	\$0.0	\$0.0	\$0.0	\$0.0	\$0.0	\$0.0	:
Returned Checks/Miscellaneous	(\$101.7)	(\$35.4)	(\$53.3)	(\$3.6)	(\$14.2)	(\$18.5)	(\$14.8)	(\$4.6)	(\$84.7)	(\$10.1)	(\$60.2)	(\$912.3)	(\$1,3
TRAN/Other Payments - County	(\$208.7)	(\$18,636.0)	(\$18,935.8)	(\$392.8)	(\$208.7)	(\$208.7)	(\$208.7)	(\$208.7)	(\$208.7)	(\$2,355.5)	(\$208.7)	(\$9,953.3)	(\$51,7
TRAN/Other Payments - Schools	(\$108,000.0)	(\$62,290.3)	(\$14,684.7)	(\$121.8)	\$0.0	\$0.0	(\$2,032.8)	(\$1,087.3)	(\$7,190.2)	(\$1,001.0)	(\$3,543.4)	(\$2.0)	(\$199,9
GO Bond/BANS Payments	\$0.0	(\$67,804.4)	(\$41,751.4)	(\$47,650.1)	(\$72,202.8)	(\$14,995.6)	\$0.0	(\$651.1)	(\$15,110.4)	(\$14,916.0)	(\$21,371.6)	(\$2,516.4)	(\$298,9
Housing Authority	(\$3,299.4)	(\$5,641.7)	(\$3,979.8)	(\$3,697.9)	(\$3,170.7)	(\$3,334.0)	(\$2,412.8)	(\$3,596.6)	(\$2,979.0)	(\$3,659.5)	(\$4,924.6)	(\$3,125.4)	(\$43,8
Payroll - County	(\$46,120.3)	(\$44,360.4)	(\$38,490.1)	(\$37,934.5)	(\$34,972.8)	(\$47,749.8)	(\$42,040.7)	(\$36,803.2)	(\$37,847.1)	(\$40,226.9)	(\$37,737.8)	(\$59,272.5)	(\$503,5
Schools	(\$56,104.5)	(\$74,405.1)	(\$39,292.9)	(\$39,603.0)	(\$49,270.3)	(\$59,960.8)	(\$73,029.2)	(\$61,685.4)	(\$43,764.9)	(\$62,049.1)	(\$59,080.3)	(\$66,539.4)	(\$684,7
Retirement	(\$13,238.5)	(\$14,300.6)	(\$64,145.9)	(\$14,255.5)	(\$13,359.4)	(\$13,115.0)	(\$13,255.8)	(\$13,244.0)	(\$13,640.2)	(\$14,327.5)	(\$13,462.3)	(\$15,433.0)	(\$215,7
School Vendors	(\$53,886.2)	(\$86,208.1)	(\$63,130.3)	(\$53,570.9)	(\$51,410.5)	(\$57,112.0)	(\$51,665.7)	(\$54,715.5)	(\$42,624.1)	(\$56,433.7)	(\$61,227.4)	(\$63,668.1)	(\$695,6
Controllers EDP	(\$62,537.3)	(\$65,661.3)	(\$83,002.7)	(\$42,207.2)	(\$51,492.8)	(\$61,863.3)	(\$50,168.2)	(\$66,792.3)	(\$61,486.0)	(\$59,511.0)	(\$69,510.7)	(\$54,027.4)	(\$728,2
SMCCCD	(\$13,195.5)	(\$12,979.0)	(\$15,498.1)	(\$14,405.4)	(\$14,978.9)	(\$14,846.6)	(\$15,435.7)	(\$17,521.3)	(\$6,543.9)	(\$14,861.4)	(\$15,444.7)	(\$14,949.1)	(\$170,6
LAIF DEPOSIT	()	(, ,)	(,)		(,	(,)	(,)		(,		(, <i>s</i> , <i>f</i>	(,)	(*****,*
Other ARS Debits	(\$23,060.8)	(\$25,132.6)	(\$21,245.7)	(\$20,851.2)	(\$15,632.0)	(\$15,890.8)	(\$13,595.2)	(\$23,094.6)	(\$16,821.9)	(\$13,753.9)	(\$19,279.3)	(\$15,054.9)	(\$223,4
TOTAL CASH OUT:													
TOTAL CASH OUT:	(\$400,340.9)	(\$502,143.7)	(\$409,006.6)	(\$274,693.9)	(\$306,713.1)	(\$296,834.7)	(\$286,643.4)	(\$420,990.2)	(\$294,740.3)	(\$294,677.2)	(\$309,555.7)	(\$411,683.3)	(\$4,208,02
TOTAL ESTIMATED CASH FLOW QUARTERLY CASH FLOW TOTALS	(\$238,906.7)	(\$37,338.5) (\$276,245.2)	(\$182,535.0)	(\$48,462.2)	(\$55,017.5) (\$286,014.7)	\$59,085.7	\$249,570.2	\$444,239.4 \$752,895.3	(\$51,992.2)	(\$37,577.7)	\$91,094.6 \$1,524.7	\$264,768.2	\$456,9 \$192,1
**MATURING SECURITIES	\$614,839.0	\$459,500.0	\$572,289.0	\$182,500.0	\$327,367.0	\$75,550.0	\$127,000.0	\$30,000.0	\$57,000.0	\$49,337.0	\$65,000.0	\$50,000.0	\$2,610,3
** Excludes any overnight investment													
Possible Calls	\$75,000.0	\$58,806.0	\$122,500.0	\$20,000.0	\$37,550.0	\$20,000.0	\$20,000.0	\$0.0	\$0.0	\$15,000.0	\$0.0	3\$0.0	\$368,8

MONTHLY YIELD CURVE April 2016 Page 1 of 2



MONTHLY YIELD CURVE April 2016 Page 2 of 2

Screen Printed

I25 (Change) /29/16-04/01/16 Price Yia 0.030 -
/29/16-04/01/16 Price Yi
Price Yi
0.030 -
0.015 -:
0.015
0.045 -4
0-1158
0-18 ³ 4
0-07
0-10+
0-17+
1-1814
-