

Sandie Arnott TREASURER- TAX COLLECTOR

TREASURER - TAX COLLECTOR - REVENUE SERVICES

Charles M. Tovstein ASSISTANT TREASURER

Robin N. Elliott ASSISTANT TAX COLLECTOR

DATE: November 9, 2016

TO: San Mateo County Pool Participants

FROM: Sandie Arnott, Treasurer-Tax Collector

SUBJECT: October, 2016 - Monthly Investment Report

Gross earnings for the month ending October 31, 2016 were 0.90%. The current average maturity of the portfolio is 1.29 years with an average duration of 1.25 years. The current par value of the pool is \$4.119 Billion. The largest non-government aggregate position is currently Exxon Mobil and Natixis NY Branch at 3.08%. The portfolio continues to hold no derivative products.

The San Mateo County Pool complies with Government Code Section 53646, which requires the ability to meet its expenditure requirements for the next six months.

I certify, and our investment advisor, PFM Asset Management, confirms these reports are in compliance with the investment policy dated Calendar Year 2016. Please visit our website if you wish to review PFM's monthly compliance report: http://www.sanmateocountytreasurer.org/PFMReports.html

If you have any questions regarding any of these reports, please call Charles Tovstein at (650) 363-4228 or me at (650) 363 – 4470.

Best regards,

Sandie Arnott

Treasurer-Tax Collector

SAN MATEO COUNTY PORTFOLIO

October 31, 2016

Table of Contents

Month End Pool Earnings Report	3
Total Return	4
SMC Pool vs. LAIF	5
Fixed Income Distribution	6-7
Portfolio Appraisal	8-27
Asset Allocation Graph	28
Credit Quality Graph - Moody's Rating	29
Credit Quality Graph - S&P Rating	30
Diversification Report	31
12 Month Cash-Flow Projection	32
Historical Yield Curves	33-34

COUNTY OF SAN MATEO ESTIMATED SUMMARY OF POOL EARNINGS OCTOBER 2016

	Par Value	Gross <u>Earnings</u>
Fixed Income Securities Maturing > 1 year		
U S Treasury Notes	475,000,000	\$321,599.84
Federal Agencies	836,305,000	651,681.86
Corporate Notes	350,000,000	412,610.96
Floating Rate Securities	136,200,000	97,949.62
· · · · · · · · · · · · · · · · · · ·	1,797,505,000	\$1,483,842.28
Short Term Securities Maturing < 1 year		
U S Treasury Notes	50,000,000	42,580.68
Federal Agencies	884,631,000	443,464.24
Corporate Notes	159,595,000	130,499.56
Floating Rate Securities	228,200,000	164,026.79
LAIF	65,000,000	35,883.56
Commercial Paper	522,000,000	371,323.61
Certificate of Deposit	20,000,000	3,616.44
U S Treasury Bills	43,500,000	12,141.67
Repurchase Agreements	349,500,000	3,106.67
	2,322,426,000	\$1,206,643.22
Total Accrued Interest	4,119,931,000	\$2,690,485.50
Realized Gain/Loss & Interest Received		
U S Treasury Notes		\$49,091.44
Federal Agencies		139,837.39
Corporate Notes		43,628.93
Floating Rate Securities		97,018.68
LAIF		16,870.67
Commercial Paper		74,619.72
Repurchase Agreements		86,755.63
Total Realized Income		\$507,822.46
TOTAL DOLLAR EARNINGS		\$3,198,307.96
AVERAGE BALANCE		\$4,185,352,021.43
GROSS EARNINGS RATE / GROSS DOLLAR EARNINGS ADMINISTRATION FEES	0.900%	\$3,198,307.96 (\$373,241.67)

MERRILL LYNCH TAXABLE BOND INDEX vs. SAN MATEO COUNTY POOL

CHARACTERISTICS

INDEX	10/31/16	POOL
2.31	AVERAGE MATURITY (YRS)	1.29
2.21	DURATION (YRS)	1.25
1.01	YIELD TO MATURITY (%)	0.85

TIME WEIGHTED/TOTAL RETURN

- 0.154	1 MONTH (%)	- 0.020
- 0.239	3 MONTHS (%)	0.060
0.466	6 MONTHS (%)	0.390
1.537	1 YEAR (%)	0.910

SYNTHETIC BENCHMARK

ALLOCATION OF INDEX

30%	0-1 year U.S. Government
20%	1-2.99 year U.S. Government
20%	3-5 year U.S. Government
10%	1-10 year U.S. Government
20%	1-5 year Corporate Bonds

^{***} THE MEASURE THAT CAN BE USED TO ASSESS THE PERFORMANCE OF A PORTFOLIO OVER SOME INVESTMENT HORIZON IS THE TOTAL RETURN. TOTAL RETURN IS THE SUM OF PRINCIPAL AND INTEREST PAYMENTS AS WELL AS ANY REINVESTMENT INCOME RECEIVED OVER A HOLDING PERIOD PLUS ANY CAPITAL GAIN OR LOSS.

SAN MATEO COUNTY INVESTMENT POOL vs LOCAL AGENCY INVESTMENT FUND

EARNINGS RATES ending 10/31/16

POOL		LAIF
0.900%	1 MONTH	0.654%
0.921%	3 MONTHS	0.633%
0.969%	6 MONTHS	0.602%
0.934%	1 YEAR	0.528%

SAN MATEO COUNTY TREASURER'S OFFICE FIXED INCOME DISTRIBUTION - SETTLED TRADES $SAN\ MATEO\ COUNTY\ POOL$

October 31, 2016

Summary Information

То	tals	Weighted Averag	ges
Par Value	4,119,931,000	Average YTM	0.85
Market Value	4,125,228,999.12	Average Maturity (yrs)	1.29
Total Cost	4,114,445,887.44	Average Coupon (%)	0.74
Net Gain/Loss	10,783,111.69	Average Duration	1.25
Annual Income	30,284,291.95	Average Moody Rating	Aa1/P-1
Accrued Interest	6,044,778.15	Average S&P Rating	AA/A-1
Number of Issues	201		

Distribution by Maturity

Maturity	Number	Mkt Value	% Bond Holdings	Average Y T M	Average Coupon	Average Duration
Under 1 Yr	103	2,347,851,008.08	56.9	0.6	0.429 %	0.3
1 Yr - 3 Yrs	81	1,324,451,422.73	32.1	1.0	1.062 %	1.7
3 Yrs - 5 Yrs	15	352,270,551.28	8.5	1.4	1.338 %	4.3
5 Yrs - 7 Yrs	2	100,656,017.03	2.4	1.4	1.502 %	5.3

Distribution by Coupon

Coupon %	Number	Mkt Value	% Bond Holdings	Average Y T M	Average Coupon	Average Duration
Under 1%	111	2,501,970,732.23	60.7	0.6	0.408 %	0.5
1% - 3%	90	1,623,258,266.89	39.3	1.1	1.243 %	2.3

Distribution by Duration

			% Bond	Average	Average	Average
Duration	Number	Mkt Value	Holdings	Y T M	Coupon	Duration
Under 1 Yr	103	2,347,851,008.08	56.9	0.6	0.429 %	0.3
1 Yr - 3 Yrs	82	1,332,218,758.56	32.3	1.0	1.066 %	1.7
3 Yrs - 5 Yrs	15	394,350,632.48	9.6	1.4	1.319 %	4.4
5 Yrs - 7 Yrs	1	50,808,600.00	1.2	1.6	1.750 %	5.8

SAN MATEO COUNTY TREASURER'S OFFICE FIXED INCOME DISTRIBUTION - SETTLED TRADES $SAN\ MATEO\ COUNTY\ POOL$

October 31, 2016

Distribution by Moody Rating

			% Bond	Average	Average	Average
Rating	Number	Mkt Value	Holdings	<u>Y T M</u>	Coupon	Duration
Aaa	119	2,814,467,364.87	68.2	0.8	0.751 %	1.5
Aa1	11	165,923,799.37	4.0	1.1	1.237 %	1.4
Aa2	8	103,347,006.88	2.5	1.0	1.108 %	1.0
Aa3	19	202,784,329.44	4.9	1.1	1.292 %	1.5
A1	8	72,468,372.81	1.8	0.8	1.098 %	1.2
A2	8	85,469,154.89	2.1	1.1	1.230 %	1.3
A3	1	25,097,117.36	0.6	1.0	1.337 %	0.3
P-1	26	590,652,786.84	14.3	1.0	0.134 %	0.3
Not Rated	1	65,019,066.67	1.6	0.7	0.660 %	0.0

Distribution by S&P Rating

			% Bond	Average	Average	Average
Rating	Number	Mkt Value	Holdings	<u>Y T M</u>	Coupon	Duration
AAA	6	95,145,192.50	2.3	1.2	1.159 %	2.7
AA+	119	2,784,599,683.85	67.5	0.8	0.745 %	1.4
AA	5	53,247,266.78	1.3	0.9	1.089 %	1.2
AA-	28	327,456,946.85	7.9	1.0	1.274 %	1.4
A+	8	108,555,600.97	2.6	1.1	1.158 %	1.3
A	7	75,455,337.31	1.8	1.2	1.279 %	1.5
A-	1	25,097,117.36	0.6	1.0	1.337 %	0.3
A-1+	12	264,478,368.56	6.4	0.9	0.197 %	0.4
A-1	14	326,174,418.29	7.9	1.0	0.084 %	0.3
Not Rated	1	65,019,066.67	1.6	0.7	0.660 %	0.0

^{**} MARKET VALUE ON THE FIXED INCOME DISTRIBUTION REPORT INCLUDES ANY ACCRUED INTEREST THAT A SECURITY HAS EARNED. TOTAL COST DOES NOT REFLECT AMORTIZATIONS OR ACCRETIONS BUT INCLUDES PURCHASED ACCRUED INTEREST. MONTHLY TRANSACTION SUMMARY REPORT IS AVAILABLE UPON REQUEST.

PORTFOLIO APPRAISAL SAN MATEO COUNTY POOL

Security	Call Date One	Call Price One	Quantity	Unit Total Cost Cost	Market Price	Market Value	Accrued Interest	Market Value + Accrued Interest	S&P	Pct Assets
CERTIFICATE OF DEPOSIT WELLS FARGO BANK NA FRN 1.093% Due 03-22-17			25,000,000	100.00 25,000,000.0	0 100.00	25,000,000.00	5,313.49	25,005,313.49	A-1	0.61
WELLS FARGO BANK NA			20,000,000	100.00 20,000,000.0	0 100.00	20,000,000.00	3,055.56	20,003,055.56	A-1+	0.49
1.100% Due 05-02-17 WELLS FARGO BANK NA 1.200% Due 06-30-17			25,000,000	100.00 25,000,000.0	0 100.00	25,000,000.00	87,500.00	25,087,500.00	A-1+	0.61
			70,000,000	70,000,000.0	0	70,000,000.00	95,869.04	70,095,869.04		1.70
COMMERCIAL PAPER NATIXIS NY BRANCH			20,000,000	99.77 19,954,566.6	7 99.98	19,995,166.00	0.00	19,995,166.00	A-1	0.49
0.000% Due 11-10-16 BANK TOKYO-MIT UFJ NY			25,000,000	99.64 24,909,583.3	3 99.96	24,990,667.50	0.00	24,990,667.50	A-1	0.61
0.000% Due 11-16-16 EXXON MOBIL CORP 0.000% Due 12-19-16			25,000,000	99.90 24,973,798.6	1 99.93	24,983,327.50	0.00	24,983,327.50	A-1+	0.61
0.000% Due 12-13-10 NATIXIS NY BRANCH 0.000% Due 01-06-17			17,000,000	99.64 16,939,083.3	3 99.81	16,968,361.30	0.00	16,968,361.30	A-1	0.41
NATIXIS NY BRANCH			25,000,000	99.74 24,934,833.3	3 99.81	24,952,722.50	0.00	24,952,722.50	A-1	0.61
0.000% Due 01-13-17 NATIXIS NY BRANCH			25,000,000	99.79 24,947,500.0	0 99.82	24,953,917.50	0.00	24,953,917.50	A-1	0.61
0.000% Due 01-18-17 NATIXIS NY BRANCH			15,000,000	99.61 14,940,833.3	3 99.77	14,966,250.00	0.00	14,966,250.00	A-1	0.36
0.000% Due 01-20-17 SWEDBANK			20,000,000	99.58 19,916,266.6	7 99.78	19,956,800.00	0.00	19,956,800.00	A-1+	0.48
0.000% Due 01-20-17 EXXON MOBIL CORP			25,000,000	99.86 24,965,645.8	3 99.88	24,970,250.00	0.00	24,970,250.00	A-1+	0.61
0.000% Due 01-23-17 BANK TOKYO-MIT UFJ NY			25,000,000	99.54 24,884,500.0	0 99.74	24,934,000.00	0.00	24,934,000.00	A-1	0.61
0.000% Due 01-27-17 TOYOTA MOTOR CREDIT CORP			25,000,000	99.52 24,881,000.0	0 99.79	24,948,667.50	0.00	24,948,667.50	A-1+	0.61
0.000% Due 01-27-17 TOYOTA MOTOR CREDIT CORP			20,000,000	99.53 19,905,400.0	0 99.75	19,950,808.00	0.00	19,950,808.00	A-1+	0.48
0.000% Due 02-10-17 SWEDBANK			25,000,000	99.72 24,930,527.7		24,940,207.50	0.00	24,940,207.50	A-1+	0.61
0.000% Due 02-13-17 SWEDBANK			20,000,000	99.58 19,915,300.0		19,940,050.00	0.00	19,940,050.00	A-1+	0.48
0.000% Due 02-17-17 BANK TOKYO-MIT UFJ NY			25,000,000	99.39 24,847,944.4		24,904,140.00	0.00	24,904,140.00	A-1	0.60
0.000% Due 02-24-17				· · · · · · · · · · · · · · · · · · ·						

PORTFOLIO APPRAISAL SAN MATEO COUNTY POOL

Security	Call Date One	Call Price One	Quantity	Unit Cost	Total Cost	Market Price	Market Value	Accrued Interest	Market Value + Accrued Interest	S&P	Pct Assets
NATIXIS NY BRANCH			25,000,000	99.66 2	24,914,451.39	99.69	24,921,860.00	0.00	24,921,860.00	A-1	0.61
0.000% Due 02-24-17 BANK TOKYO-MIT UFJ NY			25,000,000	99.39 2	24,846,291.67	99.61	24,901,660.00	0.00	24,901,660.00	A-1	0.60
0.000% Due 02-27-17 COOPERATIEVE RABOBANK UA			25,000,000	99.56 2	24,888,777.78	99.66	24,914,055.00	0.00	24,914,055.00	A-1	0.60
0.000% Due 02-27-17 SWEDBANK			25,000,000		24,925,972.22	99.73	24,932,235.00	0.00	24,932,235.00	A-1+	0.61
0.000% Due 02-27-17			, ,								
BANK TOKYO-MIT UFJ NY 0.000% Due 03-15-17			25,000,000	99.38 2	24,845,000.00	99.53	24,883,750.00	0.00	24,883,750.00	A-1	0.60
COOPERATIEVE RABOBANK UA 0.000% Due 03-31-17			25,000,000	99.42 2	24,855,333.33	99.53	24,882,555.00	0.00	24,882,555.00	A-1	0.60
TOYOTA MOTOR CREDIT CORP			25,000,000	99.14 2	24,784,111.11	99.40	24,850,167.50	0.00	24,850,167.50	A-1+	0.60
0.000% Due 05-05-17 TOYOTA MOTOR CREDIT CORP 0.000% Due 07-10-17			10,000,000	99.10	9,909,586.11	99.15	9,915,300.00	0.00	9,915,300.00	A-1+	0.24
			522,000,000	51	19,816,306.93		520,556,917.80	0.00	520,556,917.80		12.64
LOCAL AGENCY INVESTMENT FUND LAIF 0.660% Due 11-01-16			65,000,000	100.00 6	65,000,000.00	100.00	65,000,000.00	19,066.67	65,019,066.67		1.58
REPURCHASE AGREEMENTS REPURCHASE AGREEMENT(U.S. TREAS NTS COLLAT) 0.320% Due 11-01-16			349,500,000	100.00 3	349,500,000.0 0	100.00	349,500,000.00	0.00	349,500,000.00	AA+	8.48
UNITED STATES TREASURY-BILLS											
TREASURY BILL 0.000% Due 01-26-17			22,000,000	99.92 2	21,981,666.67	99.94	21,986,707.60	0.00	21,986,707.60	AA+	0.53
TREASURY BILL 0.000% Due 03-23-17			21,500,000	99.80 2	21,457,716.67	99.84	21,465,838.65	0.00	21,465,838.65	AA+	0.52
0.00070 Duc 00 20 17			43,500,000	4	13,439,383.34		43,452,546.25	0.00	43,452,546.25		1.05
UNITED STATES TREASURY-NOTES UNITED STATES TREAS NTS 0.875% Due 11-30-16			25,000,000		24,892,578.12	100.05	25,013,550.00	91,444.67	25,104,994.67	AA+	0.61
UNITED STATES TREAS NTS 0.625% Due 06-30-17			25,000,000	100.23 2	25,056,810.47	100.01	25,002,925.00	52,224.86	25,055,149.86	AA+	0.61

PORTFOLIO APPRAISAL SAN MATEO COUNTY POOL

Security	Call Date One	Call Price One	Quantity	Unit Total Cost Cost	Market Price	Market Value	Accrued Interest	Market Value + Accrued Interest	S&P	Pct Assets
UNITED STATES TREAS NTS			25,000,000	98.70 24,673,828.13	99.93	24,982,425.00	13,307.01	24,995,732.01	AA+	0.61
0.625% Due 09-30-17 UNITED STATES TREAS NTS			50,000,000	99.41 49,707,031.25	99.73	49,867,200.00	0.00	49,867,200.00	AA+	1.21
0.625% Due 04-30-18 UNITED STATES TREAS NTS			50,000,000	99.19 49,593,750.00	99.73	49,867,200.00	0.00	49,867,200.00	AA+	1.21
0.625% Due 04-30-18 UNITED STATES TREAS NTS			50,000,000	99.62 49,812,500.00	100.28	50,138,650.00	209,239.13	50,347,889.13	AA+	1.22
1.000% Due 05-31-18 UNITED STATES TREAS NTS			50,000,000	100.02 50,012,228.26	99.10	49,550,800.00	140,625.00	49,691,425.00	AA+	1.20
1.125% Due 07-31-21 UNITED STATES TREAS NTS			50,000,000	99.62 49,812,500.00	99.12	49,558,600.00	93,240.49	49,651,840.49	AA+	1.20
1.125% Due 08-31-21 UNITED STATES TREAS NTS			50,000,000	99.78 49,888,984.81	99.12	49,558,600.00	93,240.49	49,651,840.49	AA+	1.20
1.125% Due 08-31-21 UNITED STATES TREAS NTS			50,000,000	99.79 49,896,806.32	99.05	49,527,350.00	48,169.89	49,575,519.89	AA+	1.20
1.125% Due 09-30-21 UNITED STATES TREAS NTS 1.250% Due 10-31-21			50,000,000	99.47 49,734,375.00	99.69	49,845,700.00	1,717.03	49,847,417.03	AA+	1.21
UNITED STATES TREAS NTS 1.750% Due 01-31-23			50,000,000	101.47 50,734,375.00	101.18	50,589,850.00	218,750.00	50,808,600.00	AA+	1.23
1.730% Due 01-31-23			525,000,000	523,815,767.36		523,502,850.00	961,958.57	524,464,808.57		12.71
FEDERAL AGENCY - FLOATING RATE FEDERAL FARM CREDIT BANK	SECURITIES		20,000,000	100.00 20,000,000.00	100.08	20,016,660.00	1,213.11	20,017,873.11	AA+	0.49
0.546% Due 02-27-17 FEDERAL NATIONAL MORTGAGE ASSOCIATION-1	12-20-16	100.00	25,000,000	100.00 25,000,000.00	100.04	25,010,775.00	16,986.53	25,027,761.53	AA+	0.61
0.597% Due 12-20-17 FEDERAL NATIONAL MORTGAGE ASSOCIATION-FLOAT			15,000,000	100.00 15,000,000.00	100.33	15,050,070.00	5,288.33	15,055,358.33	AA+	0.37
0.635% Due 01-11-18 FEDERAL FARM CREDIT BANK			5,000,000	100.00 5,000,000.00	99.97	4,998,350.00	1,498.40	4,999,848.40	AA+	0.12
0.674% Due 03-15-19 FEDERAL FARM CREDIT BANK 0.708% Due 08-19-19			5,000,000	100.00 5,000,000.00	100.05	5,002,735.00	4,127.96	5,006,862.96	AA+	0.12
			70,000,000	70,000,000.00		70,078,590.00	29,114.33	70,107,704.33		1.70
FEDERAL AGENCY SECURITIES FARM CREDIT DISCOUNT NOTE 0.000% Due 11-01-16			3,000,000	99.72 2,991,640.00	100.00	2,999,960.10	0.00	2,999,960.10	AA+	0.07

PORTFOLIO APPRAISAL SAN MATEO COUNTY POOL

Security	Call Date One	Call Price One	Quantity	Unit Total Cost Cost	Market Price	Market Value	Accrued Interest	Market Value + Accrued Interest	S&P	Pct Assets
FARM CREDIT DISCOUNT NOTE 0.000% Due 11-04-16			15,000,000	99.72 14,957,800.0	0 99.99	14,999,200.50	0.00	14,999,200.50	AA+	0.36
FARM CREDIT DISCOUNT NOTE			25,000,000	99.70 24,925,666.6	7 99.97	24,992,332.50	0.00	24,992,332.50	AA+	0.61
0.000% Due 11-23-16 FEDERAL HOME LOAN BANK			5,000,000	99.96 4,998,000.0	0 100.02	5,000,965.00	13,715.28	5,014,680.28	AA+	0.12
0.625% Due 11-23-16 FEDERAL HOME LOAN BANK 0.625% Due 11-23-16			10,000,000	99.96 9,996,000.0	0 100.02	10,001,930.00	27,430.56	10,029,360.56	AA+	0.24
FEDERAL HOME LOAN BANK			10,000,000	99.96 9,996,000.0	0 100.02	10,001,930.00	27,430.56	10,029,360.56	AA+	0.24
0.625% Due 11-23-16 FEDERAL HOME LOAN BANK			10,000,000	99.96 9,996,000.0	0 100.02	10,001,930.00	27,430.56	10,029,360.56	AA+	0.24
0.625% Due 11-23-16 FEDERAL HOME LOAN BANK-DISCOUNT NOTE			2,000,000	99.93 1,998,533.3	3 99.97	1,999,431.60	0.00	1,999,431.60	AA+	0.05
0.000% Due 12-01-16 FEDERAL HOME LOAN BANK-DISCOUNT NOTE			7,870,000	99.78 7,852,784.3	8 99.94	7,864,982.87	0.00	7,864,982.87	AA+	0.19
0.000% Due 12-21-16 FEDERAL HOME LOAN BANK-DISCOUNT NOTE			20,000,000	99.79 19,958,672.2	2 99.94	19,987,816.00	0.00	19,987,816.00	AA+	0.49
0.000% Due 12-21-16 FEDERAL HOME LOAN BANK			10,000,000	99.71 9,971,400.0	0 100.05	10,004,760.00	21,354.17	10,026,114.17	AA+	0.24
0.625% Due 12-28-16 FEDERAL HOME LOAN BANK			10,000,000	99.71 9,971,400.0	0 100.05	10,004,760.00	21,354.17	10,026,114.17	AA+	0.24
0.625% Due 12-28-16 FARMER MAC DISCOUNT			15,000,000	99.77 14,965,166.6	7 99.92	14,988,267.00	0.00	14,988,267.00	AA+	0.36
0.000% Due 01-03-17 FARMER MAC DISCOUNT 0.000% Due 01-03-17			25,000,000	99.77 24,943,750.0	0 99.91	24,977,777.50	0.00	24,977,777.50	AA+	0.61
FEDERAL HOME LOAN BANK-DISCOUNT NOTE			11,400,000	99.79 11,376,202.5	0 99.91	11,389,659.06	0.00	11,389,659.06	AA+	0.28
0.000% Due 01-11-17 FARMER MAC DISCOUNT			15,000,000	99.74 14,961,475.0	0 99.90	14,985,049.50	0.00	14,985,049.50	AA+	0.36
0.000% Due 01-17-17 FARMER MAC DISCOUNT			10,000,000	99.76 9,975,850.0		9,990,033.00	0.00	9,990,033.00	AA+	0.24
0.000% Due 01-17-17 FEDERAL HOME LOAN BANK-DISCOUNT			15,000,000	99.70 14,955,000.0	0 99.88	14,982,499.50	0.00	14,982,499.50	AA+	0.36
NOTE 0.000% Due 01-23-17			2,222,200			.,,	2.00	.,,		
FARMER MAC DISCOUNT 0.000% Due 01-27-17			20,000,000	99.74 19,947,500.0	0 99.88	19,975,556.00	0.00	19,975,556.00	AA+	0.48

PORTFOLIO APPRAISAL SAN MATEO COUNTY POOL

	Call Date	Call Price		Unit	Total	Market	Market	Accrued	Market Value +		Pct
Security	One	One	Quantity	Cost	Cost	Price	Value	Interest	Accrued Interest	S&P	Assets
FARMER MAC DISCOUNT 0.000% Due 01-27-17			5,000,000	99.74	4,986,875.00	99.88	4,993,889.00	0.00	4,993,889.00	AA+	0.12
FEDERAL HOME LOAN MORTGAGE CORPORATION			5,000,000	99.82	4,991,250.00	100.03	5,001,285.00	6,666.67	5,007,951.67	AA+	0.12
0.500% Due 01-27-17 FEDERAL HOME LOAN MORTGAGE CORPORATION			10,000,000	99.82	9,982,500.00	100.03	10,002,570.00	13,333.33	10,015,903.33	AA+	0.24
0.500% Due 01-27-17 FEDERAL HOME LOAN BANK-DISCOUNT NOTE			21,510,000	99.77	21,461,064.75	99.88	21,484,994.62	0.00	21,484,994.62	AA+	0.52
0.000% Due 02-01-17 FEDERAL HOME LOAN BANK-DISCOUNT NOTE			25,000,000	99.89	24,971,555.56	99.88	24,970,937.50	0.00	24,970,937.50	AA+	0.61
0.000% Due 02-01-17 FARM CREDIT DISCOUNT NOTE 0.000% Due 02-07-17			4,337,000	99.49	4,314,809.02	99.83	4,329,843.95	0.00	4,329,843.95	AA+	0.11
FARMER MAC DISCOUNT 0.000% Due 02-17-17			15,000,000	99.71	14,956,862.55	99.85	14,976,837.00	0.00	14,976,837.00	AA+	0.36
FARMER MAC DISCOUNT 0.000% Due 02-17-17			15,000,000	99.71	14,956,862.55	99.85	14,976,837.00	0.00	14,976,837.00	AA+	0.36
FARMER MAC DISCOUNT 0.000% Due 02-17-17			10,000,000	99.71	9,971,241.70	99.85	9,984,558.00	0.00	9,984,558.00	AA+	0.24
FARMER MAC DISCOUNT 0.000% Due 02-17-17			10,000,000		9,971,808.33	99.85	9,984,558.00	0.00	9,984,558.00	AA+	0.24
FEDERAL HOME LOAN BANK-DISCOUNT NOTE			17,000,000	99.76	16,959,176.39	99.86	16,975,550.60	0.00	16,975,550.60	AA+	0.41
0.000% Due 02-17-17 FEDERAL HOME LOAN MORTGAGE CORPORATION 0.875% Due 02-22-17			25,000,000	99.84	24,959,750.00	100.14	25,035,100.00	41,927.08	25,077,027.08	AA+	0.61
FEDERAL HOME LOAN MORTGAGE CORPORATION			15,000,000	100.00	15,000,600.00	100.20	15,030,045.00	9,583.33	15,039,628.33	AA+	0.36
1.000% Due 03-08-17 FEDERAL HOME LOAN BANK-DISCOUNT NOTE			12,014,000	99.83	11,993,115.70	99.83	11,993,957.04	0.00	11,993,957.04	AA+	0.29
0.000% Due 03-23-17 FEDERAL MORTGAGE CORPORATION DN			20,000,000	99.79	19,957,766.67	99.83	19,965,700.00	0.00	19,965,700.00	AA+	0.48
0.000% Due 03-27-17 FARM CREDIT DISCOUNT NOTE 0.000% Due 03-30-17			10,000,000	99.78	9,977,877.78	99.82	9,981,667.00	0.00	9,981,667.00	AA+	0.24

PORTFOLIO APPRAISAL SAN MATEO COUNTY POOL

	Call	Call							Market Value		
	Date	Price		Unit	Total	Market	Market	Accrued	+	0.0	Pct
Security	One	One	Quantity	Cost	Cost	Price	Value	Interest	Accrued Interest	S&P	Assets
FEDERAL HOME LOAN BANK-DISCOUNT NOTE			10,000,000	99.76	9,976,488.89	99.81	9,980,706.00	0.00	9,980,706.00	AA+	0.24
0.000% Due 03-31-17 FARMER MAC DISCOUNT 0.000% Due 04-19-17			15,000,000	99.72 1	14,958,137.50	99.76	14,963,875.50	0.00	14,963,875.50	AA+	0.36
FEDERAL NATIONAL MORTGAGE ASSOCIATION 0.750% Due 04-20-17			10,000,000	99.65	9,965,100.00	100.11	10,010,570.00	39,791.67	10,050,361.67	AA+	0.24
FEDERAL HOME LOAN BANK-DISCOUNT NOTE			5,000,000	99.29	4,964,708.33	99.61	4,980,653.00	0.00	4,980,653.00	AA+	0.12
0.000% Due 05-18-17 FEDERAL MORTGAGE CORPORATION DN			10,000,000	99.70	9,970,416.67	99.72	9,971,806.00	0.00	9,971,806.00	AA+	0.24
0.000% Due 05-22-17 FEDERAL HOME LOAN BANK 0.875% Due 05-24-17			10,000,000	99.81	9,980,700.00	100.16	10,016,230.00	38,159.72	10,054,389.72	AA+	0.24
FEDERAL HOME LOAN BANK 0.875% Due 05-24-17			15,000,000	99.81 1	14,971,050.00	100.16	15,024,345.00	57,239.58	15,081,584.58	AA+	0.36
FEDERAL HOME LOAN BANK-1 0.750% Due 05-25-17	11-25-16	100.00	20,000,000	100.00 2	20,000,000.00	100.01	20,003,000.00	65,000.00	20,068,000.00	AA+	0.49
FEDERAL HOME LOAN BANK 0.625% Due 05-30-17			13,000,000	99.92 1	12,989,210.00	100.05	13,006,110.00	33,854.17	13,039,964.17	AA+	0.32
FEDERAL HOME LOAN BANK 0.625% Due 05-30-17			10,000,000	99.92	9,991,700.00	100.05	10,004,700.00	26,041.67	10,030,741.67	AA+	0.24
FEDERAL HOME LOAN BANK 0.625% Due 05-30-17			10,000,000	99.92	9,991,700.00	100.05	10,004,700.00	26,041.67	10,030,741.67	AA+	0.24
FEDERAL MORTGAGE CORPORATION DN			10,000,000	99.66	9,965,622.22	99.67	9,967,067.00	0.00	9,967,067.00	AA+	0.24
0.000% Due 06-16-17 FEDERAL HOME LOAN MORTGAGE CORPORATION			15,000,000	99.48 1	14,922,450.00	100.27	15,039,990.00	50,833.33	15,090,823.33	AA+	0.37
1.000% Due 06-29-17 FEDERAL HOME LOAN BANK-1	01-20-17	100.00	25,000,000	100.00 2	25,000,000.00	100.00	24,999,925.00	52,604.17	25,052,529.17	AA+	0.61
0.750% Due 07-20-17 FEDERAL HOME LOAN BANK 0.750% Due 08-28-17			10,000,000	99.78	9,977,600.00	100.10	10,010,070.00	13,125.00	10,023,195.00	AA+	0.24
0.750% Due 08-26-17 FEDERAL HOME LOAN BANK 0.750% Due 08-28-17			10,000,000	99.78	9,977,600.00	100.10	10,010,070.00	13,125.00	10,023,195.00	AA+	0.24
FEDERAL NATIONAL MORTGAGE ASSOCIATION 1.000% Due 09-20-17			10,000,000	100.39 1	10,038,750.00	100.25	10,025,420.00	11,388.89	10,036,808.89	AA+	0.24

PORTFOLIO APPRAISAL SAN MATEO COUNTY POOL

Security	Call Date One	Call Price One	Quantity	Unit Cost	Total Cost	Market Price	Market Value	Accrued Interest	Market Value + Accrued Interest	S&P	Pct Assets
FEDERAL NATIONAL MORTGAGE ASSOCIATION			10,000,000	100.26	10,025,800.00	100.25	10,025,420.00	11,388.89	10,036,808.89	AA+	0.24
1.000% Due 09-20-17 FEDERAL NATIONAL MORTGAGE ASSOCIATION			10,000,000	100.24	10,024,300.00	100.25	10,025,420.00	11,388.89	10,036,808.89	AA+	0.24
1.000% Due 09-20-17 FEDERAL HOME LOAN MORTGAGE CORPORATION			5,000,000	100.00	5,000,000.00	100.24	5,012,105.00	4,722.22	5,016,827.22	AA+	0.12
1.000% Due 09-27-17 FEDERAL HOME LOAN MORTGAGE CORPORATION			10,500,000	100.26	10,527,300.00	100.24	10,525,420.50	9,916.67	10,535,337.17	AA+	0.26
1.000% Due 09-27-17 FEDERAL HOME LOAN MORTGAGE CORPORATION			25,000,000	100.26 2	25,065,000.00	100.24	25,060,525.00	23,611.11	25,084,136.11	AA+	0.61
1.000% Due 09-27-17 FEDERAL HOME LOAN MORTGAGE CORPORATION			10,000,000	100.27	10,026,900.00	100.24	10,024,210.00	9,444.44	10,033,654.44	AA+	0.24
1.000% Due 09-27-17 FEDERAL NATIONAL MORTGAGE ASSOCIATION			20,000,000	99.64	19,928,600.00	100.26	20,052,800.00	18,888.89	20,071,688.89	AA+	0.49
1.000% Due 09-27-17 FEDERAL NATIONAL MORTGAGE ASSOCIATION			10,000,000	99.64	9,964,300.00	100.26	10,026,400.00	9,444.44	10,035,844.44	AA+	0.24
1.000% Due 09-27-17 FEDERAL FARM CREDIT BANK-A 0.810% Due 09-28-17	11-08-16	100.00	7,500,000	100.00	7,500,000.00	99.99	7,499,175.00	5,568.75	7,504,743.75	AA+	0.18
FEDERAL FARM CREDIT BANK-A	11-08-16	100.00	7,500,000	100.00	7,500,000.00	99.99	7,499,175.00	5,568.75	7,504,743.75	AA+	0.18
0.810% Due 09-28-17 FEDERAL HOME LOAN BANK			5,000,000	99.78	4,989,150.00	99.92	4,995,915.00	434.03	4,996,349.03	AA+	0.12
0.625% Due 10-26-17 FEDERAL HOME LOAN BANK			20,000,000	00.79	19,956,600.00	99.92	19,983,660.00	1,736.11	19,985,396.11	AA+	0.49
0.625% Due 10-26-17			20,000,000	99.70	19,956,600.00	99.92	19,963,000.00	1,730.11	19,965,396.11	AA+	0.49
FEDERAL HOME LOAN BANK			25,000,000	99.78 2	24,945,750.00	99.92	24,979,575.00	2,170.14	24,981,745.14	AA+	0.61
0.625% Due 10-26-17 FEDERAL NATIONAL MORTGAGE ASSOCIATION			7,000,000	99.99	6,999,650.00	100.16	7,011,515.00	850.69	7,012,365.69	AA+	0.17
0.875% Due 10-26-17 FEDERAL NATIONAL MORTGAGE ASSOCIATION 0.875% Due 10-26-17			5,000,000	99.99	4,999,750.00	100.16	5,008,225.00	607.64	5,008,832.64	AA+	0.12

PORTFOLIO APPRAISAL SAN MATEO COUNTY POOL

Security	Call Date One	Call Price One	Quantity	Unit Cost	Total Cost	Market Price	Market Value	Accrued Interest	Market Value + Accrued Interest	S&P	Pct Assets
FEDERAL HOME LOAN MORTGAGE CORPORATION			5,000,000	100.00	5,000,000.00	100.03	5,001,715.00	416.67	5,002,131.67	AA+	0.12
0.750% Due 10-27-17 FEDERAL HOME LOAN MORTGAGE CORPORATION			5,000,000	100.00	5,000,000.00	100.03	5,001,715.00	416.67	5,002,131.67	AA+	0.12
0.750% Due 10-27-17 FEDERAL HOME LOAN MORTGAGE CORPORATION			10,000,000	100.00	10,000,000.00	100.03	10,003,430.00	833.33	10,004,263.33	AA+	0.24
0.750% Due 10-27-17 FEDERAL HOME LOAN MORTGAGE CORPORATION-B	11-28-16	100.00	5,000,000	100.00	5,000,000.00	100.02	5,001,125.00	21,250.00	5,022,375.00	AA+	0.12
1.000% Due 11-28-17 FEDERAL HOME LOAN MORTGAGE CORPORATION			5,000,000	99.90	4,994,850.00	100.30	5,014,970.00	18,888.89	5,033,858.89	AA+	0.12
1.000% Due 12-15-17 FEDERAL HOME LOAN MORTGAGE CORPORATION			10,000,000	99.90	9,989,700.00	100.30	10,029,940.00	37,777.78	10,067,717.78	AA+	0.24
1.000% Due 12-15-17 FEDERAL HOME LOAN MORTGAGE CORPORATION			25,000,000	99.90	24,974,250.00	100.30	25,074,850.00	94,444.44	25,169,294.44	AA+	0.61
1.000% Due 12-15-17 FEDERAL HOME LOAN BANK 1.000% Due 12-19-17			5,000,000	100.00	5,000,000.00	100.29	5,014,600.00	18,333.33	5,032,933.33	AA+	0.12
FEDERAL HOME LOAN BANK 1.000% Due 12-19-17			5,000,000	100.00	5,000,000.00	100.29	5,014,600.00	18,333.33	5,032,933.33	AA+	0.12
FEDERAL HOME LOAN BANK 1.000% Due 12-19-17			5,000,000	100.00	5,000,000.00	100.29	5,014,600.00	18,333.33	5,032,933.33	AA+	0.12
FEDERAL HOME LOAN BANK 1.000% Due 12-19-17			10,000,000	100.00	10,000,000.00	100.29	10,029,200.00	36,666.67	10,065,866.67	AA+	0.24
FEDERAL HOME LOAN BANK 1.000% Due 12-19-17			10,000,000	100.00	10,000,000.00	100.29	10,029,200.00	36,666.67	10,065,866.67	AA+	0.24
FEDERAL NATIONAL MORTGAGE ASSOCIATION 0.875% Due 12-20-17			10,000,000	99.55	9,955,500.00	100.14	10,014,450.00	31,840.28	10,046,290.28	AA+	0.24
FEDERAL NATIONAL MORTGAGE ASSOCIATION			5,000,000	99.72	4,986,150.00	100.11	5,005,425.00	10,086.81	5,015,511.81	AA+	0.12
0.875% Due 02-08-18 FEDERAL HOME LOAN MORTGAGE CORPORATION-B 1.050% Due 02-26-18	11-26-16	100.00	5,000,000	100.00	5,000,000.00	100.02	5,001,135.00	9,479.17	5,010,614.17	AA+	0.12

PORTFOLIO APPRAISAL SAN MATEO COUNTY POOL

Security	Call Date One	Call Price One	Quantity	Unit Cost	Total Cost	Market Price	Market Value	Accrued Interest	Market Value + Accrued Interest	S&P	Pct Assets
FEDERAL HOME LOAN MORTGAGE CORPORATION-B	11-26-16	100.00	5,000,000	100.00	5,000,000.00	100.02	5,001,135.00	9,479.17	5,010,614.17	AA+	0.12
1.050% Due 02-26-18 FEDERAL HOME LOAN BANK 0.875% Due 03-19-18			10,000,000	99.97	9,996,900.00	100.00	9,999,510.00	10,208.33	10,009,718.33	AA+	0.24
FEDERAL HOME LOAN BANK			10,000,000	99.97	9,996,900.00	100.00	9,999,510.00	10,208.33	10,009,718.33	AA+	0.24
0.875% Due 03-19-18 FEDERAL NATIONAL MORTGAGE ASSOCIATION			10,000,000	99.80	9,980,000.00	100.05	10,005,000.00	8,020.83	10,013,020.83	AA+	0.24
0.875% Due 03-28-18 FEDERAL HOME LOAN MORTGAGE CORPORATION			15,000,000	99.84	14,976,450.00	99.88	14,982,465.00	6,875.00	14,989,340.00	AA+	0.36
0.750% Due 04-09-18 FEDERAL HOME LOAN BANK 1.125% Due 04-25-18			10,000,000	99.95	9,995,400.00	100.40	10,040,430.00	1,875.00	10,042,305.00	AA+	0.24
FEDERAL HOME LOAN BANK			5,000,000	99.95	4,997,700.00	100.40	5,020,215.00	937.50	5,021,152.50	AA+	0.12
1.125% Due 04-25-18 FEDERAL HOME LOAN BANK			5,000,000	99.94	4,997,250.00	100.40	5,020,215.00	937.50	5,021,152.50	AA+	0.12
1.125% Due 04-25-18 FEDERAL HOME LOAN BANK			10,000,000	99.95	9,995,400.00	100.40	10,040,430.00	1,875.00	10,042,305.00	AA+	0.24
1.125% Due 04-25-18 FEDERAL HOME LOAN BANK			10,000,000	99.95	9,995,400.00	100.40	10,040,430.00	1,875.00	10,042,305.00	AA+	0.24
1.125% Due 04-25-18 FEDERAL HOME LOAN BANK			10,000,000	99.95	9,995,400.00	100.40	10,040,430.00	1,875.00	10,042,305.00	AA+	0.24
1.125% Due 04-25-18 FEDERAL NATIONAL MORTGAGE ASSOCIATION-B	01-30-17	100.00	2,500,000	100.00	2,500,000.00	100.02	2,500,417.50	0.00	2,500,417.50	AA+	0.06
1.000% Due 04-30-18 FEDERAL NATIONAL MORTGAGE ASSOCIATION-B	01-30-17	100.00	2,500,000	100.00	2,500,000.00	100.02	2,500,417.50	0.00	2,500,417.50	AA+	0.06
1.000% Due 04-30-18 FEDERAL NATIONAL MORTGAGE ASSOCIATION-B	01-30-17	100.00	2,500,000	100.00	2,500,000.00	100.02	2,500,417.50	0.00	2,500,417.50	AA+	0.06
1.000% Due 04-30-18 FEDERAL HOME LOAN MORTGAGE CORPORATION-1	11-10-16	100.00	2,500,000	100.00	2,500,000.00	100.00	2,500,052.50	12,468.75	2,512,521.25	AA+	0.06
1.050% Due 05-10-18 FEDERAL HOME LOAN MORTGAGE CORPORATION-1 1.050% Due 05-10-18	11-10-16	100.00	2,500,000	100.00	2,500,000.00	100.00	2,500,052.50	12,468.75	2,512,521.25	AA+	0.06

PORTFOLIO APPRAISAL SAN MATEO COUNTY POOL

Security	Call Date One	Call Price One	Quantity	Unit Cost	Total Cost	Market Price	Market Value	Accrued Interest	Market Value + Accrued Interest	S&P	Pct Assets
Cocumy		Onc	Quantity	0031		1 1100	Value	mercst	Accided interest		733013
FEDERAL HOME LOAN MORTGAGE CORPORATION-1	11-10-16	100.00	2,500,000	100.00	2,500,000.00	100.00	2,500,052.50	12,468.75	2,512,521.25	AA+	0.06
1.050% Due 05-10-18 FEDERAL NATIONAL MORTGAGE ASSOCIATION			10,000,000	99.79	9,978,600.00	100.03	10,002,810.00	38,888.89	10,041,698.89	AA+	0.24
0.875% Due 05-21-18 FEDERAL NATIONAL MORTGAGE ASSOCIATION			5,000,000	99.79	4,989,300.00	100.03	5,001,405.00	19,444.44	5,020,849.44	AA+	0.12
0.875% Due 05-21-18 FEDERAL NATIONAL MORTGAGE ASSOCIATION			5,000,000	99.79	4,989,300.00	100.03	5,001,405.00	19,444.44	5,020,849.44	AA+	0.12
0.875% Due 05-21-18 FEDERAL NATIONAL MORTGAGE ASSOCIATION			8,000,000	99.79	7,982,880.00	100.03	8,002,248.00	31,111.11	8,033,359.11	AA+	0.19
0.875% Due 05-21-18 FEDERAL HOME LOAN BANK-1 1.250% Due 06-08-18	03-08-17	100.00	10,000,000	100.21	10,021,400.00	100.24	10,023,580.00	18,402.78	10,041,982.78	AA+	0.24
FEDERAL HOME LOAN BANK-B	12-22-16	100.00	10,000,000	100.00	10,000,000.00	100.04	10,004,220.00	41,208.33	10,045,428.33	AA+	0.24
1.150% Due 06-22-18 FEDERAL HOME LOAN MORTGAGE CORPORATION-1			10,000,000	100.00	10,000,000.00	100.50	10,049,510.00	44,791.67	10,094,301.67	AA+	0.24
1.250% Due 06-22-18 FEDERAL HOME LOAN MORTGAGE CORPORATION-1			5,000,000	100.00	5,000,000.00	100.50	5,024,755.00	22,395.83	5,047,150.83	AA+	0.12
1.250% Due 06-22-18 FEDERAL HOME LOAN BANK			17,000,000	99.76	16,959,030.00	100.00	17,000,306.00	50,409.72	17,050,715.72	AA+	0.41
0.875% Due 06-29-18 FEDERAL HOME LOAN BANK			10,000,000	99.76	9,975,900.00	100.00	10,000,180.00	29,652.78	10,029,832.78	AA+	0.24
0.875% Due 06-29-18 FEDERAL HOME LOAN BANK			10,000,000	99.76	9,975,900.00	100.00	10,000,180.00	29,652.78	10,029,832.78	AA+	0.24
0.875% Due 06-29-18 FEDERAL HOME LOAN BANK			10,000,000	99.76	9,975,900.00	100.00	10,000,180.00	29,652.78	10,029,832.78	AA+	0.24
0.875% Due 06-29-18 FEDERAL HOME LOAN BANK			10,000,000	99.76	9,975,900.00	100.00	10,000,180.00	29,652.78	10,029,832.78	AA+	0.24
0.875% Due 06-29-18 FEDERAL HOME LOAN MORTGAGE	12-29-16	100.00	5,000,000	100.00	5,000,000.00	100.00	4,999,895.00	16,944.44	5,016,839.44	AA+	0.12
CORPORATION-1 1.000% Due 06-29-18	12-23-10	100.00	3,000,000	100.00	3,000,000.00	100.00	+,999,099.00	10,344.44	3,010,033.44	AAT	0.12
FEDERAL HOME LOAN MORTGAGE CORPORATION-1 1.000% Due 06-29-18	12-29-16	100.00	5,000,000	100.00	5,000,000.00	100.00	4,999,895.00	16,944.44	5,016,839.44	AA+	0.12

PORTFOLIO APPRAISAL SAN MATEO COUNTY POOL

Security	Call Date One	Call Price One	Quantity	Unit Cost	Total Cost	Market Price	Market Value	Accrued Interest	Market Value + Accrued Interest	S&P	Pct Assets
FEDERAL HOME LOAN MORTGAGE CORPORATION-1 1.000% Due 06-29-18	12-29-16	100.00	5,000,000	100.00	5,000,000.00	100.00	4,999,895.00	16,944.44	5,016,839.44	AA+	0.12
FEDERAL HOME LOAN MORTGAGE CORPORATION-1 1.000% Due 06-29-18	12-29-16	100.00	5,000,000	100.00	5,000,000.00	100.00	4,999,895.00	16,944.44	5,016,839.44	AA+	0.12
FEDERAL HOME LOAN MORTGAGE CORPORATION-1 1.000% Due 06-29-18	12-29-16	100.00	10,000,000	100.00	10,000,000.00	100.00	9,999,790.00	33,888.89	10,033,678.89	AA+	0.24
FEDERAL HOME LOAN MORTGAGE CORPORATION-1	12-29-16	100.00	5,000,000	100.00	5,000,000.00	100.00	4,999,895.00	16,944.44	5,016,839.44	AA+	0.12
1.000% Due 06-29-18 FEDERAL NATIONAL MORTGAGE ASSOCIATION			10,000,000	99.82	9,981,700.00	100.40	10,040,020.00	31,562.50	10,071,582.50	AA+	0.24
1.125% Due 07-20-18 FEDERAL HOME LOAN MORTGAGE CORPORATION-B	01-27-17	100.00	5,000,000	100.00	5,000,000.00	100.02	5,000,905.00	13,708.33	5,014,613.33	AA+	0.12
1.050% Due 07-27-18 FEDERAL NATIONAL MORTGAGE ASSOCIATION-B	01-27-17	100.00	2,500,000	100.00	2,500,000.00	99.82	2,495,387.50	5,711.81	2,501,099.31	AA+	0.06
0.875% Due 07-27-18 FEDERAL NATIONAL MORTGAGE ASSOCIATION-B	01-27-17	100.00	2,500,000	100.00	2,500,000.00	99.82	2,495,387.50	5,711.81	2,501,099.31	AA+	0.06
0.875% Due 07-27-18 FEDERAL NATIONAL MORTGAGE ASSOCIATION-B	01-27-17	100.00	2,500,000	100.00	2,500,000.00	99.82	2,495,387.50	5,711.81	2,501,099.31	AA+	0.06
0.875% Due 07-27-18 FEDERAL NATIONAL MORTGAGE ASSOCIATION-B	01-27-17	100.00	2,500,000	100.00	2,500,000.00	99.82	2,495,387.50	5,711.81	2,501,099.31	AA+	0.06
0.875% Due 07-27-18 FEDERAL HOME LOAN MORTGAGE CORPORATION-B	12-13-16	100.00	5,000,000	99.97	4,998,750.00	100.02	5,000,920.00	7,333.33	5,008,253.33	AA+	0.12
1.100% Due 09-13-18 FEDERAL HOME LOAN MORTGAGE CORPORATION-B	12-13-16	100.00	5,000,000	100.00	5,000,000.00	100.02	5,000,920.00	7,333.33	5,008,253.33	AA+	0.12
1.100% Due 09-13-18 FEDERAL HOME LOAN MORTGAGE CORPORATION-B 1.100% Due 09-13-18	12-13-16	100.00	10,000,000	100.00	10,000,000.00	100.02	10,001,840.00	14,666.67	10,016,506.67	AA+	0.24

PORTFOLIO APPRAISAL SAN MATEO COUNTY POOL

	Call	Call							Market Value		
Occupation	Date	Price	0	Unit	Total	Market	Market	Accrued	+	000	Pct
Security	One_	One	Quantity	Cost	Cost	Price	Value	Interest	Accrued Interest	S&P	Assets
FEDERAL HOME LOAN MORTGAGE CORPORATION-B	12-13-16	100.00	10,000,000	100.00	10,000,000.00	100.02	10,001,840.00	14,666.67	10,016,506.67	AA+	0.24
1.100% Due 09-13-18 FEDERAL HOME LOAN MORTGAGE CORPORATION-1 1.050% Due 09-28-18	03-28-17	100.00	5,000,000	100.00	5,000,000.00	99.76	4,988,175.00	4,812.50	4,992,987.50	AA+	0.12
FEDERAL HOME LOAN MORTGAGE CORPORATION-1 1.050% Due 09-28-18	03-28-17	100.00	2,500,000	100.00	2,500,000.00	99.76	2,494,087.50	2,406.25	2,496,493.75	AA+	0.06
FEDERAL HOME LOAN MORTGAGE CORPORATION-1 1.050% Due 09-28-18	03-28-17	100.00	2,500,000	100.00	2,500,000.00	99.76	2,494,087.50	2,406.25	2,496,493.75	AA+	0.06
FEDERAL HOME LOAN MORTGAGE CORPORATION-1 1.050% Due 09-28-18	03-28-17	100.00	5,000,000	100.00	5,000,000.00	99.76	4,988,175.00	4,812.50	4,992,987.50	AA+	0.12
FEDERAL HOME LOAN MORTGAGE CORPORATION-1 1.050% Due 09-28-18	03-28-17	100.00	5,000,000	100.00	5,000,000.00	99.76	4,988,175.00	4,812.50	4,992,987.50	AA+	0.12
FEDERAL HOME LOAN MORTGAGE CORPORATION-1 1.050% Due 09-28-18	03-28-17	100.00	5,000,000	100.00	5,000,000.00	99.76	4,988,175.00	4,812.50	4,992,987.50	AA+	0.12
FEDERAL HOME LOAN BANK 0.875% Due 10-01-18			20,000,000	99.93	19,986,400.00	99.95	19,990,600.00	14,583.33	20,005,183.33	AA+	0.49
FEDERAL HOME LOAN BANK			5,000,000	99.93	4,996,600.00	99.95	4,997,650.00	3,645.83	5,001,295.83	AA+	0.12
0.875% Due 10-01-18 FEDERAL HOME LOAN BANK 0.875% Due 10-01-18			5,000,000	99.93	4,996,600.00	99.95	4,997,650.00	3,645.83	5,001,295.83	AA+	0.12
FEDERAL HOME LOAN BANK 0.875% Due 10-01-18			5,000,000	99.93	4,996,600.00	99.95	4,997,650.00	3,645.83	5,001,295.83	AA+	0.12
FEDERAL HOME LOAN MORTGAGE CORP1 STEP-UP CO.4/27/17 0.625% Due 10-26-18	04-26-17	100.00	2,500,000	100.00	2,500,000.00	99.98	2,499,567.50	217.01	2,499,784.51	AA+	0.06
FEDERAL HOME LOAN MORTGAGE CORP1 STEP-UP CO.4/27/17 0.625% Due 10-26-18	04-26-17	100.00	2,500,000	100.00	2,500,000.00	99.98	2,499,567.50	217.01	2,499,784.51	AA+	0.06
FEDERAL HOME LOAN MORTGAGE CORP1 STEP-UP CO.4/27/17 0.625% Due 10-26-18	04-26-17	100.00	2,500,000	100.00	2,500,000.00	99.98	2,499,567.50	217.01	2,499,784.51	AA+	0.06
FEDERAL HOME LOAN MORTGAGE CORP1 STEP-UP CO.4/27/17 0.625% Due 10-26-18	04-26-17	100.00	2,500,000	100.00	2,500,000.00	99.98	2,499,567.50	217.01	2,499,784.51	AA+	0.06

PORTFOLIO APPRAISAL SAN MATEO COUNTY POOL

Security	Call Date One	Call Price One	Quantity	Unit Cost	Total Cost	Market Price	Market Value	Accrued Interest	Market Value + Accrued Interest	S&P	Pct Assets
FEDERAL HOME LOAN MORTGAGE CORP1 STEP-UP CO.4/27/17 0.625% Due 10-26-18	04-26-17	100.00	5,000,000	100.00	5,000,000.00	99.98	4,999,135.00	434.03	4,999,569.03	AA+	0.12
FEDERAL NATIONAL MORTGAGE ASSOCIATION-B 1.125% Due 10-29-18	01-29-17	100.00	5,000,000	100.00	5,000,000.00	99.95	4,997,285.00	312.50	4,997,597.50	AA+	0.12
FEDERAL NATIONAL MORTGAGE ASSOCIATION-B	01-29-17	100.00	5,000,000	100.00	5,000,000.00	99.95	4,997,285.00	312.50	4,997,597.50	AA+	0.12
1.125% Due 10-29-18 FEDERAL NATIONAL MORTGAGE ASSOCIATION-B	01-29-17	100.00	5,000,000	100.00	5,000,000.00	99.95	4,997,285.00	312.50	4,997,597.50	AA+	0.12
1.125% Due 10-29-18 FEDERAL NATIONAL MORTGAGE ASSOCIATION-B	01-29-17	100.00	5,000,000	100.00	5,000,000.00	99.95	4,997,285.00	312.50	4,997,597.50	AA+	0.12
1.125% Due 10-29-18 FEDERAL NATIONAL MORTGAGE ASSOCIATION-B	01-29-17	100.00	10,000,000	100.00	10,000,000.00	99.95	9,994,570.00	625.00	9,995,195.00	AA+	0.24
1.125% Due 10-29-18 FEDERAL NATIONAL MORTGAGE ASSOCIATION			10,000,000	99.85	9,985,100.00	100.34	10,034,350.00	42,812.50	10,077,162.50	AA+	0.24
1.125% Due 12-14-18 FEDERAL NATIONAL MORTGAGE ASSOCIATION-1	01-25-17	100.00	5,000,000	100.00	5,000,000.00	99.94	4,996,900.00	13,333.33	5,010,233.33	AA+	0.12
1.000% Due 01-25-19 FEDERAL HOME LOAN MORTGAGE CORPORATION-1	07-30-18	100.00	2,500,000	100.00	2,500,000.00	99.77	2,494,200.00	5,937.50	2,500,137.50	AA+	0.06
0.950% Due 01-30-19 FEDERAL HOME LOAN MORTGAGE CORPORATION-1	07-30-18	100.00	2,500,000	100.00	2,500,000.00	99.77	2,494,200.00	5,937.50	2,500,137.50	AA+	0.06
0.950% Due 01-30-19 FEDERAL NATIONAL MORTGAGE ASSOCIATION-1	02-22-17	100.00	10,000,000	100.73	10,073,250.00	100.22	10,021,850.00	31,145.83	10,052,995.83	AA+	0.24
1.625% Due 02-22-19 FEDERAL NATIONAL MORTGAGE ASSOCIATION-1	02-22-17	100.00	5,000,000	100.78	5,039,050.00	100.22	5,010,925.00	15,572.92	5,026,497.92	AA+	0.12
1.625% Due 02-22-19 FEDERAL NATIONAL MORTGAGE ASSOCIATION-1 1.250% Due 05-16-19	11-16-16	100.00	2,500,000	100.00	2,500,000.00	100.00	2,500,017.50	14,322.92	2,514,340.42	AA+	0.06

PORTFOLIO APPRAISAL SAN MATEO COUNTY POOL

Security	Call Date One	Call Price One	Quantity	Unit Cost	Total Cost	Market Price	Market Value	Accrued Interest	Market Value + Accrued Interest	S&P	Pct Assets
FEDERAL NATIONAL MORTGAGE ASSOCIATION-1 1.250% Due 05-16-19	11-16-16	100.00	2,500,000	100.00	2,500,000.00	100.00	2,500,017.50	14,322.92	2,514,340.42	AA+	0.06
FEDERAL NATIONAL MORTGAGE ASSOCIATION-1 1.750% Due 05-17-19	11-17-16	100.00	5,000,000	100.57	5,028,700.00	100.06	5,002,775.00	39,861.11	5,042,636.11	AA+	0.12
FEDERAL NATIONAL MORTGAGE ASSOCIATION-1	11-17-16	100.00	5,000,000	100.57	5,028,700.00	100.06	5,002,775.00	39,861.11	5,042,636.11	AA+	0.12
1.750% Due 05-17-19 FEDERAL NATIONAL MORTGAGE ASSOCIATION-1	11-17-16	100.00	10,000,000	100.48	10,048,316.67	100.06	10,005,550.00	79,722.22	10,085,272.22	AA+	0.24
1.750% Due 05-17-19 FEDERAL NATIONAL MORTGAGE ASSOCIATION-1	11-17-16	100.00	5,000,000	100.63	5,031,394.44	100.06	5,002,775.00	39,861.11	5,042,636.11	AA+	0.12
1.750% Due 05-17-19 FEDERAL NATIONAL MORTGAGE ASSOCIATION			5,000,000	99.95	4,997,350.00	101.79	5,089,520.00	31,840.28	5,121,360.28	AA+	0.12
1.750% Due 06-20-19 FEDERAL HOME LOAN BANK			10,000,000	99.96	9,995,800.00	100.26	10,025,870.00	40,625.00	10,066,495.00	AA+	0.24
1.125% Due 06-21-19 FEDERAL HOME LOAN BANK 1.125% Due 06-21-19			10,000,000	99.96	9,995,800.00	100.26	10,025,870.00	40,625.00	10,066,495.00	AA+	0.24
FEDERAL HOME LOAN BANK 1.125% Due 06-21-19			10,000,000	99.96	9,995,800.00	100.26	10,025,870.00	40,625.00	10,066,495.00	AA+	0.24
FEDERAL NATIONAL MORTGAGE ASSOCIATION-1 1.000% Due 07-26-19	01-26-17	100.00	5,000,000	100.00	5,000,000.00	99.30	4,965,245.00	13,194.44	4,978,439.44	AA+	0.12
FEDERAL NATIONAL MORTGAGE ASSOCIATION-1	01-26-17	100.00	2,500,000	100.00	2,500,000.00	99.30	2,482,622.50	6,597.22	2,489,219.72	AA+	0.06
1.000% Due 07-26-19 FEDERAL NATIONAL MORTGAGE ASSOCIATION-1	01-26-17	100.00	2,500,000	100.00	2,500,000.00	99.30	2,482,622.50	6,597.22	2,489,219.72	AA+	0.06
1.000% Due 07-26-19 FEDERAL NATIONAL MORTGAGE ASSOCIATION-1	01-26-17	100.00	2,500,000	100.00	2,500,000.00	99.30	2,482,622.50	6,597.22	2,489,219.72	AA+	0.06
1.000% Due 07-26-19 FEDERAL NATIONAL MORTGAGE ASSOCIATION-1 1.000% Due 07-26-19	01-26-17	100.00	2,500,000	100.00	2,500,000.00	99.30	2,482,622.50	6,597.22	2,489,219.72	AA+	0.06

PORTFOLIO APPRAISAL SAN MATEO COUNTY POOL

	Call Date	Call Price		Unit	Total	Market	Market	Accrued	Market Value +		Pct
Security	One	One	Quantity	Cost	Cost	Price	Value	Interest	Accrued Interest	S&P	Assets
FEDERAL NATIONAL MORTGAGE ASSOCIATION-1	07-26-17	100.00	10,000,000	100.01	10,000,625.00	99.54	9,953,600.00	29,687.50	9,983,287.50	AA+	0.24
1.125% Due 07-26-19 FEDERAL NATIONAL MORTGAGE ASSOCIATION-1 1.125% Due 07-26-19	07-26-17	100.00	3,805,000	100.06	3,807,164.09	99.54	3,787,344.80	11,296.09	3,798,640.89	AA+	0.09
FEDERAL HOME LOAN BANK 0.875% Due 08-05-19			5,000,000	99.81	4,990,400.00	99.48	4,973,925.00	10,572.92	4,984,497.92	AA+	0.12
0.675 % Due 08-05-19 FEDERAL HOME LOAN BANK 0.875% Due 08-05-19			5,000,000	99.81	4,990,400.00	99.48	4,973,925.00	10,572.92	4,984,497.92	AA+	0.12
0.875% Due 06-05-19 FEDERAL HOME LOAN BANK 0.875% Due 08-05-19			5,000,000	99.81	4,990,400.00	99.48	4,973,925.00	10,572.92	4,984,497.92	AA+	0.12
FEDERAL NATIONAL MORTGAGE ASSOCIATION			5,000,000	99.44	4,971,850.00	101.95	5,097,435.00	11,909.72	5,109,344.72	AA+	0.12
1.750% Due 09-12-19 FEDERAL NATIONAL MORTGAGE ASSOCIATION			5,000,000	99.44	4,971,850.00	101.95	5,097,435.00	11,909.72	5,109,344.72	AA+	0.12
1.750% Due 09-12-19 FEDERAL HOME LOAN BANK			5,000,000	99.91	4,995,650.00	99.83	4,991,495.00	4,861.11	4,996,356.11	AA+	0.12
1.000% Due 09-26-19 FEDERAL HOME LOAN BANK			10,000,000	99.91	9,991,300.00	99.83	9,982,990.00	9,722.22	9,992,712.22	AA+	0.24
1.000% Due 09-26-19 FEDERAL HOME LOAN BANK			10,000,000	99.91	9,991,300.00	99.83	9,982,990.00	9,722.22	9,992,712.22	AA+	0.24
1.000% Due 09-26-19 FEDERAL NATIONAL MORTGAGE ASSOCIATION-1	10-17-17	100.00	2,500,000	99.95	2,498,750.00	99.71	2,492,845.00	1,069.44	2,493,914.44	AA+	0.06
1.100% Due 10-17-19 FEDERAL NATIONAL MORTGAGE ASSOCIATION-1	10-17-17	100.00	2,500,000	99.95	2,498,750.00	99.71	2,492,845.00	1,069.44	2,493,914.44	AA+	0.06
1.100% Due 10-17-19 FEDERAL NATIONAL MORTGAGE ASSOCIATION-1	10-17-17	100.00	2,500,000	99.95	2,498,750.00	99.71	2,492,845.00	1,069.44	2,493,914.44	AA+	0.06
1.100% Due 10-17-19 FEDERAL NATIONAL MORTGAGE ASSOCIATION-1	10-17-17	100.00	2,500,000	99.95	2,498,750.00	99.71	2,492,845.00	1,069.44	2,493,914.44	AA+	0.06
1.100% Due 10-17-19 FEDERAL NATIONAL MORTGAGE ASSOCIATION 1.750% Due 11-26-19			7,500,000	99.55	7,466,550.00	101.91	7,643,377.50	123,958.33	7,767,335.83	AA+	0.19

PORTFOLIO APPRAISAL SAN MATEO COUNTY POOL

Security	Call Date One	Call Price One	Quantity	Unit Cost	Total Cost	Market Price	Market Value	Accrued Interest	Market Value + Accrued Interest	S&P	Pct Assets
FEDERAL NATIONAL MORTGAGE ASSOCIATION			10,000,000	99.90	9,989,900.00	101.59	10,158,710.00	45,138.89	10,203,848.89	AA+	0.25
1.625% Due 01-21-20 FEDERAL NATIONAL MORTGAGE ASSOCIATION			10,000,000	99.65	9,965,100.00	101.17	10,116,580.00	53,750.00	10,170,330.00	AA+	0.25
1.500% Due 06-22-20 FEDERAL NATIONAL MORTGAGE ASSOCIATION			5,000,000	99.91	4,995,350.00	100.77	5,038,270.00	31,250.00	5,069,520.00	AA+	0.12
1.500% Due 11-30-20 FEDERAL HOME LOAN BANK 1.125% Due 07-14-21			5,000,000	99.51	4,975,350.00	98.81	4,940,420.00	16,718.75	4,957,138.75	AA+	0.12
FEDERAL HOME LOAN BANK			5,000,000	99.51	4,975,350.00	98.81	4,940,420.00	16,718.75	4,957,138.75	AA+	0.12
1.125% Due 07-14-21 FEDERAL HOME LOAN BANK 1.125% Due 07-14-21			5,000,000	99.51	4,975,350.00	98.81	4,940,420.00	16,718.75	4,957,138.75	AA+	0.12
FEDERAL HOME LOAN BANK			5,000,000	99.51	4,975,350.00	98.81	4,940,420.00	16,718.75	4,957,138.75	AA+	0.12
1.125% Due 07-14-21 FEDERAL HOME LOAN BANK			5,000,000	99.51	4,975,350.00	98.81	4,940,420.00	16,718.75	4,957,138.75	AA+	0.12
1.125% Due 07-14-21 FEDERAL NATIONAL MORTGAGE ASSOCIATION			10,000,000	99.59	9,959,500.00	99.10	9,910,220.00	25,694.44	9,935,914.44	AA+	0.24
1.250% Due 08-17-21		1	1,650,936,000	1,6	49,022,650.58	1	1,651,556,744.15	2,911,190.54	1,654,467,934.69		40.09
US INSTRUMENTALITIES INTL BK RECON & DEVELOP 0.625% Due 05-02-17			10,000,000	100.13	10,012,927.78	99.88	9,987,900.00	31,076.39	10,018,976.39	AAA	0.24
INTL BK RECON & DEVELOP			15,000,000	99.82	14,973,450.00	99.77	14,965,275.00	4,375.00	14,969,650.00	AAA	0.36
0.875% Due 07-19-18 INTL BK RECON & DEVELOP			15,000,000	99.82	14,973,450.00	99.77	14,965,275.00	4,375.00	14,969,650.00	AAA	0.36
0.875% Due 07-19-18 INTL BK RECON & DEVELOP	04-26-17	100.00	2,500,000	100.00	2,500,000.00	99.69	2,492,227.50	434.03	2,492,661.53	AAA	0.06
1.250% Due 04-26-19 INTL BK RECON & DEVELOP	04-26-17	100.00	2,500,000	100.00	2,500,000.00	99.69	2,492,227.50	434.03	2,492,661.53	AAA	0.06
1.250% Due 04-26-19 INTL BK RECON & DEVELOP	04-26-17	100.00	2,500,000	100.00	2,500,000.00	99.69	2,492,227.50	434.03	2,492,661.53	AAA	0.06
1.250% Due 04-26-19 INTL BK RECON & DEVELOP	04-26-17	100.00	2,500,000	100.00	2,500,000.00	99.69	2,492,227.50	434.03	2,492,661.53	AAA	0.06
1.250% Due 04-26-19 INTL BK RECON & DEVELOP 1.625% Due 03-09-21			20,000,000	99.85	19,969,400.00	100.70	20,139,260.00	46,944.44	20,186,204.44	AAA	0.49

PORTFOLIO APPRAISAL SAN MATEO COUNTY POOL

Security	Call Date One	Call Price One	Quantity	Unit Cost	Total Cost	Market Price	Market Value	Accrued Interest	Market Value + Accrued Interest	S&P	Pct Assets
INTL BK RECON & DEVELOP 1.375% Due 05-24-21			20,000,000	99.74	19,948,000.00	99.44	19,887,940.00	119,930.56	20,007,870.56	AAA	0.48
			90,000,000	8	89,877,227.78		89,914,560.00	208,437.50	90,122,997.50		2.18
FLOATING RATE SECURITIES COCA-COLA CO./THE			10,000,000	100.00	10,000,000.00	100.00	10,000,000.00	18,619.61	10,018,619.61	AA-	0.24
0.737% Due 11-01-16								,			
PROCTER & GAMBLE CO FLOATER 0.717% Due 11-04-16			4,000,000	100.00	4,000,000.00	100.00	4,000,072.00	7,006.76	4,007,078.76	AA-	0.10
TORONTO-DOMINION BANK 0.916% Due 01-06-17			20,000,000	100.00 2	20,000,000.00	100.04	20,008,300.00	12,218.00	20,020,518.00	AA-	0.49
GENERAL ELECTRIC CAPITAL CORP. 0.945% Due 01-09-17			7,000,000	100.00	7,000,000.00	100.09	7,006,020.00	4,040.79	7,010,060.79	AA+	0.17
BERKSHIRE HATHAWAY FIN			15,000,000	100.00 1	15,000,000.00	100.04	15,006,435.00	7,127.75	15,013,562.75	AA	0.36
0.815% Due 01-10-17 JPMORGAN CHASE & CO FRN			20,000,000	100.30 2	20,059,368.33	100.10	20,020,500.00	57,193.89	20,077,693.89	A-	0.49
1.337% Due 02-15-17 JPMORGAN CHASE & CO FRN			5,000,000	100.31	5,015,284.86	100.10	5,005,125.00	14,298.47	5,019,423.47	A-	0.12
1.337% Due 02-15-17 EXXON MOBIL CORPORATION			25,000,000	100.00 2	25,000,000.00	100.03	25,008,250.00	22,121.53	25,030,371.53	AA+	0.61
0.692% Due 03-15-17 BANK OF NOVA SCOTIA			25,000,000	100.00	25,000,000.00	100.06	25,014,700.00	13,536.11	25,028,236.11	A+	0.61
0.975% Due 04-11-17 GENERAL ELECTRIC CAPITAL CORP.			3,000,000		3,000,000.00	100.10	3,002,997.00	5,738.63	3,008,735.63	AA+	0.07
0.906% Due 05-15-17								,			
ORACLE CORP FLOATER 0.857% Due 07-07-17			25,000,000		25,000,000.00	100.09	25,022,650.00	14,285.00	25,036,935.00	AA-	0.61
BANK OF MONTREAL 0.923% Due 07-14-17			19,200,000		19,192,320.00	100.02	19,204,761.60	8,371.71	19,213,133.31	A+	0.47
PNC BANK NA-1 0.937% Due 08-01-17			5,000,000	100.00	5,000,000.00	100.00	4,999,955.00	11,837.58	5,011,792.58	Α	0.12
WELLS FARGO BANK NA 1.175% Due 09-07-17			15,000,000	100.00 1	15,000,000.00	100.25	15,037,500.00	26,428.50	15,063,928.50	AA-	0.37
HOME DEPOT INC FLOATER 1.022% Due 09-15-17			5,000,000	100.00	5,000,000.00	100.29	5,014,635.00	6,532.64	5,021,167.64	Α	0.12
CHEVRON CORP			15,000,000	100.00 1	15,000,000.00	100.10	15,015,255.00	24,878.12	15,040,133.12	AA-	0.36
0.796% Due 11-15-17 TOYOTA MOTOR CREDIT			5,000,000	100.00	5,000,000.00	100.17	5,008,470.00	2,604.85	5,011,074.85	AA-	0.12
CORPFLOATER 0.987% Due 01-12-18											

PORTFOLIO APPRAISAL SAN MATEO COUNTY POOL

Security	Call Date One	Call Price One	Quantity	Unit Cost	Total Cost	Market Price	Market Value	Accrued Interest	Market Value + Accrued Interest	S&P	Pct Assets
US BANK NA CINCINNATI			12,000,000	100.00	12,000,000.00	100.02	12,002,616.00	1,701.67	12,004,317.67	AA-	0.29
1.021% Due 01-26-18 IBM CORP FLOAT 0.824% Due 02-06-18			10,000,000	100.00	10,000,000.00	100.23	10,022,760.00	19,686.83	10,042,446.83	AA-	0.24
0.824% Due 02-06-18 APPLE INC. 0.887% Due 05-03-18			15,000,000	100.00	15,000,000.00	100.23	15,034,260.00	32,878.08	15,067,138.08	AA+	0.36
APPLE INC. 0.887% Due 05-03-18			10,000,000	100.08	10,008,400.00	100.23	10,022,840.00	21,918.72	10,044,758.72	AA+	0.24
APPLE INC. 0.887% Due 05-03-18			5,000,000	100.08	5,004,200.00	100.23	5,011,420.00	10,959.36	5,022,379.36	AA+	0.12
MERCK & CO INC. 0.986% Due 05-18-18			10,000,000	100.00	10,000,000.00	100.49	10,049,380.00	19,995.92	10,069,375.92	AA	0.24
CISCO SYSTEMS INC 0.962% Due 06-15-18			10,000,000	100.00	10,000,000.00	100.28	10,028,270.00	12,298.61	10,040,568.61	AA-	0.24
ROYAL BANK OF CANADA 1.291% Due 07-30-18			10,000,000	100.00	10,000,000.00	100.18	10,018,000.00	358.75	10,018,358.75	AA-	0.24
US BANKCORP 1.114% Due 04-25-19			12,200,000	99.99	12,198,292.00	100.15	12,218,019.40	2,266.15	12,220,285.55	A+	0.30
BANK OF MONTREAL 1.329% Due 07-18-19			7,000,000	100.00	7,000,000.00	100.19	7,013,468.00	3,359.67	7,016,827.67	A+	0.17
SVENSKA HANDELSBANKEN AB FLOATER			10,000,000	100.00	10,000,000.00	100.11	10,011,270.00	20,244.74	10,031,514.74	AA-	0.24
1.325% Due 09-06-19 BANK OF NY MELLON CORP 1.498% Due 08-17-20			5,000,000	100.00	5,000,000.00	101.32	5,066,100.00	15,600.00	5,081,700.00	Α	0.12
			339,400,000	3	39,477,865.19		339,874,029.00	418,108.44	340,292,137.44		8.25
CORPORATE BONDS PROCTER & GAMBLE CO. 0.750% Due 11-04-16			5,000,000	99.99	4,999,550.00	100.00	4,999,985.00	18,437.50	5,018,422.50	AA-	0.12
BANK OF NOVA SCOTIA 1.100% Due 12-13-16			10,000,000	99.97	9,997,100.00	100.03	10,003,270.00	42,166.67	10,045,436.67	A+	0.24
EXXON MOBIL CORPORATION 0.921% Due 03-15-17			20,000,000	100.00	20,000,000.00	100.04	20,007,140.00	23,536.67	20,030,676.67	AA+	0.49
EXXON MOBIL CORPORATION 0.921% Due 03-15-17			5,000,000	100.20	5,010,200.00	100.04	5,001,785.00	5,884.17	5,007,669.17	AA+	0.12
GENERAL ELECTRIC CAPITAL CORPORATION 2.300% Due 04-27-17			5,000,000	103.73	5,186,500.00	100.65	5,032,510.00	1,277.78	5,033,787.78	AA+	0.12

PORTFOLIO APPRAISAL SAN MATEO COUNTY POOL

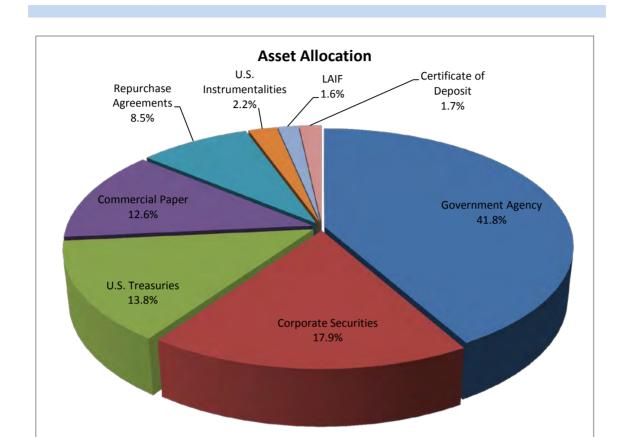
	Call	Call							Market Value		
	Date	Price		Unit	Total	Market	Market	Accrued	+		Pct
Security	One	One	Quantity	Cost	Cost	Price	Value	Interest	Accrued Interest	S&P	Assets
GENERAL ELECTRIC CAPITAL			5,000,000	99.98	4,999,250.00	100.15	5,007,480.00	28,819.44	5,036,299.44	AA+	0.12
CORPORATION								,	, ,		
1.250% Due 05-15-17											
WALT DISNEY COMPANY/THE			15,000,000	99.82	14,973,000.00	100.07	15,009,930.00	54,687.50	15,064,617.50	Α	0.36
0.875% Due 05-30-17			05 000 000	00.07	04 000 500 00	400.04	05 000 705 00	440,000,00	05 404 740 00		0.04
WELLS FARGO & COMPANY 1.150% Due 06-02-17			25,000,000	99.87	24,968,500.00	100.01	25,002,725.00	118,993.06	25,121,718.06	Α	0.61
3M COMPANY			9,595,000	100.47	9,640,576.25	100.14	9,608,864.77	33,315.97	9,642,180.75	AA-	0.23
1.000% Due 06-26-17			0,000,000	100.47	0,040,070.20	100.14	0,000,004.77	00,010.01	0,042,100.70	701	0.20
TOYOTA MOTOR CREDIT CORPORATION			10,000,000	99.94	9,994,200.00	100.33	10,032,640.00	9,027.78	10,041,667.78	AA-	0.24
1.250% Due 10-05-17											
TOYOTA MOTOR CREDIT CORPORATION			15,000,000	100.30	15,045,000.00	100.33	15,048,960.00	13,541.67	15,062,501.67	AA-	0.37
1.250% Due 10-05-17 CHEVRON CORP			15,000,000	100.00	15 000 000 00	100.01	1E 020 000 00	06 220 00	4E 407 000 00	Λ Λ	0.26
1.344% Due 11-09-17			15,000,000	100.00	15,000,000.00	100.21	15,030,900.00	96,320.00	15,127,220.00	AA-	0.36
CHEVRON CORP			10,000,000	100.00	10,000,000.00	100.16	10,015,510.00	62.019.44	10,077,529.44	AA-	0.24
1.345% Due 11-15-17			. 0,000,000		.0,000,000.00		. 0,0 . 0,0 . 0.00	0=,0.0	.0,0,020		0.2
TOYOTA MOTOR CREDIT CORPORATION			5,000,000	99.86	4,993,150.00	100.21	5,010,465.00	21,951.39	5,032,416.39	AA-	0.12
1.450% Due 01-12-18											
IBM CORP.			5,000,000	99.69	4,984,750.00	99.99	4,999,540.00	13,281.25	5,012,821.25	AA-	0.12
1.125% Due 02-06-18 ELI LILLY & CO			5,000,000	99.91	4,995,600.00	100.31	5,015,725.00	10,416.67	5,026,141.67	AA-	0.12
1.250% Due 03-01-18			5,000,000	99.91	4,995,600.00	100.51	5,015,725.00	10,416.67	5,020,141.07	AA-	0.12
CHEVRON CORP			15,000,000	100.00	15,000,000.00	100.16	15,024,405.00	33,556.25	15,057,961.25	AA-	0.36
1.365% Due 03-02-18								,	, ,		
EXXON MOBIL CORPORATION			12,000,000	100.00	12,000,000.00	100.29	12,034,392.00	23,925.00	12,058,317.00	AA+	0.29
1.305% Due 03-06-18							.=				
BANK OF MONTREAL 1.400% Due 04-10-18			15,000,000	99.94	14,990,400.00	100.06	15,008,400.00	12,250.00	15,020,650.00	A+	0.36
MICROSOFT CORP.			5,000,000	99.94	4,996,850.00	99.94	4,997,195.00	25,000.00	5,022,195.00	AAA	0.12
1.000% Due 05-01-18			3,000,000	33.34	4,000,000.00	33.34	4,557,155.00	25,000.00	3,022,133.00	/\/\	0.12
APPLE INC.			15,000,000	99.63	14,944,650.00	99.87	14,980,185.00	74,166.67	15,054,351.67	AA+	0.36
1.000% Due 05-03-18											
BERKSHIRE HATHAWAY FIN.			8,000,000	99.94	7,995,360.00	100.09	8,007,512.00	47,955.56	8,055,467.56	AA	0.19
1.300% Due 05-15-18			45 000 000	00.70	44.050.000.00	400.00	45.044.005.00	00.040.07	45 404 004 07		0.00
BERKSHIRE HATHAWAY FIN. 1,300% Due 05-15-18			15,000,000	99.72	14,958,300.00	100.09	15,014,085.00	89,916.67	15,104,001.67	AA	0.36
CHEVRON CORP			10,000,000	100.00	10,000,000.00	100.68	10,068,370.00	60,607.22	10,128,977.22	AA-	0.24
1.718% Due 06-24-18			. 0,000,000	100.00	. 5,500,000.00	.00.00	. 5,000,01 0.00	00,007.22	.0,120,011.22	, , , ,	V. <u>~</u> '
BERKSHIRE HATHAWAY INC			5,000,000	99.99	4,999,400.00	99.85	4,992,720.00	12,138.89	5,004,858.89	AA	0.12
1.150% Due 08-15-18											

PORTFOLIO APPRAISAL SAN MATEO COUNTY POOL

Security	Call Date One	Call Price One	Quantity	Unit Total Cost Cost	Marke Price	Market Value	Accrued Interest	Market Value + Accrued Interest	S&P	Pct Assets
Bank of Montreal			10,000,000	100.00 9,999,600	.00 99.83	9,983,140.00	23,625.00	10,006,765.00	A+	0.24
1.350% Due 08-28-18 TORONTO-DOMINION BANK			15,000,000	99.98 14,997,300	.00 99.99	14,998,245.00	33,229.17	15,031,474.17	AA-	0.36
1.450% Due 09-06-18 CHEVRON CORP 1.790% Due 11-16-18			10,000,000	100.00 10,000,000	.00 100.85	10,085,280.00	82,041.67	10,167,321.67	AA-	0.24
EXXON MOBIL CORPORATION 1.819% Due 03-15-19			15,000,000	100.00 15,000,000	.00 101.12	15,167,280.00	34,864.17	15,202,144.17	AA+	0.37
3M COMPANY 1.625% Due 06-15-19			15,000,000	99.43 14,915,100	.00 100.89	15,133,215.00	92,083.33	15,225,298.33	AA-	0.37
WALT DISNEY COMPANY/THE 0.875% Due 07-12-19			5,000,000	99.66 4,983,200	.00 98.98	4,948,765.00	13,246.53	4,962,011.53	Α	0.12
BANK OF MONTREAL 1.500% Due 07-18-19			10,000,000	99.90 9,990,400	.00 99.61	9,961,350.00	42,916.67	10,004,266.67	A+	0.24
US BANK NA 2.125% Due 10-28-19			10,000,000	99.91 9,991,000	.00 101.69	10,168,570.00	1,770.83	10,170,340.83	AA-	0.25
WELLS FARGO & COMPANY 2.150% Due 01-30-20			15,000,000	99.86 14,979,600	.00 100.74	15,111,705.00	80,625.00	15,192,330.00	Α	0.37
ROYAL BANK OF CANADA 2.150% Due 03-06-20			15,000,000	99.90 14,985,150	.00 101.11	15,165,870.00	49,270.83	15,215,140.83	AA-	0.37
TORONTO-DOMINION BANK 2.125% Due 04-07-21			10,000,000	99.83 9,983,000	.00 100.70	10,069,870.00	14,166.67	10,084,036.67	AA-	0.24
			394,595,000	394,496,686	.25	395,747,983.77	1,401,033.06	397,149,016.83		9.61
TOTAL PORTFOLIO			4,119,931,000	4,114,445,887	.44	4,119,184,220.98	6,044,778.15	4,125,228,999.12		100.00

^{**} TOTAL COST DOES NOT REFLECT AMORTIZATIONS OR ACCRETIONS BUT INCLUDES PURCHASED ACCRUED INTEREST. MARKET PRICES ARE DOWNLOADED THROUGH (IDC) INTERACTIVE DATA CORP.

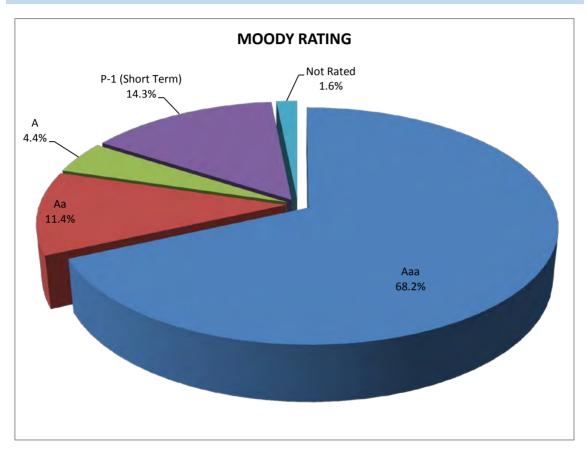
San Mateo County Treasurer - Asset Allocation as of October 31, 2016



Sector:	Market Value:*	
Covernment Agency	1,724,575,639	41.8%
Government Agency	, , ,	, .
Corporate Securities	737,441,154	17.9%
U.S. Treasuries	567,917,355	13.8%
Commercial Paper	520,556,918	12.6%
Repurchase Agreements	349,500,000	8.5%
U.S. Instrumentalities	90,122,998	2.2%
LAIF	65,019,067	1.6%
Certificate of Deposit	70,095,869	1.7%
Totals	4,125,228,999	100.0%

^{*}Market Values listed include accrued interest for the reported period.

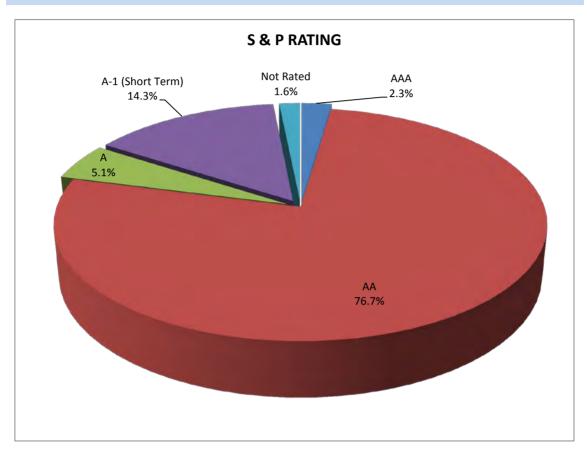
San Mateo County Treasurer - Credit Quality as of October 31, 2016



Rating:	Market Value:*	
Aaa	2,814,467,365	68.2%
Aa	472,055,136	11.4%
Α	183,034,645	4.4%
P-1 (Short Term)	590,652,787	14.3%
Not Rated	65,019,067	1.6%
Totals	4,125,228,999	100.0%

^{*}Market Values listed include accrued interest for the reported period.

San Mateo County Treasurer - Credit Quality as of October 31, 2016



Rating:	Market Value:*	
AAA	95,145,193	2.3%
AA	3,165,303,897	76.7%
Α	209,108,056	5.1%
A-1 (Short Term)	590,652,787	14.3%
Not Rated	65,019,067	1.6%
Totals	4,125,228,999	100.0%

^{*}Market Values listed include accrued interest for the reported period.

DIVERSIFICATION REPORT

As of: Portf. Par Value 4,119,931,000.00

0.11.01.010						,,,,,,,,,,,,,,,,,,,,,,,,,,,,,,,,,,,,,	
October 31, 2016	CORP. BOND-fltr	CORPORATE BD	COMM. PAPER	CERTF. DEPOSIT	<u>US INSTRUM</u>	TOTAL %	to Portf.
Apple Inc.	30,000,000	15,000,000	COMM. I AI LI	OLKII. DLI OSII	OS INSTINUM	45,000,000	1.09%
Bank of Montreal	26,200,000	35,000,000				61,200,000	1.49%
Bank of New York	5,000,000	33,333,333				5,000,000	0.12%
Bank of Nova Scotia	25,000,000	10,000,000				35,000,000	0.85%
Berkshire Hathaway	15,000,000	28,000,000				43,000,000	1.04%
Bank Tokyo-MIT UFJ	, ,		125,000,000			125,000,000	3.03%
Chevron Corp.	15,000,000	60,000,000	-,,			75,000,000	1.82%
Cisco Systems Inc	10,000,000					10,000,000	0.24%
Coca Cola/KO	10,000,000					10,000,000	0.24%
Eli Lilly & Co.		5,000,000				5,000,000	0.12%
Exxon Mobil	25,000,000	52,000,000	50,000,000			127,000,000	3.08%
General Electric	10,000,000	10,000,000				20,000,000	0.49%
Home Depot Inc	5,000,000					5,000,000	0.12%
IBM Corp.	10,000,000	5,000,000				15,000,000	0.36%
IBRD					90,000,000	90,000,000	2.18%
JP Morgan Chase	25,000,000					25,000,000	0.61%
3M Company		24,595,000				24,595,000	0.60%
Merck & Co. Inc.	10,000,000					10,000,000	0.24%
Microsoft Corp.		5,000,000				5,000,000	0.12%
NATXNY			127,000,000			127,000,000	3.08%
Oracle Corp.	25,000,000					25,000,000	0.61%
Procter & Gamble Co.	4,000,000	5,000,000				9,000,000	0.22%
PNC Bank	5,000,000					5,000,000	0.12%
Rabo Bank Nederland			50,000,000			50,000,000	1.21%
Royal Bank of Canada	10,000,000	15,000,000				25,000,000	0.61%
Svenska Handelsbanken AB	10,000,000					10,000,000	0.24%
SwedBank			90,000,000			90,000,000	2.18%
Toronto Dominion Bank	20,000,000	25,000,000				45,000,000	1.09%
Toyota Motor Credit	5,000,000	30,000,000	80,000,000			115,000,000	2.79%
US Bank of Cincinnati	12,000,000	10,000,000				22,000,000	0.53%
US Bancorp	12,200,000					12,200,000	0.30%
Walt Disney		20,000,000				20,000,000	0.49%
Wells Fargo & Co.	15,000,000	40,000,000		70,000,000		125,000,000	3.03%
	339,400,000	394,595,000	522,000,000	70,000,000	90,000,000	1,415,995,000	34.37%

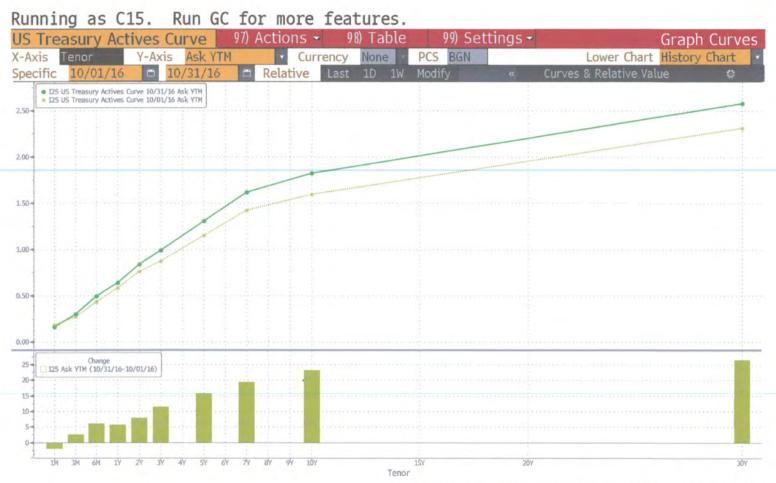
2017

	NOVEMBER_	DECEMBER	JANUARY	FEBRUARY	MARCH	APRIL	MAY	<u>JUNE</u>	JULY	<u>AUGUST</u>	SEPTEMBER	OCTOBER	<u>TOTAL</u>
CACH IN.	NOVEMBER	DEGENADEN	<u>VARUAR I</u>	LDRUARI	МАКОП	AF NIL	<u>ma i</u>	JUNE	<u> </u>	<u>A00031</u>	<u>JLI ILWIDER</u>	OCTOBER	IOIAL
CASH IN: Taxes:													
Secured Unsecured	\$255,288.6 \$0.0	\$335,697.2 \$2,502.9	\$42,283.5 \$3.0	\$47,164.0 \$0.0	\$127,940.6 \$0.0	\$209,919.1 \$0.0	\$1,583.5 \$0.0	\$3,852.6 \$13.1	\$324.7 \$1,719.9	\$0.0 \$7,001.5	\$0.0 \$1,812.9	\$96,813.0 \$963.4	\$1,120,866.8 \$14,016.7
Supplemental Mixed	\$0.7 \$136,897.9	\$485.6 \$321,250.6	\$0.0 \$27,769.0	\$0.0 \$40,126.7	\$369.7 \$84,547.2	\$53.0 \$307,914.3	\$47.3 \$9,044.7	\$0.0 \$11,197.4	\$69.8 \$20,816.6	\$0.0 \$48,890.2	\$176.1 \$20,349.6	\$115.7 \$51,978.6	\$1,317.9 \$1,080,782.8
Automatics Automatics - Schools Appt	\$33,280.7 \$17,791.8	\$35,910.4 \$29,912.2	\$34,978.5 \$22,084.5	\$45,607.9 \$11,281.6	\$35,549.0 \$24,880.5	\$28,055.5 \$10,926.4	\$38,829.3 \$9,389.1	\$45,236.6 \$14,630.8	\$36,911.8 \$873.2	\$34,198.4 \$9,987.2	\$47,625.1 \$15,032.3	\$32,610.3 \$26,173.4	\$448,793.7 \$192,963.0
Unscheduled Sub. (Lockbox)	\$18,416.0	\$26,885.4	\$26,963.9	\$21,243.7	\$40,675.8	\$28,601.4	\$21,309.2	\$31,705.9	\$20,695.1	\$20,457.5	\$87,813.1	\$29,026.0	\$373,793.0
Treasurer's Deposit	\$71,331.4	\$93,557.7	\$61,652.7	\$66,068.4	\$59,712.5	\$64,151.9	\$74,863.6	\$105,936.3	\$56,230.9	\$67,681.3	\$57,891.0	\$97,814.2	\$876,891.9
Hospitals (Treasurer's Office)	\$10,613.4	\$10,331.2	\$15,313.0	\$10,408.7	\$18,823.3	\$10,847.2	\$15,147.2	\$29,839.7	\$16,802.7	\$24,012.1	\$13,379.8	\$13,920.2	\$189,438.5
Revenue Services	\$617.8	\$1,557.3	\$1,708.7	\$667.7	\$785.8	\$413.3	\$370.1	\$764.9	\$745.3	\$752.0	\$334.4	\$628.2	\$9,345.5
Retirement Deposit	\$0.0	\$0.0	\$0.0	\$0.0	\$0.0	\$0.0	\$0.0	\$0.0	\$0.1	\$0.0	\$0.0	\$0.0	\$0.1
Housing Authority	\$3,331.7	\$3,441.9	\$2,934.3	\$4,686.2	\$3,987.3	\$3,119.5	\$6,384.0	\$5,387.4	\$4,778.1	\$3,624.0	\$3,500.7	\$3,059.2	\$48,234.3
TRAN/OTHER Deposits-county	\$0.0	\$624.5	\$0.0	\$0.0	\$250.4	\$6,192.5	\$0.0	\$0.0	\$0.0	\$241.3	\$1,868.7	\$550.9	\$9,728.3
TRAN/OTHER Deposits-schools	\$3,295.8	\$1,013.6	\$6,253.7	\$5,960.4	\$724.4	\$3,207.9	\$4,339.9	\$3,949.2	\$64,506.0	\$7,365.0	\$0.0	\$1,124.7	\$101,740.6
Bond/BANS Proceeds	\$120,000.0	\$15,191.7	\$0.0	\$3,141.2	\$0.0	\$205.0	\$0.0	\$0.0	\$860.9	\$1,207.7	\$0.0	\$0.0	\$140,606.5
Coupon Interest	\$2,365.5	\$1,867.4	\$803.3	\$743.0	\$2,403.8	\$2,844.5	\$2,106.6	\$2,351.6	\$1,136.5	\$813.5	\$1,911.9	\$1,142.6	\$20,490.2
LAIF WITHDRAWAL													\$0.0
TOTAL CASH IN:	<u>\$673,231.3</u>	\$880,229.6	<u>\$242,748.1</u>	<u>\$257,099.5</u>	\$400,650.3	<u>\$676,451.5</u>	<u>\$183,414.5</u>	<u>\$254,865.5</u>	\$226,471.6	\$226,231.7	<u>\$251,695.6</u>	\$355,920.4	\$4,629,009.7
CASH OUT: Tax Apportionments: checks	\$0.0	(\$141,585.6)	(\$46,439.2)	(\$11,571.6)	(\$3,704.7)	(\$106,229.5)	(\$341.0)	(\$24,688.7)	(\$4,795.9)	\$0.0	\$0.0	(\$7,739.6)	(\$347,095.8)
Outside Withdrawals	(\$22,310.4)	\$0.0	\$0.0	\$0.0	\$0.0	\$0.0	(\$14,166.7)	\$0.0	\$0.0	\$0.0	\$0.0	\$0.0	(\$36,477.1)
Returned Checks/Miscellaneous	(\$3.7)	(\$4.6)	(\$84.7)	(\$10.1)	(\$60.2)	(\$912.3)	(\$480.9)	(\$35.4)	(\$53.3)	(\$3.6)	(\$14.2)	(\$18.5)	(\$1,681.5)
TRAN/Other Payments - County	(\$13,624.4)	(\$208.7)	(\$208.7)	(\$2,355.5)	(\$208.7)	(\$9,953.3)	(\$49,808.2)	(\$18,636.0)	(\$18,935.8)	(\$392.8)	(\$208.7)	(\$208.7)	(\$114,749.7)
TRAN/Other Payments - Schools	(\$107,000.0)	(\$1,087.3)	(\$7,190.2)	(\$1,001.0)	(\$3,543.4)	(\$2.0)	(\$1,115.6)	(\$61,272.3)	(\$14,684.7)	(\$121.8)	\$0.0	\$0.0	(\$197,018.3)
GO Bond/BANS Payments	\$0.0	(\$533.4)	(\$12,732.1)	(\$15,706.4)	(\$21,371.6)	(\$2,533.8)	\$0.0	(\$533.4)	(\$34,739.4)	(\$57,901.3)	(\$70,329.9)	(\$4,974.3)	(\$221,355.7)
Housing Authority	(\$3,275.5)	(\$3,596.6)	(\$2,979.0)	(\$3,659.5)	(\$4,924.6)	(\$3,125.4)	(\$5,313.3)	(\$5,641.7)	(\$3,979.8)	(\$3,697.9)	(\$3,170.7)	(\$3,334.0)	(\$46,698.0)
Payroll - County	(\$45,637.6)	(\$36,803.2)	(\$37,847.1)	(\$40,226.9)	(\$37,737.8)	(\$59,272.5)	(\$47,310.1)	(\$44,360.4)	(\$38,490.1)	(\$37,934.5)	(\$34,972.8)	(\$47,749.8)	(\$508,342.8)
Schools	(\$62,913.2)	(\$61,685.4)	(\$43,764.9)	(\$62,049.1)	(\$59,080.3)	(\$66,539.4)	(\$67,259.2)	(\$74,405.1)	(\$39,292.9)	(\$39,603.0)	(\$49,270.3)	(\$59,960.8)	(\$685,823.6)
Retirement	(\$14,002.6)	(\$13,244.0)	(\$13,640.2)	(\$14,327.5)	(\$13,462.3)	(\$15,433.0)	(\$15,517.4)	(\$14,300.6)	(\$64,145.9)	(\$14,255.5)	(\$13,359.4)	(\$13,115.0)	(\$218,803.4)
School Vendors	(\$56,915.5)	(\$54,715.5)	(\$42,624.1)	(\$56,433.7)	(\$61,227.4)	(\$63,668.1)	(\$61,501.3)	(\$86,208.1)	(\$63,130.3)	(\$53,570.9)	(\$51,410.5)	(\$57,112.0)	(\$708,517.4)
Controllers EDP	(\$59,787.8)	(\$66,792.3)	(\$61,486.0)	(\$59,511.0)	(\$69,510.7)	(\$54,027.4)	(\$80,073.4)	(\$65,661.3)	(\$83,002.7)	(\$42,207.2)	(\$51,492.8)	(\$61,863.3)	(\$755,415.9)
SMCCCD	(\$14,293.2)	(\$17,521.3)	(\$6,543.9)	(\$14,861.4)	(\$15,444.7)	(\$14,949.1)	(\$14,345.8)	(\$12,979.0)	(\$15,498.1)	(\$14,405.4)	(\$14,978.9)	(\$14,846.6)	(\$170,667.4)
LAIF DEPOSIT	(\$166.0)												(\$166.0)
Other ARS Debits	(\$13,843.1)	(\$23,094.6)	(\$16,821.9)	(\$13,753.9)	(\$19,279.3)	(\$15,054.9)	(\$16,487.8)	(\$25,132.6)	(\$21,245.7)	(\$20,851.2)	(\$15,632.0)	(\$15,890.8)	(\$217,087.8)
TOTAL CASH OUT:	(\$413,773.0)	(\$420,872.5)	(\$292,362.1)	(\$295,467.6)	(\$309,555.7)	(\$411,700.7)	(\$373,720.7)	(\$433,854.6)	(\$401,994.6)	(\$284,945.1)	(\$304,840.3)	(\$286,813.4)	(\$4,229,900.4)
TOTAL ESTIMATED CASH FLOW QUARTERLY CASH FLOW TOTALS	259,458.3	459,357.1 718,815.4	(49,614.0)	(38,368.1)	91,094.6 3,112.5	264,750.8	(190,306.2)	(178,989.1) (104,544.6)	(175,523.0)	(58,713.4)	(53,144.7) (287,381.0)	69,107.1	399,109.3 330,002.3
**MATURING SECURITIES	\$167,000.0	\$84,870.0	\$372,400.0	\$377,847.0	\$213,514.0	\$55,000.0	\$171,000.0	\$109,595.0	\$79,200.0	\$25,000.0	\$170,500.0	\$107,000.0	\$1,932,926.0
** Excludes any overnight investment													
As of: 10/31/16 Possible Calls	\$87,500.0	\$100,000.0	\$97,500.0	\$15,000.0	\$35,000.0	\$25,000.0	\$0.0	\$0.0	\$13,805.0	\$0.0	\$0.0	\$10,00&&	\$383,805.0

MONTHLY YIELD CURVE

October 2016

Page 1 of 2

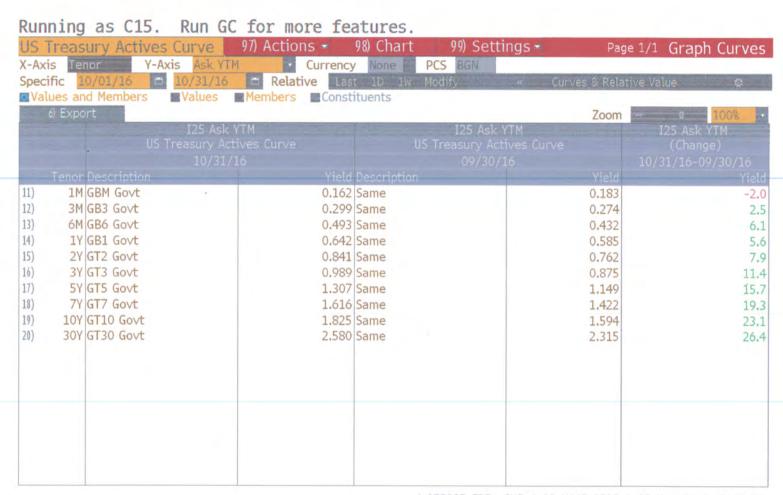


4 852982 EDT GMT-4:00 H145-3507-1 02-Nov-2016 15:29:46

MONTHLY YIELD CURVE

October 2016

Page 2 of 2



4 852982 EDT GMT-4:00 H145-3507-1 02-Nov-2016 15:29:56