



TREASURER - TAX COLLECTOR - REVENUE SERVICES

Charles M. Tovstein CHIEF INVESTMENT OFFICER **Robin N. Elliott** ASSISTANT TAX COLLECTOR

- DATE: March 9, 2017
- TO: San Mateo County Pool Participants
- FROM: Sandie Arnott, Treasurer-Tax Collector
- SUBJECT: February 28, 2017 Monthly Investment Report

Gross earnings for the month ending February 28, 2017 were 1.10%. The current average maturity of the portfolio is 1.10 years with an average duration of 1.07 years. The current par value of the pool is \$4.935 Billion. The largest non-government aggregate position is currently Exxon Mobil Corp at 3.59%. The portfolio continues to hold no derivative products.

The San Mateo County Pool complies with Government Code Section 53646, which requires the ability to meet its expenditure requirements for the next six months.

I certify, and our investment advisor, PFM Asset Management, confirms these reports are in compliance with the investment policy dated Calendar Year 2017. Please visit our website if you wish to review PFM's monthly compliance report: <u>http://www.sanmateocountytreasurer.org/PFMReports.html</u>

If you have any questions regarding any of these reports, please call Charles Tovstein at (650) 363-4228 or me at (650) 363 – 4470.

Best regards,

Sanche Arnott Treasurer-Tax Collector

SAN MATEO COUNTY PORTFOLIO

February 28, 2017

Table of Contents

Month End Pool Earnings Report	3
Total Return	4
SMC Pool vs. LAIF	5
Fixed Income Distribution	6-7
Portfolio Appraisal	8-28
Asset Allocation Graph	29
Credit Quality Graph - Moody's Rating	30
Credit Quality Graph - S&P Rating	31
Diversification Report	32
12 Month Cash-Flow Projection	33
Historical Yield Curves	34-35

COUNTY OF SAN MATEO ESTIMATED SUMMARY OF POOL EARNINGS FEBRUARY 2017

		Gross
	Par Value	<u>Earnings</u>
Fixed Income Securities Maturing > 1 year		
U S Treasury Notes	550,000,000	\$415,543.22
U.S, Instrumentalities	90,000,000	\$95,006.09
Federal Agencies	753,805,000	604,605.68
Corporate Notes	240,000,000	278,405.87
Floating Rate Securities	169,200,000	147,046.42
	1,803,005,000	\$1,540,607.28
Short Term Securities Maturing < 1 year		
U S Treasury Notes	50,000,000	31,349.49
U.S. Instrumentalities	209,085,000	81,574.43
Federal Agencies	991,473,000	492,767.98
Corporate Notes	197,070,000	169,403.90
Floating Rate Securities	199,200,000	158,105.80
LAIF	65,000,000	37,397.26
Certificate of Deposit	70,000,000	59,739.73
Commercial Paper	905,600,000	530,812.90
U S Treasury Bills	221,500,000	83,265.28
Repurchase Agreements	223,250,000	3,176.60
	3,132,178,000	\$1,647,593.37
Total Accrued Interest	4,935,183,000	\$3,188,200.65
Realized Gain/Loss & Interest Received		
U S Treasury Notes		\$561,982.64
U.S, Instrumentalities		\$27,830.02
Federal Agencies		75,869.98
Corporate Notes		15,836.37
Floating Rate Securities		80,603.97
Commercial Paper		125,495.82
Repurchase Agreements		103,920.86
Total Realized Income		\$991,539.66

TOTAL DOLLAR EARNINGS

\$4,179,740.31

AVERAGE BALANCE		\$4,954,522,866.11
GROSS EARNINGS RATE / GROSS DOLLAR EARNINGS ADMINISTRATION FEES	1.100%	\$4,179,740.31 (\$399,076.64)
NET EARNINGS RATE / NET DOLLAR EARNINGS	0.995%	\$3,780,663.67

MERRILL LYNCH TAXABLE BOND INDEX vs. SAN MATEO COUNTY POOL

CHARACTERISTICS

<u>INDEX</u>	2/28/17	POOL
2.20	AVERAGE MATURITY (yrs)	1.10
2.11	DURATION (yrs)	1.07
1.31	YIELD TO MATURITY (%)	1.02

TIME WEIGHTED/TOTAL RETURN

.182	1 MONTH (%)	0.12
.401	3 MONTHS (%)	0.31
-0.392	6 MONTHS (%)	0.12
-0.493	1 YEAR (%)	0.65

SYNTHETIC BENCHMARK

ALLOCATION OF INDEX

- 30% 0-1 year U.S. Government
- 20% 1-2.99 year U.S. Government
- 20% 3-5 year U.S. Government
- 10% 1-10 year U.S. Government
- 20% 1-5 year Corporate Bonds

*** THE MEASURE THAT CAN BE USED TO ASSESS THE PERFORMANCE OF A PORTFOLIO OVER SOME INVESTMENT HORIZON IS THE TOTAL RETURN. TOTAL RETURN IS THE SUM OF PRINCIPAL AND INTEREST PAYMENTS AS WELL AS ANY REINVESTMENT INCOME RECEIVED OVER A HOLDING PERIOD PLUS ANY CAPITAL GAIN OR LOSS.

SAN MATEO COUNTY INVESTMENT POOL vs LOCAL AGENCY INVESTMENT FUND

	EARNINGS RATES ending 2/28/17	
POOL		LAIF (estimate)
1.100%	1 MONTH	0.780%
1.055%	3 MONTHS	0.743%
1.026%	6 MONTHS	0.702%
0.994%	1 YEAR	0.630%

SAN MATEO COUNTY TREASURER'S OFFICE FIXED INCOME DISTRIBUTION - SETTLED TRADES SAN MATEO COUNTY POOL

February 28, 2017

Summary Information

	Totals	Weighted Ave	rages
Par Value	4,935,183,000	Average YTM	1.02
Market Value	4,927,611,029.26	Average Maturity (yrs)	1.10
Total Cost	4,927,013,919.77	Average Coupon (%)	0.69
Net Gain/Loss	597,109.49	Average Duration	1.07
Annual Income	34,114,170.07	Average Moody Rating	Aa1/P-1
Accrued Interest	7,883,061.10	Average S&P Rating	AA/A-1
Number of Issues	242		

Distribution by Maturity

Maturity	Number	Mkt Value	% Bond Holdings	Average Y T M	Average Coupon	Average Duration
Under 1 Yr	146	3,132,085,513.38	63.6	0.8	0.377 %	0.3
1 Yr - 3 Yrs	78	1,264,787,976.26	25.7	1.2	1.145 %	1.6
3 Yrs - 5 Yrs	17	482,092,450.34	9.8	1.9	1.447 %	4.3
5 Yrs - 7 Yrs	1	48,645,089.29	1.0	2.2	1.625 %	6.2

Distribution by Coupon

Coupon %	Number	Mkt Value	% Bond Holdings	Average Y T M	Average Coupon	Average Duration
Under 1%	124	2,843,852,344.31	57.7	0.8	0.252 %	0.4
1% - 3%	118	2,083,758,684.96	42.3	1.4	1.290 %	2.0

Distribution by Duration

Duration	Number	Mkt Value	% Bond Holdings	Average Y T M	Average Coupon	Average Duration
Under 1 Yr	149	3,164,293,367.55	64.2	0.8	0.386 %	0.3
1 Yr - 3 Yrs	76	1,247,759,675.43	25.3	1.2	1.153 %	1.7
3 Yrs - 5 Yrs	16	466,912,897.01	9.5	1.9	1.424 %	4.3
5 Yrs - 7 Yrs	1	48,645,089.29	1.0	2.2	1.625 %	6.2

SAN MATEO COUNTY TREASURER'S OFFICE FIXED INCOME DISTRIBUTION - SETTLED TRADES SAN MATEO COUNTY POOL

February 28, 2017

Distribution by Moody Rating

			% Bond	Average	Average	Average
Rating	Number	Mkt Value	Holdings	Y T M	Coupon	Duration
Aaa	138	3,162,300,449.66	64.2	1.0	0.719 %	1.3
Aal	12	156,903,007.35	3.2	1.3	1.392 %	1.3
Aa2	10	138,596,412.66	2.8	1.2	1.425 %	1.3
Aa3	19	199,835,489.06	4.1	1.3	1.450 %	1.3
A1	8	75,574,119.69	1.5	1.1	1.388 %	1.3
A2	8	80,189,737.78	1.6	1.2	1.228 %	1.1
P-1	46	1,049,149,846.40	21.3	1.0	0.162 %	0.2
Not Rated	1	65,061,966.67	1.3	0.8	0.780 %	0.0

Distribution by S&P Rating

			% Bond	Average	Average	Average
Rating	Number	Mkt Value	Holdings	Y T M	Coupon	Duration
AAA	17	303,201,099.03	6.2	1.0	0.483 %	1.1
AA+	127	2,918,567,746.61	59.2	1.0	0.755 %	1.3
AA	6	58,225,672.20	1.2	1.2	1.283 %	1.6
AA-	29	358,440,865.75	7.3	1.3	1.461 %	1.3
A+	9	104,771,669.55	2.1	1.3	1.392 %	1.1
А	7	70,192,163.06	1.4	1.2	1.260 %	1.3
A-1+	25	564,549,210.47	11.5	0.9	0.250 %	0.2
A-1	20	434,606,385.93	8.8	1.1	0.066 %	0.2
Not Rated	2	115,056,216.67	2.3	0.7	0.441 %	0.0

** MARKET VALUE ON THE FIXED INCOME DISTRIBUTION REPORT INCLUDES ANY ACCRUED INTEREST THAT A SECURITY HAS EARNED. TOTAL COST DOES NOT REFLECT AMORTIZATIONS OR ACCRETIONS BUT INCLUDES PURCHASED ACCRUED INTEREST. MONTHLY TRANSACTION SUMMARY REPORT IS AVAILABLE UPON REQUEST.

PORTFOLIO APPRAISAL

SAN MATEO COUNTY POOL

	Call	Call							Market Value		
Security	Date One	Price One	Quantity	Unit Cost	Total Cost	Market Price	Market Value	Accrued Interest	+ Accrued Interest	S&P	Pct Assets
CERTIFICATE OF DEPOSIT											
WELLS FARGO BANK NA FRN			25,000,000	100.00	25,000,000.00	100.00	25,000,000.00	3,684.42	25,003,684.42	A-1+	0.51
1.326% Due 03-22-17 WELLS FARGO BANK NA			20,000,000	100.00	20,000,000,00	100.00	20,000,000,00	76,388.89	20 076 200 00	A-1+	0.41
1.100% Due 05-02-17			20,000,000	100.00	20,000,000.00	100.00	20,000,000.00	10,300.09	20,076,388.89	A-1+	0.41
TORONTO DOMINION BANK NY			25,000,000	100.00	25,000,000.00	100.00	25,000,000.00	72,583.33	25,072,583.33	A-1+	0.51
1.005% Due 05-19-17 BANK OF NOVA SCOTIA			25,000,000	100.00	25,000,000.00	100.00	25,000,000.00	65,486.11	25,065,486.11	A-1	0.51
1.150% Due 06-09-17 WELLS FARGO BANK NA			25,000,000	100.00	25,000,000.00	100.00	25,000,000.00	187,500.00	25,187,500.00	A-1+	0.51
1.200% Due 06-30-17			23,000,000	100.00	23,000,000.00	100.00	20,000,000.00	107,000.00	23,107,300.00	A 11	0.01
TORONTO DOMINION BANK NY 1.230% Due 07-07-17			25,000,000	100.00	25,000,000.00	100.00	25,000,000.00	42,708.33	25,042,708.33	A-1+	0.51
1.230 % Due 01-01-11			145,000,000		145,000,000.00		145,000,000.00	448,351.08	145,448,351.08		2.95
COMMERCIAL PAPER											
SWEDBANK			20,000,000	99.79	19,958,200.00	100.00	19,999,578.00	0.00	19,999,578.00	A-1+	0.41
0.000% Due 03-01-17 LANDESBK BADEN-WURTT NY			50,000,000	99.99	49,993,291.67	99.99	49,994,250.00	0.00	49,994,250.00	NR	1.02
0.000% Due 03-06-17 SWEDBANK			25,000,000	99.75	24,936,458.33	99.99	24,996,875.00	0.00	24,996,875.00	A-1+	0.51
0.000% Due 03-06-17											
BANK TOKYO-MIT UFJ NY 0.000% Due 03-15-17			25,000,000	99.38	24,845,000.00	99.95	24,987,082.50	0.00	24,987,082.50	A-1	0.51
EXXON MOBIL CORP			10,000,000	99.81	9,981,111.11	99.97	9,997,167.00	0.00	9,997,167.00	A-1+	0.20
0.000% Due 03-15-17 BANK OF MONTREAL CHICAGO			21,000,000	99.90	20,978,737.50	99.96	20,992,440.00	0.00	20,992,440.00	A-1	0.43
0.000% Due 03-16-17			21,000,000	33.30	20,970,737.30	33.30	20,332,440.00	0.00	20,332,440.00	A-1	0.43
NATIXIS NY BRANCH			15,000,000	99.74	14,961,375.00	99.95	14,993,133.00	0.00	14,993,133.00	A-1	0.30
0.000% Due 03-16-17 GENERAL ELEC CAP CORP			10,000,000	99.91	9,990,725.00	99.97	9,997,025.00	0.00	9,997,025.00	A-1+	0.20
0.000% Due 03-17-17 BANK OF MONTREAL CHICAGO			6,000,000	99.85	5,991,256.67	99.95	5.996.989.80	0.00	5,996,989.80	A-1	0.12
0.000% Due 03-21-17			6,000,000	99.00	5,991,250.07	99.95	5,990,969.60	0.00	5,990,969.60	A-1	0.12
BANK OF MONTREAL CHICAGO			3,600,000	99.86	3,595,072.00	99.95	3,598,184.52	0.00	3,598,184.52	A-1	0.07
0.000% Due 03-21-17 GENERAL ELEC CAP CORP			10,000,000	99.89	9,988,833.33	99.96	9,995,533.00	0.00	9,995,533.00	A-1+	0.20
0.000% Due 03-24-17			, ,								
COOPERATIEVE RABOBANK UA 0.000% Due 03-31-17			25,000,000	99.42	24,855,333.33	99.90	24,975,890.00	0.00	24,975,890.00	A-1	0.51
EXXON MOBIL CORP			50,000,000	99.89	49,947,062.50	99.95	49,973,950.00	0.00	49,973,950.00	A-1+	1.02
0.000% Due 03-31-17 GENERAL ELECTRIC CO			20,000,000	99.84	19,967,083.33	99.94	19,987,084.00	0.00	19,987,084.00	A-1+	0.41
0.000% Due 03-31-17								0.55			4.00
BANK OF NEW YORK MELLON 0.000% Due 04-10-17			50,000,000	99.77	49,887,500.00	99.90	49,948,750.00	0.00	49,948,750.00	A-1+	1.02

PORTFOLIO APPRAISAL

SAN MATEO COUNTY POOL

	Call	Call		11.2	T - (- 1	Marilant	Marilari		Market Value		Dat
Security	Date One	Price One	Quantity	Unit Cost	Total Cost	Market Price	Market Value	Accrued Interest	+ Accrued Interest	S&P	Pct Assets
BANK OF NEW YORK MELLON 0.000% Due 04-13-17			25,000,000	99.77	24,943,125.00	99.89	24,972,500.00	0.00	24,972,500.00	A-1	0.51
0.000% Due 04-13-17 TOYOTA MOTOR CREDIT CORP 0.000% Due 05-05-17			25,000,000	99.14	24,784,111.11	99.79	24,946,832.50	0.00	24,946,832.50	A-1+	0.51
CANADIAN IMPERIAL HLDING 0.000% Due 05-15-17			25,000,000	99.48	24,869,277.78	99.78	24,945,110.00	0.00	24,945,110.00	A-1	0.51
NATIXIS NY BRANCH 0.000% Due 05-17-17			25,000,000	99.42	24,855,423.50	99.76	24,940,957.50	0.00	24,940,957.50	A-1	0.51
SWEDBANK 0.000% Due 05-17-17			20,000,000	99.70	19,940,722.22	99.79	19,957,966.00	0.00	19,957,966.00	A-1+	0.41
CANADIAN IMPERIAL HLDING 0.000% Due 05-19-17			25,000,000	99.47	24,867,833.33	99.77	24,942,222.50	0.00	24,942,222.50	A-1	0.51
NATIXIS NY BRANCH 0.000% Due 05-23-17			25,000,000	99.60	24,899,305.56	99.73	24,932,332.50	0.00	24,932,332.50	A-1	0.51
SWEDBANK 0.000% Due 05-23-17 NATIXIS NY BRANCH			25,000,000 25,000,000	99.65 99.54	24,913,333.33 24,885,000.00	99.76 99.69	24,939,332.50 24,923,332.50	0.00	24,939,332.50 24,923,332.50	A-1+ A-1	0.51 0.51
0.000% Due 05-31-17 BANK TOKYO-MIT UFJ NY			25,000,000	99.60	24,899,791.67	99.71	24,927,542.50	0.00	24,927,542.50	A-1	0.51
0.000% Due 06-02-17 BANK TOKYO-MIT UFJ NY			15,000,000	99.72	14,958,337.50	99.72	14,958,337.50	0.00	14,958,337.50	A-1	0.30
0.000% Due 06-07-17 SWEDBANK			25,000,000	99.74	24,935,416.67	99.74	24,936,062.50	0.00	24,936,062.50	A-1+	0.51
0.000% Due 06-07-17 BANK TOKYO-MIT UFJ NY			25,000,000	99.27	24,818,694.50	99.66	24,914,430.00	0.00	24,914,430.00	A-1	0.51
0.000% Due 06-09-17 EXXON MOBIL CORP 0.000% Due 06-09-17			25,000,000	99.80	24,950,201.39	99.80	24,950,202.50	0.00	24,950,202.50	A-1+	0.51
SWEDBANK 0.000% Due 06-23-17			10,000,000	99.65	9,964,722.22	99.68	9,968,056.00	0.00	9,968,056.00	A-1+	0.20
BANK TOKYO-MIT UFJ NY 0.000% Due 06-26-17			25,000,000	99.50	24,873,958.33	99.60	24,900,847.50	0.00	24,900,847.50	A-1	0.51
EXXON MOBIL CORP 0.000% Due 06-30-17			15,000,000	99.75	14,962,429.17	99.76	14,963,908.50	0.00	14,963,908.50	A-1+	0.30
GE CAPITAL TREASURY LLC 0.000% Due 06-30-17			25,000,000	99.67	24,916,770.83	99.71	24,927,985.00	0.00	24,927,985.00	A-1+	0.51
NATIXIS NY BRANCH 0.000% Due 07-07-17 GE CAPITAL TREASURY LLC			25,000,000	99.37 99.61	24,842,013.89	99.55 99.66	24,888,020.00	0.00	24,888,020.00	A-1 A-1+	0.51 0.41
0.000% Due 07-10-17 TOYOTA MOTOR CREDIT CORP			20,000,000	99.61	19,922,500.00 9,909,586.11	99.66 99.56	19,931,800.00 9,955,633.00	0.00	19,931,800.00 9,955,633.00	A-1+	0.41
0.000% Due 07-10-17 SWEDBANK			25,000,000	99.55	24,886,611.11	99.59	24,896,722.50	0.00	24,896,722.50	A-1+	0.20
0.000% Due 07-21-17 TOYOTA MOTOR CREDIT CORP 0.000% Due 07-24-17			25,000,000	99.52	24,880,750.00	99.58	24,895,882.50	0.00	24,895,882.50	A-1+	0.51

PORTFOLIO APPRAISAL

SAN MATEO COUNTY POOL

	Call	Call							Market Value		_
Security	Date One	Price One	Quantity	Unit Cost	Total Cost	Market Price	Market Value	Accrued Interest	+ Accrued Interest	S&P	Pct Assets
BANK TOKYO-MIT UFJ NY 0.000% Due 07-27-17			25,000,000	99.50	24,873,958.33	99.50	24,874,797.50	0.00	24,874,797.50	A-1	0.51
0.000% Due 07-27-17 NATIXIS NY BRANCH 0.000% Due 07-31-17			25,000,000	99.50	24,875,944.44	99.51	24,876,750.00	0.00	24,876,750.00	A-1	0.51
			905,600,000		902,306,857.76		903,701,495.32	0.00	903,701,495.32		18.37
LOCAL AGENCY INVESTMENT FUND LAIF 0.780% Due 03-01-17			65,000,000	100.00	65,000,000.00	100.00	65,000,000.00	61,966.67	65,061,966.67	NR	1.32
REPURCHASE AGREEMENTS REPURCHASE AGREEMENT(U.S. TREAS NTS COLLAT)			50,000,000	100.00	50,000,000.00	100.00	50,000,000.00	0.00	50,000,000.00	AA+	1.02
0.520% Due 03-01-17 REPURCHASE AGREEMENT(U.S. TREAS NTS COLLAT) 0.510% Due 03-01-17			173,250,000	100.00	173,250,000.00	100.00	173,250,000.00	0.00	173,250,000.00	AA+	3.52
0.510% Due 05-01-17			223,250,000		223,250,000.00		223,250,000.00	0.00	223,250,000.00		4.54
UNITED STATES TREASURY-BILLS UNITED STATES TREAS BILL 0.000% Due 03-23-17			21,500,000	99.80	21,457,716.67	99.97	21,494,504.60	0.00	21,494,504.60	AA+	0.44
UNITED STATES TREAS BILL			50,000,000	99.75	49,874,875.00	99.91	49,955,315.00	0.00	49,955,315.00	AA+	1.02
0.000% Due 05-04-17 UNITED STATES TREAS BILL 0.000% Due 05-04-17			25,000,000	99.75	24,937,152.78	99.91	24,977,430.00	0.00	24,977,430.00	AA+	0.51
UNITED STATES TREAS BILL 0.000% Due 05-18-17			25,000,000	99.72	24,929,111.11	99.87	24,968,180.00	0.00	24,968,180.00	AA+	0.51
UNITED STATES TREAS BILL 0.000% Due 05-25-17			50,000,000	99.70	49,849,194.44	99.85	49,927,140.00	0.00	49,927,140.00	AA+	1.01
0.000% Due 05-25-17 UNITED STATES TREAS BILL 0.000% Due 07-20-17			50,000,000	99.74	49,868,916.67	99.76	49,880,680.00	0.00	49,880,680.00	AA+	1.01
			221,500,000		220,916,966.67		221,203,249.60	0.00	221,203,249.60		4.50
UNITED STATES TREASURY-NOTES UNITED STATES TREAS NTS 0.625% Due 06-30-17			25,000,000	100.02	25,005,859.38	100.01	25,001,950.00	25,466.16	25,027,416.16	AA+	0.51
UNITED STATES TREAS NTS 0.625% Due 09-30-17			25,000,000	98.70	24,673,828.13	99.93	24,982,425.00	64,817.99	25,047,242.99	AA+	0.51
UNITED STATES TREAS NTS			50,000,000	99.41	49,707,031.25	99.57	49,783,200.00	103,591.16	49,886,791.16	AA+	1.01
0.625% Due 04-30-18 UNITED STATES TREAS NTS			50,000,000	99.19	49,593,750.00	99.57	49,783,200.00	103,591.16	49,886,791.16	AA+	1.01
0.625% Due 04-30-18 UNITED STATES TREAS NTS 1.000% Due 05-31-18			50,000,000	99.62	49,812,500.00	100.00	49,998,050.00	124,309.39	50,122,359.39	AA+	1.02

SAN MATEO COUNTY TREASURER'S OFFICE PORTFOLIO APPRAISAL

SAN MATEO COUNTY POOL

Security	Call Date One	Call Price One	Quantity	Unit Cost	Total Cost	Market Price	Market Value	Accrued Interest	Market Value + Accrued Interest	S&P	Pct Assets
UNITED STATES TREAS NTS			50,000,000	100.00	50,000,000.00	97.00	48,498,050.00	43,508.29	48,541,558.29	AA+	0.99
1.125% Due 07-31-21 UNITED STATES TREAS NTS			50,000,000	99.62	49,812,500.00	96.92	48,460,950.00	0.00	48,460,950.00	AA+	0.99
1.125% Due 08-31-21 UNITED STATES TREAS NTS			50,000,000	99.75	49,875,000.00	96.92	48,460,950.00	0.00	48,460,950.00	AA+	0.99
1.125% Due 08-31-21 UNITED STATES TREAS NTS			50,000,000	99.79	49,896,806.32	96.78	48,390,600.00	234,633.98	48,625,233.98	AA+	0.98
1.125% Due 09-30-21 UNITED STATES TREAS NTS			50,000,000	100.03	50,017,265.19	97.24	48,621,100.00	207,760.99	48,828,860.99	AA+	0.99
1.250% Due 10-31-21 UNITED STATES TREAS NTS			50,000,000	100.61	50,306,111.88	100.52	50,261,700.00	162,983.43	50,424,683.43	AA+	1.02
2.000% Due 12-31-21 UNITED STATES TREAS NTS			50,000,000	99.58	49,788,846.69	99.93	49,962,900.00	72,513.81	50,035,413.81	AA+	1.02
1.875% Due 01-31-22 UNITED STATES TREAS NTS			50,000,000	100.19	50,096,080.80	96.75	48,375,000.00	270,089.29	48,645,089.29	AA+	0.98
1.625% Due 10-31-23			600,000,000		598,585,579.64		590,580,075.00	1,413,265.64	591,993,340.64		12.00
FEDERAL AGENCY - FLOATING RATE SEC FEDERAL HOME LOAN BANK FLT 0.583% Due 04-24-17 FEDERAL NATIONAL MORTGAGE ASSOCIATION-FLOAT 0.985% Due 01-11-18 FEDERAL FARM CREDIT BANK 0.917% Due 03-15-19 FEDERAL FARM CREDIT BANK 0.959% Due 08-19-19	URITIES		10,000,000 15,000,000 5,000,000 5,000,000	99.99 100.00 100.00 100.00	9,999,500.00 15,000,000.00 5,000,000.00 5,000,000.00	100.01 100.27 100.33 100.47	10,000,800.00 15,040,005.00 5,016,540.00 5,023,280.00	5,668.06 57,448.42 1,656.09 9,461.14	10,006,468.06 15,097,453.42 5,018,196.09 5,032,741.14	АА+ АА+ АА+ АА+	0.20 0.31 0.10 0.10
			35,000,000		34,999,500.00		35,080,625.00	74,233.71	35,154,858.71		0.71
FEDERAL AGENCY SECURITIES FEDERAL HOME LOAN BANK-DISCOUNT NOTE 0.000% Due 03-01-17			10,000,000	99.87	9,987,391.67	100.00	9,999,858.00	0.00	9,999,858.00	AA+	0.20
FEDERAL HOME LOAN BANK-DISCOUNT NOTE			10,000,000	99.86	9,986,258.33	99.99	9,999,150.00	0.00	9,999,150.00	AA+	0.20
0.000% Due 03-06-17 FEDERAL HOME LOAN BANK-DISCOUNT NOTE			20,000,000	99.86	19,972,516.67	99.99	19,998,300.00	0.00	19,998,300.00	AA+	0.41
0.000% Due 03-06-17 FEDERAL HOME LOAN MORTGAGE CORPORATION 1.000% Due 03-08-17			15,000,000	100.00	15,000,600.00	100.01	15,001,515.00	8,333.33	15,009,848.33	AA+	0.30

PORTFOLIO APPRAISAL

SAN MATEO COUNTY POOL

	Call	Call							Market Value		
Security	Date One	Price One	Quantity	Unit Cost	Total Cost	Market Price	Market Value	Accrued Interest	+ Accrued Interest	S&P	Pct Assets
FEDERAL HOME LOAN BANK-DISCOUNT NOTE			20,000,000	99.88	19,976,900.00	99.97	19,993,700.00	0.00	19,993,700.00	AA+	0.41
0.000% Due 03-21-17 FEDERAL HOME LOAN BANK-DISCOUNT NOTE			12,014,000	99.83	11,993,115.70	99.97	12,010,776.64	0.00	12,010,776.64	AA+	0.24
0.000% Due 03-23-17 FEDERAL HOME LOAN BANK-DISCOUNT NOTE			20,000,000	99.81	19,962,722.22	99.96	19,992,666.00	0.00	19,992,666.00	AA+	0.41
0.000% Due 03-24-17 FEDERAL HOME LOAN BANK-DISCOUNT NOTE			4,000,000	99.87	3,994,731.67	99.96	3,998,546.80	0.00	3,998,546.80	AA+	0.08
0.000% Due 03-24-17 FEDERAL MORTGAGE CORPORATION DN			20,000,000	99.79	19,957,766.67	99.97	19,993,700.00	0.00	19,993,700.00	AA+	0.41
0.000% Due 03-27-17 FARM CREDIT DISCOUNT NOTE			10,000,000	99.78	9,977,877.78	99.96	9,996,333.00	0.00	9,996,333.00	AA+	0.20
0.000% Due 03-30-17 FEDERAL HOME LOAN BANK-DISCOUNT NOTE			10,000,000	99.76	9,976,488.89	99.96	9,996,039.00	0.00	9,996,039.00	AA+	0.20
0.000% Due 03-31-17 FEDERAL HOME LOAN BANK-DISCOUNT NOTE			20,000,000	99.79	19,958,444.44	99.94	19,988,694.00	0.00	19,988,694.00	AA+	0.41
0.000% Due 04-06-17 FARMER MAC DISCOUNT 0.000% Due 04-19-17			15,000,000	99.72	14,958,137.50	99.93	14,989,375.50	0.00	14,989,375.50	AA+	0.30
FEDERAL HOME LOAN BANK-DISCOUNT NOTE 0.000% Due 04-20-17			15,000,000	99.88	14,981,670.83	99.93	14,989,995.00	0.00	14,989,995.00	AA+	0.30
FEDERAL NATIONAL MORTGAGE ASSOCIATION 0.750% Due 04-20-17			10,000,000	99.65	9,965,100.00	100.03	10,002,750.00	64,166.67	10,066,916.67	AA+	0.20
FEDERAL HOME LOAN BANK-DISCOUNT NOTE			10,000,000	99.87	9,987,191.67	99.93	9,992,800.00	0.00	9,992,800.00	AA+	0.20
0.000% Due 04-24-17 FARM CREDIT DISCOUNT NOTE 0.000% Due 05-01-17			10,000,000	99.73	9,973,500.00	99.90	9,989,667.00	0.00	9,989,667.00	AA+	0.20
FARM CREDIT DISCOUNT NOTE 0.000% Due 05-01-17			10,000,000	99.73	9,973,500.00	99.90	9,989,667.00	0.00	9,989,667.00	AA+	0.20
FEDERAL HOME LOAN BANK-DISCOUNT NOTE 0.000% Due 05-05-17			10,000,000	99.73	9,972,666.67	99.89	9,989,000.00	0.00	9,989,000.00	AA+	0.20
FEDERAL HOME LOAN BANK-DISCOUNT NOTE 0.000% Due 05-05-17			10,000,000	99.73	9,972,666.67	99.89	9,989,000.00	0.00	9,989,000.00	AA+	0.20

PORTFOLIO APPRAISAL

SAN MATEO COUNTY POOL

	Call Call Market Value										
Security	Date One	Price One	Quantity	Unit Cost	Total Cost	Market Price	Market Value	Accrued Interest	+ Accrued Interest	S&P	Pct Assets
FEDERAL HOME LOAN BANK-DISCOUNT NOTE			10,000,000	99.73	9,972,666.67	99.89	9,989,000.00	0.00	9,989,000.00	AA+	0.20
0.000% Due 05-05-17 FEDERAL HOME LOAN BANK-DISCOUNT NOTE			25,000,000	99.86	24,965,559.03	99.89	24,973,127.50	0.00	24,973,127.50	AA+	0.51
0.000% Due 05-10-17 FEDERAL HOME LOAN BANK-DISCOUNT NOTE			5,000,000	99.29	4,964,708.33	99.85	4,992,319.50	0.00	4,992,319.50	AA+	0.10
0.000% Due 05-18-17 FEDERAL MORTGAGE CORPORATION DN			10,000,000	99.70	9,970,416.67	99.88	9,988,472.00	0.00	9,988,472.00	AA+	0.20
0.000% Due 05-22-17 FEDERAL HOME LOAN BANK 0.875% Due 05-24-17			10,000,000	99.81	9,980,700.00	100.07	10,007,050.00	22,847.22	10,029,897.22	AA+	0.20
FEDERAL HOME LOAN BANK			15,000,000	99.81	14,971,050.00	100.07	15,010,575.00	34,270.83	15,044,845.83	AA+	0.31
0.875% Due 05-24-17 FEDERAL HOME LOAN BANK-1 0.750% Due 05-25-17			20,000,000	100.00	20,000,000.00	100.05	20,010,060.00	38,750.00	20,048,810.00	AA+	0.41
FEDERAL FARM CREDIT DISCOUNT NT			10,000,000	99.86	9,986,200.00	99.86	9,986,350.00	0.00	9,986,350.00	AA+	0.20
0.000% Due 05-30-17 FEDERAL HOME LOAN BANK			13,000,000	99.92	12,989,210.00	99.98	12,997,894.00	19,861.11	13,017,755.11	AA+	0.26
0.625% Due 05-30-17 FEDERAL HOME LOAN BANK			10,000,000	99.92	9,991,700.00	99.98	9,998,380.00	15,277.78	10,013,657.78	AA+	0.20
0.625% Due 05-30-17 FEDERAL HOME LOAN BANK			10,000,000	99.92	9,991,700.00	99.98	9,998,380.00	15,277.78	10,013,657.78	AA+	0.20
0.625% Due 05-30-17 FEDERAL HOME LOAN BANK-DISCOUNT NOTE			10,000,000	99.69	9,968,908.33	99.84	9,983,942.00	0.00	9,983,942.00	AA+	0.20
0.000% Due 06-02-17 FEDERAL HOME LOAN BANK-DISCOUNT NOTE			10,959,000	99.69	10,925,404.58	99.84	10,941,258.47	0.00	10,941,258.47	AA+	0.22
0.000% Due 06-02-17 FEDERAL HOME LOAN BANK-DISCOUNT NOTE			10,000,000	99.69	9,969,344.44	99.84	9,983,811.00	0.00	9,983,811.00	AA+	0.20
0.000% Due 06-02-17 FARM CREDIT DISCOUNT NOTE			20,000,000	99.63	19,926,300.00	99.81	19,962,406.00	0.00	19,962,406.00	AA+	0.41
0.000% Due 06-09-17 FEDERAL HOME LOAN BANK-DISCOUNT NOTE			10,000,000	99.68	9,968,313.89	99.82	9,982,208.00	0.00	9,982,208.00	AA+	0.20
0.000% Due 06-13-17 FEDERAL MORTGAGE CORPORATION DN			10,000,000	99.66	9,965,622.22	99.84	9,984,400.00	0.00	9,984,400.00	AA+	0.20
0.000% Due 06-16-17 FEDERAL HOME LOAN BANK-DISCOUNT NOTE 0.000% Due 06-20-17			2,000,000	99.65	1,993,055.56	99.81	1,996,111.20	0.00	1,996,111.20	AA+	0.04

PORTFOLIO APPRAISAL

SAN MATEO COUNTY POOL

	Call										
Security	Date One	Price One	Quantity	Unit Cost	Total Cost	Market Price	Market Value	Accrued Interest	+ Accrued Interest	S&P	Pct Assets
FARMER MAC DISCOUNT			10,000,000	99.63	9,962,783.33	99.79	9,978,917.00	0.00	9,978,917.00	AA+	0.20
0.000% Due 06-23-17 FARMER MAC DISCOUNT			5,000,000	99.63	4,981,391.67	99.79	4,989,458.50	0.00	4,989,458.50	AA+	0.10
0.000% Due 06-23-17 FEDERAL HOME LOAN MORTGAGE CORPORATION			15,000,000	99.48	14,922,450.00	100.12	15,017,550.00	24,583.33	15,042,133.33	AA+	0.31
1.000% Due 06-29-17 FEDERAL HOME LOAN BANK-DISCOUNT NOTE			20,000,000	99.78	19,956,933.33	99.81	19,961,366.00	0.00	19,961,366.00	AA+	0.41
0.000% Due 06-30-17 FEDERAL HOME LOAN BANK-DISCOUNT NOTE			10,000,000	99.74	9,973,925.00	99.79	9,978,620.00	0.00	9,978,620.00	AA+	0.20
0.000% Due 07-14-17 FEDERAL HOME LOAN BANK-DISCOUNT NOTE			10,000,000	99.74	9,973,925.00	99.79	9,978,620.00	0.00	9,978,620.00	AA+	0.20
0.000% Due 07-14-17 FEDERAL HOME LOAN BANK-DISCOUNT NOTE			12,000,000	99.74	11,968,920.00	99.76	11,971,440.00	0.00	11,971,440.00	AA+	0.24
0.000% Due 07-14-17 FEDERAL HOME LOAN BANK-DISCOUNT NOTE			5,000,000	99.74	4,986,892.36	99.75	4,987,326.50	0.00	4,987,326.50	AA+	0.10
0.000% Due 07-24-17 FEDERAL HOME LOAN BANK-DISCOUNT NOTE			20,000,000	99.74	19,947,569.44	99.75	19,949,306.00	0.00	19,949,306.00	AA+	0.41
0.000% Due 07-24-17 FEDERAL HOME LOAN BANK-DISCOUNT NOTE			20,000,000	99.74	19,947,569.44	99.75	19,949,306.00	0.00	19,949,306.00	AA+	0.41
0.000% Due 07-24-17 FEDERAL HOME LOAN BANK-DISCOUNT NOTE			10,000,000	99.74	9,973,784.72	99.75	9,974,653.00	0.00	9,974,653.00	AA+	0.20
0.000% Due 07-24-17 FEDERAL HOME LOAN BANK-DISCOUNT NOTE			10,000,000	99.74	9,973,784.72	99.75	9,974,653.00	0.00	9,974,653.00	AA+	0.20
0.000% Due 07-24-17 FEDERAL HOME LOAN BANK-DISCOUNT NOTE			5,000,000	99.74	4,986,892.36	99.75	4,987,326.50	0.00	4,987,326.50	AA+	0.10
0.000% Due 07-24-17 FEDERAL HOME LOAN BANK-DISCOUNT NOTE			25,000,000	99.69	24,923,437.50	99.74	24,934,375.00	0.00	24,934,375.00	AA+	0.51
0.000% Due 07-28-17 FEDERAL HOME LOAN BANK 0.750% Due 08-28-17			10,000,000	99.78	9,977,600.00	100.01	10,001,460.00	0.00	10,001,460.00	AA+	0.20
FEDERAL HOME LOAN BANK 0.750% Due 08-28-17			10,000,000	99.78	9,977,600.00	100.01	10,001,460.00	0.00	10,001,460.00	AA+	0.20

SAN MATEO COUNTY TREASURER'S OFFICE PORTFOLIO APPRAISAL

FOR IFOLIO AFF RAISAL

SAN MATEO COUNTY POOL

Security	Call Date One	Call Price One	Quantity	Unit Cost	Total Cost	Market Price	Market Value	Accrued Interest	Market Value + Accrued Interest	S&P	Pct Assets
FEDERAL NATIONAL MORTGAGE ASSOCIATION			10,000,000	100.39	10,038,750.00	100.14	10,014,160.00	43,888.89	10,058,048.89	AA+	0.20
1.000% Due 09-20-17 FEDERAL NATIONAL MORTGAGE ASSOCIATION			10,000,000	100.26	10,025,800.00	100.14	10,014,160.00	43,888.89	10,058,048.89	AA+	0.20
1.000% Due 09-20-17 FEDERAL NATIONAL MORTGAGE ASSOCIATION			10,000,000	100.24	10,024,300.00	100.14	10,014,160.00	43,888.89	10,058,048.89	AA+	0.20
1.000% Due 09-20-17 FEDERAL HOME LOAN MORTGAGE CORPORATION			5,000,000	100.00	5,000,000.00	100.14	5,006,905.00	20,972.22	5,027,877.22	AA+	0.10
1.000% Due 09-27-17 FEDERAL HOME LOAN MORTGAGE CORPORATION			10,500,000	100.26	10,527,300.00	100.14	10,514,500.50	44,041.67	10,558,542.17	AA+	0.21
1.000% Due 09-27-17 FEDERAL HOME LOAN MORTGAGE CORPORATION			25,000,000	100.26	25,065,000.00	100.14	25,034,525.00	104,861.11	25,139,386.11	AA+	0.51
1.000% Due 09-27-17 FEDERAL HOME LOAN MORTGAGE CORPORATION			10,000,000	100.27	10,026,900.00	100.14	10,013,810.00	41,944.44	10,055,754.44	AA+	0.20
1.000% Due 09-27-17 FEDERAL NATIONAL MORTGAGE ASSOCIATION			20,000,000	99.64	19,928,600.00	100.15	20,029,500.00	83,888.89	20,113,388.89	AA+	0.41
1.000% Due 09-27-17 FEDERAL NATIONAL MORTGAGE ASSOCIATION			10,000,000	99.64	9,964,300.00	100.15	10,014,750.00	41,944.44	10,056,694.44	AA+	0.20
1.000% Due 09-27-17 FEDERAL HOME LOAN BANK 0.625% Due 10-26-17			5,000,000	99.78	4,989,150.00	99.90	4,994,820.00	10,590.28	5,005,410.28	AA+	0.10
FEDERAL HOME LOAN BANK 0.625% Due 10-26-17			20,000,000	99.78	19,956,600.00	99.90	19,979,280.00	42,361.11	20,021,641.11	AA+	0.41
FEDERAL HOME LOAN BANK			25,000,000	99.78	24,945,750.00	99.90	24,974,100.00	52,951.39	25,027,051.39	AA+	0.51
0.625% Due 10-26-17 FEDERAL NATIONAL MORTGAGE ASSOCIATION			7,000,000	99.99	6,999,650.00	100.06	7,004,039.00	20,756.94	7,024,795.94	AA+	0.14
0.875% Due 10-26-17 FEDERAL NATIONAL MORTGAGE ASSOCIATION			5,000,000	99.99	4,999,750.00	100.06	5,002,885.00	14,826.39	5,017,711.39	AA+	0.10
0.875% Due 10-26-17 FEDERAL HOME LOAN MORTGAGE CORPORATION			5,000,000	100.00	5,000,000.00	99.99	4,999,470.00	12,604.17	5,012,074.17	AA+	0.10
0.750% Due 10-27-17 FEDERAL HOME LOAN MORTGAGE CORPORATION 0.750% Due 10-27-17			5,000,000	100.00	5,000,000.00	99.99	4,999,470.00	12,604.17	5,012,074.17	AA+	0.10

PORTFOLIO APPRAISAL

SAN MATEO COUNTY POOL

	Call	Call				Market Value					
Security	Date One	Price One	Quantity	Unit Cost	Total Cost	Market Price	Market Value	Accrued Interest	+ Accrued Interest	S&P	Pct Assets
FEDERAL HOME LOAN MORTGAGE CORPORATION			10,000,000	100.00	10,000,000.00	99.99	9,998,940.00	25,208.33	10,024,148.33	AA+	0.20
0.750% Due 10-27-17 FEDERAL HOME LOAN MORTGAGE CORPORATION-B	05-28-17	100.00	5,000,000	100.00	5,000,000.00	100.05	5,002,360.00	12,500.00	5,014,860.00	AA+	0.10
1.000% Due 11-28-17 FEDERAL HOME LOAN MORTGAGE CORPORATION			5,000,000	99.90	4,994,850.00	100.10	5,005,090.00	10,138.89	5,015,228.89	AA+	0.10
1.000% Due 12-15-17 FEDERAL HOME LOAN MORTGAGE CORPORATION			10,000,000	99.90	9,989,700.00	100.10	10,010,180.00	20,277.78	10,030,457.78	AA+	0.20
1.000% Due 12-15-17 FEDERAL HOME LOAN MORTGAGE CORPORATION			25,000,000	99.90	24,974,250.00	100.10	25,025,450.00	50,694.44	25,076,144.44	AA+	0.51
1.000% Due 12-15-17 FEDERAL HOME LOAN BANK 1.000% Due 12-19-17			5,000,000	100.00	5,000,000.00	100.10	5,005,015.00	9,583.33	5,014,598.33	AA+	0.10
FEDERAL HOME LOAN BANK			5,000,000	100.00	5,000,000.00	100.10	5,005,015.00	9,583.33	5,014,598.33	AA+	0.10
1.000% Due 12-19-17 FEDERAL HOME LOAN BANK			5,000,000	100.00	5,000,000.00	100.10	5,005,015.00	9,583.33	5,014,598.33	AA+	0.10
1.000% Due 12-19-17 FEDERAL HOME LOAN BANK			10,000,000	100.00	10,000,000.00	100.10	10,010,030.00	19,166.67	10,029,196.67	AA+	0.20
1.000% Due 12-19-17 FEDERAL HOME LOAN BANK			10,000,000	100.00	10,000,000.00	100.10	10,010,030.00	19,166.67	10,029,196.67	AA+	0.20
1.000% Due 12-19-17 FEDERAL NATIONAL MORTGAGE ASSOCIATION			10,000,000	99.55	9,955,500.00	100.01	10,001,430.00	16,527.78	10,017,957.78	AA+	0.20
0.875% Due 12-20-17 FEDERAL NATIONAL MORTGAGE ASSOCIATION			5,000,000	99.72	4,986,150.00	99.90	4,995,180.00	2,430.56	4,997,610.56	AA+	0.10
0.875% Due 02-08-18 FEDERAL HOME LOAN MORTGAGE CORPORATION-B	05-26-17	100.00	5,000,000	100.00	5,000,000.00	100.00	4,999,940.00	291.67	5,000,231.67	AA+	0.10
1.050% Due 02-26-18 FEDERAL HOME LOAN MORTGAGE CORPORATION-B	05-26-17	100.00	5,000,000	100.00	5,000,000.00	100.00	4,999,940.00	291.67	5,000,231.67	AA+	0.10
1.050% Due 02-26-18 FEDERAL HOME LOAN BANK			10,000,000	99.97	9,996,900.00	99.90	9,989,780.00	38,645.83	10,028,425.83	AA+	0.20
0.875% Due 03-19-18 FEDERAL HOME LOAN BANK			10,000,000	99.97	9,996,900.00	99.90	9,989,780.00	38,645.83	10,028,425.83	AA+	0.20
0.875% Due 03-19-18 FEDERAL NATIONAL MORTGAGE ASSOCIATION 0.875% Due 03-28-18			10,000,000	99.80	9,980,000.00	99.88	9,988,140.00	36,458.33	10,024,598.33	AA+	0.20

PORTFOLIO APPRAISAL

SAN MATEO COUNTY POOL

	Call	Call				Market Value					
Security	Date One	Price One	Quantity	Unit Cost	Total Cost	Market Price	Market 	Accrued Interest	+ Accrued Interest	S&P	Pct Assets
FEDERAL HOME LOAN MORTGAGE CORPORATION			15,000,000	99.84	14,976,450.00	99.71	14,956,635.00	43,437.50	15,000,072.50	AA+	0.30
0.750% Due 04-09-18 FEDERAL HOME LOAN BANK 1.125% Due 04-25-18			10,000,000	99.95	9,995,400.00	100.09	10,009,460.00	38,437.50	10,047,897.50	AA+	0.20
FEDERAL HOME LOAN BANK 1.125% Due 04-25-18			5,000,000	99.95	4,997,700.00	100.09	5,004,730.00	19,218.75	5,023,948.75	AA+	0.10
FEDERAL HOME LOAN BANK 1.125% Due 04-25-18			5,000,000	99.94	4,997,250.00	100.09	5,004,730.00	19,218.75	5,023,948.75	AA+	0.10
FEDERAL HOME LOAN BANK 1.125% Due 04-25-18			10,000,000	99.95	9,995,400.00	100.09	10,009,460.00	38,437.50	10,047,897.50	AA+	0.20
FEDERAL HOME LOAN BANK 1.125% Due 04-25-18			10,000,000	99.95	9,995,400.00	100.09	10,009,460.00	38,437.50	10,047,897.50	AA+	0.20
FEDERAL HOME LOAN BANK 1.125% Due 04-25-18			10,000,000	99.95	9,995,400.00	100.09	10,009,460.00	38,437.50	10,047,897.50	AA+	0.20
FEDERAL NATIONAL MORTGAGE ASSOCIATION-B	04-30-17	100.00	2,500,000	100.00	2,500,000.00	99.99	2,499,690.00	8,194.44	2,507,884.44	AA+	0.05
1.000% Due 04-30-18 FEDERAL NATIONAL MORTGAGE ASSOCIATION-B	04-30-17	100.00	2,500,000	100.00	2,500,000.00	99.99	2,499,690.00	8,194.44	2,507,884.44	AA+	0.05
1.000% Due 04-30-18 FEDERAL NATIONAL MORTGAGE ASSOCIATION-B	04-30-17	100.00	2,500,000	100.00	2,500,000.00	99.99	2,499,690.00	8,194.44	2,507,884.44	AA+	0.05
1.000% Due 04-30-18 FEDERAL NATIONAL MORTGAGE ASSOCIATION			10,000,000	99.79	9,978,600.00	99.77	9,977,460.00	23,576.39	10,001,036.39	AA+	0.20
0.875% Due 05-21-18 FEDERAL NATIONAL MORTGAGE ASSOCIATION			5,000,000	99.79	4,989,300.00	99.77	4,988,730.00	11,788.19	5,000,518.19	AA+	0.10
0.875% Due 05-21-18 FEDERAL NATIONAL MORTGAGE ASSOCIATION			5,000,000	99.79	4,989,300.00	99.77	4,988,730.00	11,788.19	5,000,518.19	AA+	0.10
0.875% Due 05-21-18 FEDERAL NATIONAL MORTGAGE ASSOCIATION			8,000,000	99.79	7,982,880.00	99.77	7,981,968.00	18,861.11	8,000,829.11	AA+	0.16
0.875% Due 05-21-18 FEDERAL HOME LOAN BANK-1 1.250% Due 06-08-18	03-08-17	100.00	10,000,000	100.21	10,021,400.00	100.01	10,001,240.00	59,027.78	10,060,267.78	AA+	0.20
FEDERAL HOME LOAN BANK-B 1.150% Due 06-22-18	03-22-17	100.00	10,000,000	100.00	10,000,000.00	99.97	9,997,300.00	21,083.33	10,018,383.33	AA+	0.20
FEDERAL HOME LOAN MORTGAGE CORPORATION-1			10,000,000	100.00	10,000,000.00	100.30	10,030,130.00	22,916.67	10,053,046.67	AA+	0.20
1.250% Due 06-22-18 FEDERAL HOME LOAN MORTGAGE CORPORATION-1 1.250% Due 06-22-18			5,000,000	100.00	5,000,000.00	100.30	5,015,065.00	11,458.33	5,026,523.33	AA+	0.10

PORTFOLIO APPRAISAL

SAN MATEO COUNTY POOL

Security	Call Date One	Call Price One	Quantity	Unit Cost	Total Cost	Market Price	Market Value	Accrued Interest	Market Value + Accrued Interest	S&P	Pct Assets
FEDERAL HOME LOAN BANK			17,000,000	99.76	16,959,030.00	99.74	16,956,021.00	24,378.47	16,980,399.47	AA+	0.34
0.875% Due 06-29-18 FEDERAL HOME LOAN BANK			10,000,000	99.76	9,975,900.00	99.74	9,974,130.00	14,340.28	9,988,470.28	AA+	0.20
0.875% Due 06-29-18 FEDERAL HOME LOAN BANK			10,000,000	99.76	9,975,900.00	99.74	9,974,130.00	14,340.28	9,988,470.28	AA+	0.20
0.875% Due 06-29-18 FEDERAL HOME LOAN BANK 0.875% Due 06-29-18			10,000,000	99.76	9,975,900.00	99.74	9,974,130.00	14,340.28	9,988,470.28	AA+	0.20
0.875% Due 00-29-18 FEDERAL HOME LOAN BANK 0.875% Due 06-29-18			10,000,000	99.76	9,975,900.00	99.74	9,974,130.00	14,340.28	9,988,470.28	AA+	0.20
FEDERAL HOME LOAN MORTGAGE CORPORATION-1			5,000,000	100.00	5,000,000.00	99.90	4,995,060.00	8,194.44	5,003,254.44	AA+	0.10
1.000% Due 06-29-18 FEDERAL HOME LOAN MORTGAGE CORPORATION-1			5,000,000	100.00	5,000,000.00	99.90	4,995,060.00	8,194.44	5,003,254.44	AA+	0.10
1.000% Due 06-29-18 FEDERAL HOME LOAN MORTGAGE CORPORATION-1			5,000,000	100.00	5,000,000.00	99.90	4,995,060.00	8,194.44	5,003,254.44	AA+	0.10
1.000% Due 06-29-18 FEDERAL HOME LOAN MORTGAGE CORPORATION-1 1.000% Due 06-29-18			5,000,000	100.00	5,000,000.00	99.90	4,995,060.00	8,194.44	5,003,254.44	AA+	0.10
FEDERAL HOME LOAN MORTGAGE CORPORATION-1			10,000,000	100.00	10,000,000.00	99.90	9,990,120.00	16,388.89	10,006,508.89	AA+	0.20
1.000% Due 06-29-18 FEDERAL HOME LOAN MORTGAGE CORPORATION-1			5,000,000	100.00	5,000,000.00	99.90	4,995,060.00	8,194.44	5,003,254.44	AA+	0.10
1.000% Due 06-29-18 FEDERAL NATIONAL MORTGAGE ASSOCIATION			10,000,000	99.82	9,981,700.00	100.06	10,006,200.00	11,875.00	10,018,075.00	AA+	0.20
1.125% Due 07-20-18 FEDERAL HOME LOAN MORTGAGE CORPORATION-B	04-27-17	100.00	5,000,000	100.00	5,000,000.00	99.69	4,984,300.00	4,520.83	4,988,820.83	AA+	0.10
1.050% Due 07-27-18 FEDERAL NATIONAL MORTGAGE ASSOCIATION-B	04-27-17	100.00	2,500,000	100.00	2,500,000.00	99.70	2,492,390.00	1,883.68	2,494,273.68	AA+	0.05
0.875% Due 07-27-18 FEDERAL NATIONAL MORTGAGE ASSOCIATION-B	04-27-17	100.00	2,500,000	100.00	2,500,000.00	99.70	2,492,390.00	1,883.68	2,494,273.68	AA+	0.05
0.875% Due 07-27-18 FEDERAL NATIONAL MORTGAGE ASSOCIATION-B	04-27-17	100.00	2,500,000	100.00	2,500,000.00	99.70	2,492,390.00	1,883.68	2,494,273.68	AA+	0.05
0.875% Due 07-27-18 FEDERAL NATIONAL MORTGAGE ASSOCIATION-B 0.875% Due 07-27-18	04-27-17	100.00	2,500,000	100.00	2,500,000.00	99.70	2,492,390.00	1,883.68	2,494,273.68	AA+	0.05

PORTFOLIO APPRAISAL

SAN MATEO COUNTY POOL

	Call										
Security	Date One	Price One	Quantity	Unit Cost	Total Cost	Market Price	Market Value	Accrued Interest	+ Accrued Interest	S&P	Pct Assets
FEDERAL HOME LOAN MORTGAGE CORPORATION-B	03-13-17	100.00	5,000,000	99.97	4,998,750.00	99.76	4,988,100.00	25,208.33	5,013,308.33	AA+	0.10
1.100% Due 09-13-18 FEDERAL HOME LOAN MORTGAGE CORPORATION-B	03-13-17	100.00	5,000,000	100.00	5,000,000.00	99.76	4,988,100.00	25,208.33	5,013,308.33	AA+	0.10
1.100% Due 09-13-18 FEDERAL HOME LOAN MORTGAGE CORPORATION-B	03-13-17	100.00	10,000,000	100.00	10,000,000.00	99.76	9,976,200.00	50,416.67	10,026,616.67	AA+	0.20
1.100% Due 09-13-18 FEDERAL HOME LOAN MORTGAGE CORPORATION-B	03-13-17	100.00	10,000,000	100.00	10,000,000.00	99.76	9,976,200.00	50,416.67	10,026,616.67	AA+	0.20
1.100% Due 09-13-18 FEDERAL HOME LOAN MORTGAGE CORPORATION-1	03-28-17	100.00	5,000,000	100.00	5,000,000.00	99.46	4,972,755.00	21,875.00	4,994,630.00	AA+	0.10
1.050% Due 09-28-18 FEDERAL HOME LOAN MORTGAGE CORPORATION-1	03-28-17	100.00	2,500,000	100.00	2,500,000.00	99.46	2,486,377.50	10,937.50	2,497,315.00	AA+	0.05
1.050% Due 09-28-18 FEDERAL HOME LOAN MORTGAGE CORPORATION-1	03-28-17	100.00	2,500,000	100.00	2,500,000.00	99.46	2,486,377.50	10,937.50	2,497,315.00	AA+	0.05
1.050% Due 09-28-18 FEDERAL HOME LOAN MORTGAGE CORPORATION-1	03-28-17	100.00	5,000,000	100.00	5,000,000.00	99.46	4,972,755.00	21,875.00	4,994,630.00	AA+	0.10
1.050% Due 09-28-18 FEDERAL HOME LOAN MORTGAGE CORPORATION-1	03-28-17	100.00	5,000,000	100.00	5,000,000.00	99.46	4,972,755.00	21,875.00	4,994,630.00	AA+	0.10
1.050% Due 09-28-18 FEDERAL HOME LOAN MORTGAGE CORPORATION-1	03-28-17	100.00	5,000,000	100.00	5,000,000.00	99.46	4,972,755.00	21,875.00	4,994,630.00	AA+	0.10
1.050% Due 09-28-18 FEDERAL HOME LOAN BANK 0.875% Due 10-01-18			20,000,000	99.93	19,986,400.00	99.52	19,904,740.00	71,458.33	19,976,198.33	AA+	0.40
FEDERAL HOME LOAN BANK 0.875% Due 10-01-18			5,000,000	99.93	4,996,600.00	99.52	4,976,185.00	17,864.58	4,994,049.58	AA+	0.10
FEDERAL HOME LOAN BANK 0.875% Due 10-01-18			5,000,000	99.93	4,996,600.00	99.52	4,976,185.00	17,864.58	4,994,049.58	AA+	0.10
FEDERAL HOME LOAN BANK 0.875% Due 10-01-18			5,000,000	99.93	4,996,600.00	99.52	4,976,185.00	17,864.58	4,994,049.58	AA+	0.10
FEDERAL HOME LOAN MORTGAGE CORP1 STEP-UP CO.4/27/17 0.625% Due 10-26-18	04-26-17	100.00	2,500,000	100.00	2,500,000.00	99.95	2,498,700.00	5,295.14	2,503,995.14	AA+	0.05
FEDERAL HOME LOAN MORTGAGE CORP1 STEP-UP CO.4/27/17 0.625% Due 10-26-18	04-26-17	100.00	2,500,000	100.00	2,500,000.00	99.95	2,498,700.00	5,295.14	2,503,995.14	AA+	0.05

PORTFOLIO APPRAISAL

SAN MATEO COUNTY POOL

	Call	Call							Market Value		
Security	Date One	Price One	Quantity	Unit Cost	Total Cost	Market Price	Market Value	Accrued Interest	+ Accrued Interest	S&P	Pct Assets
FEDERAL HOME LOAN MORTGAGE CORP1 STEP-UP CO.4/27/17 0.625% Due 10-26-18	04-26-17	100.00	2,500,000	100.00	2,500,000.00	99.95	2,498,700.00	5,295.14	2,503,995.14	AA+	0.05
FEDERAL HOME LOAN MORTGAGE CORP1 STEP-UP CO.4/27/17	04-26-17	100.00	2,500,000	100.00	2,500,000.00	99.95	2,498,700.00	5,295.14	2,503,995.14	AA+	0.05
0.625% Due 10-26-18 FEDERAL HOME LOAN MORTGAGE CORP1 STEP-UP CO.4/27/17	04-26-17	100.00	5,000,000	100.00	5,000,000.00	99.95	4,997,400.00	10,590.28	5,007,990.28	AA+	0.10
0.625% Due 10-26-18 FEDERAL NATIONAL MORTGAGE ASSOCIATION-B	04-29-17	100.00	5,000,000	100.00	5,000,000.00	99.69	4,984,535.00	18,593.75	5,003,128.75	AA+	0.10
1.125% Due 10-29-18 FEDERAL NATIONAL MORTGAGE ASSOCIATION-B	04-29-17	100.00	5,000,000	100.00	5,000,000.00	99.69	4,984,535.00	18,593.75	5,003,128.75	AA+	0.10
1.125% Due 10-29-18 FEDERAL NATIONAL MORTGAGE ASSOCIATION-B	04-29-17	100.00	5,000,000	100.00	5,000,000.00	99.69	4,984,535.00	18,593.75	5,003,128.75	AA+	0.10
1.125% Due 10-29-18 FEDERAL NATIONAL MORTGAGE ASSOCIATION-B	04-29-17	100.00	5,000,000	100.00	5,000,000.00	99.69	4,984,535.00	18,593.75	5,003,128.75	AA+	0.10
1.125% Due 10-29-18 FEDERAL NATIONAL MORTGAGE ASSOCIATION-B	04-29-17	100.00	10,000,000	100.00	10,000,000.00	99.69	9,969,070.00	37,187.50	10,006,257.50	AA+	0.20
1.125% Due 10-29-18 FEDERAL HOME LOAN BANK-1 STEP-UF CO.5/24/17	9 05-23-17	100.00	5,000,000	100.00	5,000,000.00	99.99	4,999,275.00	8,246.53	5,007,521.53	AA+	0.10
0.625% Due 11-23-18 FEDERAL HOME LOAN BANK-1 STEP-UF CO.5/24/17	9 05-23-17	100.00	5,000,000	100.00	5,000,000.00	99.99	4,999,275.00	8,246.53	5,007,521.53	AA+	0.10
0.625% Due 11-23-18 FEDERAL HOME LOAN BANK-1 STEP-UF CO.5/24/17	9 05-23-17	100.00	5,000,000	100.00	5,000,000.00	99.99	4,999,275.00	8,246.53	5,007,521.53	AA+	0.10
0.625% Due 11-23-18 FEDERAL NATIONAL MORTGAGE ASSOCIATION			10,000,000	99.85	9,985,100.00	99.84	9,983,860.00	23,125.00	10,006,985.00	AA+	0.20
1.125% Due 12-14-18 FEDERAL HOME LOAN BANK 1.250% Due 01-16-19			5,000,000	100.00	4,999,800.00	99.98	4,999,220.00	7,291.67	5,006,511.67	AA+	0.10
FEDERAL HOME LOAN BANK 1.250% Due 01-16-19			10,000,000	100.00	9,999,600.00	99.98	9,998,440.00	14,583.33	10,013,023.33	AA+	0.20
FEDERAL HOME LOAN BANK 1.250% Due 01-16-19	04 40 40	400.00	10,000,000	100.00	9,999,600.00	99.98	9,998,440.00	14,583.33	10,013,023.33	AA+	0.20
FEDERAL HOME LOAN BANK-1 1.625% Due 01-18-19 FEDERAL HOME LOAN BANK-1	01-18-18 01-18-18	100.00 100.00	2,500,000 2.500.000	100.62 100.62	2,515,500.00 2,515,500.00	100.52 100.52	2,512,942.50 2,512,942.50	4,513.89 4.513.89	2,517,456.39 2,517,456.39	AA+ AA+	0.05 0.05
1.625% Due 01-18-19	01-10-10	100.00	2,000,000	100.02	2,010,000.00	100.02	2,012,072.00	ч,010.09	2,017,400.00		0.00

SAN MATEO COUNTY TREASURER'S OFFICE PORTFOLIO APPRAISAL

SAN MATEO COUNTY POOL

Security	Call Date One	Call Price One	Quantity	Unit Cost	Total Cost	Market Price	Market Value	Accrued Interest	Market Value + Accrued Interest	S&P	Pct Assets
FEDERAL HOME LOAN BANK-1 1.625% Due 01-18-19	01-18-18	100.00	2,500,000	100.62	2,515,500.00	100.52	2,512,942.50	4,513.89	2,517,456.39	AA+	0.05
FEDERAL HOME LOAN BANK-1 1.625% Due 01-18-19	01-18-18	100.00	2,500,000	100.62	2,515,500.00	100.52	2,512,942.50	4,513.89	2,517,456.39	AA+	0.05
FEDERAL NATIONAL MORTGAGE ASSOCIATION			5,000,000	100.00	5,000,000.00	99.46	4,972,890.00	4,583.33	4,977,473.33	AA+	0.10
1.000% Due 01-25-19 FEDERAL HOME LOAN MORTGAGE CORPORATION-1	07-30-18	100.00	2,500,000	100.00	2,500,000.00	99.23	2,480,817.50	1,847.22	2,482,664.72	AA+	0.05
0.950% Due 01-30-19 FEDERAL HOME LOAN MORTGAGE CORPORATION-1	07-30-18	100.00	2,500,000	100.00	2,500,000.00	99.23	2,480,817.50	1,847.22	2,482,664.72	AA+	0.05
0.950% Due 01-30-19 FEDERAL HOME LOAN MORTGAGE CORPORATION-1	02-28-18	100.00	5,000,000	100.00	5,000,000.00	99.90	4,994,925.00	0.00	4,994,925.00	AA+	0.10
1.375% Due 02-28-19 FEDERAL HOME LOAN MORTGAGE CORPORATION-1	02-28-18	100.00	5,000,000	100.00	5,000,000.00	99.90	4,994,925.00	0.00	4,994,925.00	AA+	0.10
1.375% Due 02-28-19 FEDERAL HOME LOAN MORTGAGE CORPORATION-1	02-28-18	100.00	5,000,000	100.00	5,000,000.00	99.90	4,994,925.00	0.00	4,994,925.00	AA+	0.10
1.375% Due 02-28-19 FEDERAL HOME LOAN MORTGAGE CORPORATION-1	02-28-18	100.00	10,000,000	100.00	10,000,000.00	99.90	9,989,850.00	0.00	9,989,850.00	AA+	0.20
1.375% Due 02-28-19 FEDERAL NATIONAL MORTGAGE ASSOCIATION			5,000,000	99.95	4,997,350.00	100.84	5,042,140.00	16,527.78	5,058,667.78	AA+	0.10
1.750% Due 06-20-19 FEDERAL HOME LOAN BANK 1.125% Due 06-21-19			10,000,000	99.96	9,995,800.00	99.46	9,946,050.00	20,937.50	9,966,987.50	AA+	0.20
FEDERAL HOME LOAN BANK 1.125% Due 06-21-19			10,000,000	99.96	9,995,800.00	99.46	9,946,050.00	20,937.50	9,966,987.50	AA+	0.20
FEDERAL HOME LOAN BANK			10,000,000	99.96	9,995,800.00	99.46	9,946,050.00	20,937.50	9,966,987.50	AA+	0.20
1.125% Due 06-21-19 FEDERAL HOME LOAN MORTGAGE CORPORATION-B	04-26-17	100.00	2,500,000	100.00	2,500,000.00	99.98	2,499,387.50	3,444.44	2,502,831.94	AA+	0.05
1.550% Due 07-26-19 FEDERAL HOME LOAN MORTGAGE CORPORATION-B	04-26-17	100.00	2,500,000	100.00	2,500,000.00	99.98	2,499,387.50	3,444.44	2,502,831.94	AA+	0.05
1.550% Due 07-26-19 FEDERAL NATIONAL MORTGAGE ASSOCIATION			5,000,000	100.00	5,000,000.00	98.59	4,929,535.00	29,444.44	4,958,979.44	AA+	0.10
1.000% Due 07-26-19 FEDERAL NATIONAL MORTGAGE ASSOCIATION 1.000% Due 07-26-19			2,500,000	100.00	2,500,000.00	98.59	2,464,767.50	14,722.22	2,479,489.72	AA+	0.05

PORTFOLIO APPRAISAL

SAN MATEO COUNTY POOL

	Call	Call							Market Value		
Security	Date One	Price One	Quantity	Unit Cost	Total Cost	Market Price	Market Value	Accrued Interest	+ Accrued Interest	S&P	Pct Assets
			Quantity				Value	interest			100010
FEDERAL NATIONAL MORTGAGE ASSOCIATION			2,500,000	100.00	2,500,000.00	98.59	2,464,767.50	14,722.22	2,479,489.72	AA+	0.05
1.000% Due 07-26-19 FEDERAL NATIONAL MORTGAGE ASSOCIATION			2,500,000	100.00	2,500,000.00	98.59	2,464,767.50	14,722.22	2,479,489.72	AA+	0.05
1.000% Due 07-26-19 FEDERAL NATIONAL MORTGAGE			2,500,000	100.00	2,500,000.00	98.59	2,464,767.50	14,722.22	2,479,489.72	AA+	0.05
ASSOCIATION 1.000% Due 07-26-19											
FEDERAL NATIONAL MORTGAGE ASSOCIATION-1 1.125% Due 07-26-19	07-26-17	100.00	10,000,000	100.00	10,000,000.00	98.88	9,887,930.00	10,000.00	9,897,930.00	AA+	0.20
FEDERAL NATIONAL MORTGAGE ASSOCIATION-1	07-26-17	100.00	3,805,000	99.98	3,804,429.25	98.88	3,762,357.36	3,805.00	3,766,162.36	AA+	0.08
1.125% Due 07-26-19 FEDERAL HOME LOAN BANK			5,000,000	99.81	4,990,400.00	98.65	4,932,545.00	24,791.67	4,957,336.67	AA+	0.10
0.875% Due 08-05-19 FEDERAL HOME LOAN BANK 0.875% Due 08-05-19			5,000,000	99.81	4,990,400.00	98.65	4,932,545.00	24,791.67	4,957,336.67	AA+	0.10
FEDERAL HOME LOAN BANK 0.875% Due 08-05-19			5,000,000	99.81	4,990,400.00	98.65	4,932,545.00	24,791.67	4,957,336.67	AA+	0.10
FEDERAL NATIONAL MORTGAGE ASSOCIATION			5,000,000	99.44	4,971,850.00	100.81	5,040,350.00	40,347.22	5,080,697.22	AA+	0.10
1.750% Due 09-12-19 FEDERAL NATIONAL MORTGAGE ASSOCIATION			5,000,000	99.44	4,971,850.00	100.81	5,040,350.00	40,347.22	5,080,697.22	AA+	0.10
1.750% Due 09-12-19 FEDERAL HOME LOAN BANK 1.000% Due 09-26-19			5,000,000	99.91	4,995,650.00	98.89	4,944,565.00	21,111.11	4,965,676.11	AA+	0.10
FEDERAL HOME LOAN BANK 1.000% Due 09-26-19			10,000,000	99.91	9,991,300.00	98.89	9,889,130.00	42,222.22	9,931,352.22	AA+	0.20
FEDERAL HOME LOAN BANK 1.000% Due 09-26-19			10,000,000	99.91	9,991,300.00	98.89	9,889,130.00	42,222.22	9,931,352.22	AA+	0.20
FEDERAL NATIONAL MORTGAGE ASSOCIATION-1	10-17-17	100.00	2,500,000	99.95	2,498,750.00	98.90	2,472,420.00	10,006.94	2,482,426.94	AA+	0.05
1.100% Due 10-17-19 FEDERAL NATIONAL MORTGAGE ASSOCIATION-1	10-17-17	100.00	2,500,000	99.95	2,498,750.00	98.90	2,472,420.00	10,006.94	2,482,426.94	AA+	0.05
1.100% Due 10-17-19 FEDERAL NATIONAL MORTGAGE ASSOCIATION-1	10-17-17	100.00	2,500,000	99.95	2,498,750.00	98.90	2,472,420.00	10,006.94	2,482,426.94	AA+	0.05
1.100% Due 10-17-19 FEDERAL NATIONAL MORTGAGE ASSOCIATION-1 1.100% Due 10-17-19	10-17-17	100.00	2,500,000	99.95	2,498,750.00	98.90	2,472,420.00	10,006.94	2,482,426.94	AA+	0.05

PORTFOLIO APPRAISAL

SAN MATEO COUNTY POOL

	Call	Call							Market Value		
Security	Date One	Price One	Quantity	Unit Cost	Total Cost	Market Price	Market Value	Accrued Interest	+ Accrued Interest	S&P	Pct Assets
FEDERAL HOME LOAN BANK			5,000,000	99.98	4,998,850.00	99.68	4,983,920.00	19,670.14	5,003,590.14	AA+	0.10
1.375% Due 11-15-19			F 000 000	00.00	4 000 050 00	00.00	4 000 000 00	40.070.44	E 000 E00 44	۸۸.	0.40
FEDERAL HOME LOAN BANK 1.375% Due 11-15-19			5,000,000	99.98	4,998,850.00	99.68	4,983,920.00	19,670.14	5,003,590.14	AA+	0.10
FEDERAL HOME LOAN BANK			5,000,000	99.98	4,998,850.00	99.68	4,983,920.00	19,670.14	5,003,590.14	AA+	0.10
1.375% Due 11-15-19 FEDERAL HOME LOAN BANK			10.000.000	99.98	9,997,700.00	99.68	9,967,840.00	39,340.28	10,007,180.28	AA+	0.20
1.375% Due 11-15-19			10,000,000	99.90	9,997,700.00	99.00	9,907,040.00	39,340.20	10,007,100.20	AA+	0.20
FEDERAL NATIONAL MORTGAGE ASSOCIATION			7,500,000	99.55	7,466,550.00	100.68	7,551,375.00	34,270.83	7,585,645.83	AA+	0.15
1.750% Due 11-26-19			40.000.000	00.00	0.000.000.00	400.00	40.000.050.00	40 704 00	40.000.054.00	۸۸.	0.00
FEDERAL NATIONAL MORTGAGE ASSOCIATION			10,000,000	99.90	9,989,900.00	100.22	10,022,250.00	16,701.39	10,038,951.39	AA+	0.20
1.625% Due 01-21-20											
FEDERAL HOME LOAN MORTGAGE CORPORATION-B	04-27-17	100.00	2,500,000	100.00	2,500,000.00	99.98	2,499,445.00	3,875.00	2,503,320.00	AA+	0.05
1.800% Due 01-27-20											
FEDERAL HOME LOAN MORTGAGE	04-27-17	100.00	2,500,000	100.00	2,500,000.00	99.98	2,499,445.00	3,875.00	2,503,320.00	AA+	0.05
CORPORATION-B											
1.800% Due 01-27-20 FEDERAL HOME LOAN MORTGAGE	04-27-17	100.00	2,500,000	100.00	2,500,000.00	99.98	2,499,445.00	3,875.00	2,503,320.00	AA+	0.05
CORPORATION-B	012111	100.00	2,000,000	100.00	2,000,000.00	00.00	2,100,110.00	0,010.00	2,000,020.00	7011	0.00
1.800% Due 01-27-20	07 07 47	400.00	0 500 000	100.00	0 500 000 00	00 T (0 400 005 00	0.550.00	0 407 477 00		0.05
FEDERAL NATIONAL MORTGAGE ASSOCIATION-B	07-27-17	100.00	2,500,000	100.00	2,500,000.00	99.74	2,493,625.00	3,552.08	2,497,177.08	AA+	0.05
1.650% Due 01-27-20											
FEDERAL NATIONAL MORTGAGE			10,000,000	99.65	9,965,100.00	99.62	9,962,030.00	27,500.00	9,989,530.00	AA+	0.20
ASSOCIATION 1.500% Due 06-22-20											
FEDERAL NATIONAL MORTGAGE			5,000,000	99.91	4,995,350.00	99.15	4,957,425.00	18,333.33	4,975,758.33	AA+	0.10
ASSOCIATION											
1.500% Due 11-30-20 FEDERAL HOME LOAN BANK			5,000,000	99.51	4,975,350.00	97.00	4,849,920.00	6,875.00	4,856,795.00	AA+	0.10
1.125% Due 07-14-21			3,000,000	55.51	4,575,550.00	57.00	4,043,320.00	0,070.00	4,000,700.00		0.10
FEDERAL HOME LOAN BANK			5,000,000	99.51	4,975,350.00	97.00	4,849,920.00	6,875.00	4,856,795.00	AA+	0.10
1.125% Due 07-14-21 FEDERAL HOME LOAN BANK			5,000,000	99.51	4,975,350.00	97.00	4,849,920.00	6,875.00	4,856,795.00	AA+	0.10
1.125% Due 07-14-21			3,000,000	33.51	4,975,550.00	57.00	4,049,920.00	0,075.00	4,000,795.00	777	0.10
FEDERAL HOME LOAN BANK			5,000,000	99.51	4,975,350.00	97.00	4,849,920.00	6,875.00	4,856,795.00	AA+	0.10
1.125% Due 07-14-21 FEDERAL HOME LOAN BANK			5 000 000	00.51	4 075 250 00	07.00	4 940 020 00	6 975 00	4 956 705 00	AA+	0.10
1.125% Due 07-14-21			5,000,000	99.51	4,975,350.00	97.00	4,849,920.00	6,875.00	4,856,795.00	AA+	0.10
FEDERAL NATIONAL MORTGAGE			10,000,000	99.59	9,959,500.00	97.17	9,716,660.00	3,819.44	9,720,479.44	AA+	0.20
ASSOCIATION											
1.250% Due 08-17-21			1,710,278,000	4	1,708,036,255.22	4	,706,880,095.98	3 179 530 69	1,710,059,626.68		34.69
			1,110,210,000		,,,00,000,200.22		,,,,,,,,,,,,,,,,,,,,,,,,,,,,,,,,,,,,,,,	5,175,550.09	1,710,039,020.00		04.03

PORTFOLIO APPRAISAL

SAN MATEO COUNTY POOL

	Call	Call							Market Value		
Security	Date One	Price One	Quantity	Unit Cost	Total Cost	Market Price	Market Value	Accrued Interest	+ Accrued Interest	S&P	Pct Assets
				100.11	00 007 000 07	100.00	00 005 000 00	00 000 50			0.44
INTL BK RECON & DEVELOP 0.875% Due 04-17-17			20,000,000	100.14	20,027,966.67	100.03	20,005,820.00	63,680.56	20,069,500.56	AAA	0.41
INTL BK RECON & DEVELOP 0.625% Due 05-02-17			10,000,000	99.91	9,991,400.00	99.93	9,993,300.00	20,138.89	10,013,438.89	AAA	0.20
IFC DISCOUNT NOTE 0.000% Due 05-12-17			8,000,000	99.79	7,983,388.89	99.87	7,989,455.20	0.00	7,989,455.20	AAA	0.16
IFC DISCOUNT NOTE			20,000,000	99.82	19,963,250.00	99.87	19,974,450.00	0.00	19,974,450.00	AAA	0.41
0.000% Due 05-12-17 IFC DISCOUNT NOTE			9,977,000	99.83	9,959,714.85	99.87	9,964,254.38	0.00	9,964,254.38	AAA	0.20
0.000% Due 05-12-17 IBRD DISCOUNT NOTE			10,000,000	99.83	9,982,733.33	99.85	9,984,600.00	0.00	9,984,600.00	AAA	0.20
0.000% Due 06-07-17 IBRD DISCOUNT NOTE			10,000,000	99.83	9,982,577.78	99.84	9,984,444.00	0.00	9,984,444.00	AAA	0.20
0.000% Due 06-08-17 IFC DISCOUNT NOTE			46,108,000	99.79	46,009,559.42	99.82	46,026,504.11	0.00	46,026,504.11	AAA	0.94
0.000% Due 06-09-17 IBRD DISCOUNT NOTE			20,000,000	99.79	19,957,250.00	99.81	19,961,366.00	0.00	19,961,366.00	AAA	0.41
0.000% Due 06-30-17 IFC DISCOUNT NOTE			10,000,000	99.76	9,976,405.56	99.79	9,978,989.00	0.00	9,978,989.00	AAA	0.20
0.000% Due 06-30-17 IFC DISCOUNT NOTE			20,000,000	99.76	19,952,811.11	99.79	19,957,978.00	0.00	19,957,978.00	AAA	0.41
0.000% Due 06-30-17 IFC DISCOUNT NOTE			5,000,000	99.76	4,988,202.78	99.79	4,989,494.50	0.00	4,989,494.50	AAA	0.10
0.000% Due 06-30-17 IFC DISCOUNT NOTE			5,000,000	99.70	4,985,066.67	99.74	4,987,022.00	0.00	4,987,022.00	AAA	0.10
0.000% Due 07-24-17 IFC DISCOUNT NOTE			15,000,000	99.70	14,955,200.00	99.74	14,961,066.00	0.00	14,961,066.00	AAA	0.30
0.000% Due 07-24-17 INTL BK RECON & DEVELOP			15,000,000	99.82	14,973,450.00	99.48	14,921,610.00	47,031.25	14,968,641.25	AAA	0.30
0.875% Due 07-19-18 INTL BK RECON & DEVELOP			15,000,000	99.82	14,973,450.00	99.48	14,921,610.00	47,031.25	14,968,641.25	AAA	0.30
0.875% Due 07-19-18	04.06.47	100.00		100.00		00.24					0.05
INTL BK RECON & DEVELOP 1.250% Due 04-26-19	04-26-17	100.00	2,500,000	100.00	2,500,000.00	99.24	2,481,105.00	10,590.28	2,491,695.28	AAA	0.05
INTL BK RECON & DEVELOP 1.250% Due 04-26-19	04-26-17	100.00	2,500,000	100.00	2,500,000.00	99.24	2,481,105.00	10,590.28	2,491,695.28	AAA	0.05
INTL BK RECON & DEVELOP 1.250% Due 04-26-19	04-26-17	100.00	2,500,000	100.00	2,500,000.00	99.24	2,481,105.00	10,590.28	2,491,695.28	AAA	0.05
INTL BK RECON & DEVELOP 1.250% Due 04-26-19	04-26-17	100.00	2,500,000	100.00	2,500,000.00	99.24	2,481,105.00	10,590.28	2,491,695.28	AAA	0.05
INTL BK RECON & DEVELOP			20,000,000	99.85	19,969,400.00	98.64	19,727,520.00	152,569.44	19,880,089.44	AAA	0.40
1.625% Due 03-09-21 INTL BK RECON & DEVELOP 1.375% Due 05-24-21			20,000,000	99.74	19,948,000.00	97.55	19,509,600.00	71,805.56	19,581,405.56	AAA	0.40

PORTFOLIO APPRAISAL

SAN MATEO COUNTY POOL

	Call	Call							Market Value		
Security	Date One	Price One	Quantity	Unit Cost	Total Cost	Market Price	Market Value	Accrued Interest	+ Accrued Interest	S&P	Pct Assets
INTL BK RECON & DEVELOP 2.000% Due 01-26-22			10,000,000	99.46	9,945,700.00	99.69	9,968,590.00	17,777.78	9,986,367.78	AAA	0.20
2.000% Due 01-20-22			299,085,000		298,525,527.06		297,732,093.19	462,395.83	298,194,489.03		6.05
FLOATING RATE SECURITIES EXXON MOBIL CORPORATION 1.003% Due 03-15-17			25,000,000	100.00	25,000,000.00	100.01	25,003,175.00	52,262.50	25,055,437.50	AA+	0.51
BANK OF NOVA SCOTIA			25,000,000	100.00	25,000,000.00	100.05	25,011,875.00	44,161.00	25,056,036.00	A+	0.51
1.325% Due 04-11-17 GENERAL ELECTRIC CAPITAL CORP. 1.186% Due 05-15-17			3,000,000	100.00	3,000,000.00	100.05	3,001,635.00	1,284.48	3,002,919.48	AA+	0.06
TOYOTA MOTOR CREDIT CORP - FLOATER			10,000,000	100.05	10,005,500.00	100.06	10,006,190.00	3,704.07	10,009,894.07	AA-	0.20
1.111% Due 05-16-17 ORACLE CORP FLOATER 1.209% Due 07-07-17			25,000,000	100.00	25,000,000.00	100.11	25,027,000.00	42,828.67	25,069,828.67	AA-	0.51
BANK OF MONTREAL			19,200,000	99.96	19,192,320.00	100.12	19,223,251.20	30,556.08	19,253,807.28	A+	0.39
1.273% Due 07-14-17 PNC BANK NA-1 4.2244/ Due 02.04.47			5,000,000	100.00	5,000,000.00	100.09	5,004,615.00	5,002.50	5,009,617.50	А	0.10
1.334% Due 08-01-17 WELLS FARGO BANK NA			15,000,000	100.00	15,000,000.00	100.20	15,029,625.00	51,807.91	15,081,432.91	AA-	0.31
1.498% Due 09-07-17 HOME DEPOT INC FLOATER			5,000,000	100.00	5,000,000.00	100.23	5,011,490.00	13,519.60	5,025,009.60	А	0.10
1.333% Due 09-15-17 CHEVRON CORP			15,000,000	100.00	15,000,000.00	100.10	15,015,300.00	4,930.15	15,020,230.15	AA-	0.31
1.076% Due 11-15-17 TOYOTA MOTOR CREDIT CORPFLOATER			5,000,000	100.00	5,000,000.00	100.12	5,005,985.00	8,733.45	5,014,718.45	AA-	0.10
1.338% Due 01-12-18 US BANK NA CINCINNATI			12,000,000	100.00	12,000,000.00	100.15	12,018,456.00	14,649.58	12,033,105.58	AA-	0.24
1.332% Due 01-26-18 IBM CORP FLOAT 1.224% Due 02-06-18			10,000,000	100.00	10,000,000.00	100.21	10,020,700.00	7,478.29	10,028,178.29	AA-	0.20
APPLE INC. 1,285% Due 05-03-18			15,000,000	100.00	15,000,000.00	100.29	15,043,095.00	13,380.83	15,056,475.83	AA+	0.31
APPLE INC. 1,285% Due 05-03-18			10,000,000	100.08	10,008,400.00	100.29	10,028,730.00	8,920.56	10,037,650.56	AA+	0.20
APPLE INC. 1,285% Due 05-03-18			5,000,000	100.08	5,004,200.00	100.29	5,014,365.00	4,460.28	5,018,825.28	AA+	0.10
1.263% Due 05-03-18 MERCK & CO INC. 1.269% Due 05-18-18			10,000,000	100.00	10,000,000.00	100.53	10,053,300.00	3,524.22	10,056,824.22	AA	0.20
CISCO SYSTEMS INC			10,000,000	100.00	10,000,000.00	100.40	10,039,660.00	26,530.00	10,066,190.00	AA-	0.20
1.273% Due 06-15-18 ROYAL BANK OF CANADA 1.579% Due 07-30-18			10,000,000	100.00	10,000,000.00	100.45	10,045,170.00	12,719.72	10,057,889.72	AA-	0.20

SAN MATEO COUNTY TREASURER'S OFFICE PORTFOLIO APPRAISAL

SAN MATEO COUNTY POOL

	Call	Call							Market Value		_
Security	Date One	Price One	Quantity	Unit Cost	Total Cost	Market Price	Market Value	Accrued Interest	+ Accrued Interest	S&P	Pct Assets
WELLS FARGO BANK NA 1.451% Due 11-28-18			20,000,000	100.00	20,000,000.00	100.38	20,075,460.00	0.00	20,075,460.00	AA-	0.41
BERKSHIRE HATHAWAY FIN FRN			10,000,000	100.00	10,000,000.00	100.34	10,033,800.00	16,905.20	10,050,705.20	AA	0.20
1.268% Due 01-11-19 TORONTO-DOMINION BANK			10,000,000	100.00	10,000,000.00	100.25	10,025,400.00	16,603.75	10,042,003.75	AA-	0.20
1.458% Due 01-18-19 US BANKCORP			12,200,000	99.99	12,198,292.00	100.27	12,233,354.80	16,567.69	12,249,922.49	A+	0.25
1.438% Due 04-25-19 BANK OF MONTREAL			7,000,000	100.00	7,000,000.00	100.41	7,028,378.00	13,343.27	7,041,721.27	A+	0.14
1.674% Due 07-18-19 SVENSKA HANDELSBANKEN AB FLOATER			10,000,000	100.00	10,000,000.00	100.27	10,026,600.00	33,515.77	10,060,115.77	AA-	0.20
1.436% Due 09-06-19 BANK OF MONTREAL			5,000,000	100.00	5,000,000.00	100.23	5,011,385.00	16,609.11	5,027,994.11	A+	0.10
1.553% Due 12-12-19 BERKSHIRE HATHAWAY FIN FRN			10,000,000	100.00	10,000,000.00	100.39	10,039,220.00	18,210.17	10,057,430.17	AA	0.20
1.338% Due 01-10-20 US BANK NA CINCINNATI-1	12-24-19	100.00	10,000,000	100.00	10,000,000.00	100.13	10,012,970.00	13,255.67	10,026,225.67	AA-	0.20
1.363% Due 01-24-20 BANK OF NY MELLON CORP			5,000,000	100.00	5,000,000.00	101.69	5,084,475.00	2,713.67	5,087,188.67	А	0.10
1.776% Due 08-17-20 WELLS FARGO & COMPANY-1 1.964% Due 02-11-22	02-11-21	100.00	10,000,000	100.00	10,000,000.00	100.39	10,038,900.00	9,273.12	10,048,173.12	А	0.20
			343,400,000		343,408,712.00		344,213,560.00	507,451.29	344,721,011.29		7.00
CORPORATE BONDS EXXON MOBIL CORPORATION 0.921% Due 03-15-17			20,000,000	100.00	20,000,000.00	100.01	20,002,020.00	83,401.67	20,085,421.67	AA+	0.41
EXXON MOBIL CORPORATION			5,000,000	100.20	5,010,200.00	100.01	5,000,505.00	20,850.42	5,021,355.42	AA+	0.10
0.921% Due 03-15-17 GENERAL ELECTRIC CAPITAL CORPORATION			5,000,000	103.73	5,186,500.00	100.28	5,014,235.00	38,652.78	5,052,887.78	AA+	0.10
2.300% Due 04-27-17 APPLE INC. 0.900% Due 05-12-17			1,275,000	100.27	1,278,442.50	100.02	1,275,271.57	3,346.87	1,278,618.45	AA+	0.03
GENERAL ELECTRIC CAPITAL CORPORATION			5,000,000	99.98	4,999,250.00	100.02	5,001,075.00	17,881.94	5,018,956.94	AA+	0.10
1.250% Due 05-15-17 WALT DISNEY COMPANY/THE 0.875% Due 05-30-17			15,000,000	99.82	14,973,000.00	99.98	14,997,660.00	32,083.33	15,029,743.33	A	0.30
WELLS FARGO & COMPANY 1.150% Due 06-02-17			25,000,000	99.87	24,968,500.00	100.00	24,999,200.00	68,680.56	25,067,880.56	А	0.51
3M COMPANY 1.000% Due 06-26-17			9,595,000	100.47	9,640,576.25	100.02	9,597,130.09	16,524.72	9,613,654.81	AA-	0.20
BANK OF NOVA SCOTIA 1.300% Due 07-21-17			1,200,000	100.19	1,202,242.67	100.07	1,200,818.40	1,603.33	1,202,421.73	A+	0.02

PORTFOLIO APPRAISAL

SAN MATEO COUNTY POOL

	Call	Call							Market Value		
Security	Date One	Price One	Quantity	Unit Cost	Total Cost	Market Price	Market Value	Accrued Interest	+ Accrued Interest	S&P	Pct Assets
TOYOTA MOTOR CREDIT CORPORATION			10,000,000	99.94	9,994,200.00	100.08	10,008,130.00	49,652.78	10,057,782.78	AA-	0.20
1.250% Due 10-05-17 TOYOTA MOTOR CREDIT CORPORATION 1.250% Due 10-05-17			15,000,000	100.30	15,045,000.00	100.08	15,012,195.00	74,479.17	15,086,674.17	AA-	0.31
1.250% Due 10-05-17 CHEVRON CORP 1.344% Due 11-09-17			15,000,000	100.00	15,000,000.00	100.09	15,013,575.00	61,040.00	15,074,615.00	AA-	0.31
CHEVRON CORP 1.345% Due 11-15-17			10,000,000	100.00	10,000,000.00	100.02	10,001,730.00	38,481.94	10,040,211.94	AA-	0.20
TOYOTA MOTOR CREDIT CORPORATION 1.450% Due 01-12-18			5,000,000	99.86	4,993,150.00	100.12	5,005,770.00	9,263.89	5,015,033.89	AA-	0.10
IBM CORP. 1.125% Due 02-06-18			5,000,000	99.69	4,984,750.00	99.97	4,998,305.00	3,437.50	5,001,742.50	AA-	0.10
ELI LILLY & CO 1.250% Due 03-01-18			5,000,000	99.91	4,995,600.00	99.94	4,997,210.00	30,729.17	5,027,939.17	AA-	0.10
CHEVRON CORP 1.365% Due 03-02-18			15,000,000	100.00	15,000,000.00	100.01	15,000,795.00	100,100.00	15,100,895.00	AA-	0.30
EXXON MOBIL CORPORATION 1.305% Due 03-06-18			12,000,000	100.00	12,000,000.00	100.03	12,004,200.00	74,820.00	12,079,020.00	AA+	0.24
BANK OF MONTREAL 1.400% Due 04-10-18			15,000,000	99.94	14,990,400.00	99.87	14,979,900.00	80,500.00	15,060,400.00	A+	0.30
MICROSOFT CORP. 1.000% Due 05-01-18			5,000,000	99.94	4,996,850.00	99.81	4,990,360.00	16,250.00	5,006,610.00	AAA	0.10
APPLE INC. 1.000% Due 05-03-18			15,000,000	99.63	14,944,650.00	99.69	14,954,145.00	47,916.67	15,002,061.67	AA+	0.30
BERKSHIRE HATHAWAY FIN. 1.300% Due 05-15-18			8,000,000	99.94	7,995,360.00	99.99	7,999,184.00	29,755.56	8,028,939.56	AA	0.16
BERKSHIRE HATHAWAY FIN. 1.300% Due 05-15-18			15,000,000	99.72	14,958,300.00	99.99	14,998,470.00	55,791.67	15,054,261.67	AA	0.30
CHEVRON CORP 1.718% Due 06-24-18			10,000,000	100.00	10,000,000.00	100.42	10,042,420.00	30,542.22	10,072,962.22	AA-	0.20
BERKSHIRE HATHAWAY INC 1.150% Due 08-15-18 BANK OF MONTREAL			5,000,000	99.99	4,999,400.00	99.51	4,975,435.00	2,076.39	4,977,511.39	AA A .	0.10
BANK OF MONTREAL 1.350% Due 08-28-18 TORONTO-DOMINION BANK			10,000,000	100.00	9,999,600.00	99.53	9,952,510.00	0.00	9,952,510.00	A+	0.20
1.450% Due 09-06-18 CHEVRON CORP			15,000,000 10,000,000	99.98 100.00	14,997,300.00 10,000,000.00	99.89 100.37	14,984,085.00 10,037,460.00	103,916.67 50,716.67	15,088,001.67 10,088,176.67	AA- AA-	0.30 0.20
1.790% Due 11-16-18 WELLS FARGO BANK NA			20,000,000	99.92	19,983,400.00	100.37	20,064,520.00	90,000.00	20,154,520.00	AA-	0.20
1.800% Due 11-28-18 EXXON MOBIL CORPORATION			15,000,000	100.00	15,000,000.00	100.32	15,073,500.00	123,540.42	15,197,040.42	AA-	0.41
1.819% Due 03-15-19 3M COMPANY			15,000,000	99.43	14,915,100.00	100.55	15,082,620.00	49,427.08	15,132,047.08	AA-	0.31
1.625% Due 06-15-19 WALT DISNEY COMPANY/THE			5,000,000	99.66	4,983,200.00	98.38	4,918,960.00	5,590.28	4,924,550.28	A	0.10
0.875% Due 07-12-19											

SAN MATEO COUNTY TREASURER'S OFFICE PORTFOLIO APPRAISAL

ORTFOLIO APPRAISAL

SAN MATEO COUNTY POOL

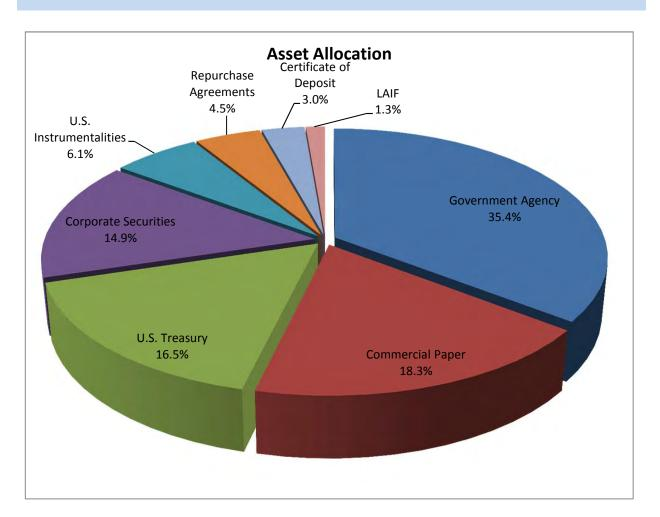
February 28, 2017

	Call	Call							Market Value		
0	Date	Price		Unit	Total	Market	Market	Accrued	+		Pct
Security	One	One	Quantity	Cost	Cost	Price	Value	Interest	Accrued Interest	S&P	Assets
BANK OF MONTREAL 1.500% Due 07-18-19			10,000,000	99.90	9,990,400.00	99.10	9,910,190.00	16,666.67	9,926,856.67	A+	0.20
US BANK NA			10,000,000	99.91	9,991,000.00	100.69	10,068,670.00	70,833.33	10,139,503.33	AA-	0.20
2.125% Due 10-28-19 ROYAL BANK OF CANADA 2.150% Due 03-06-20			15,000,000	99.90	14,985,150.00	100.17	15,025,470.00	154,083.33	15,179,553.33	AA-	0.31
TORONTO-DOMINION BANK 2.125% Due 04-07-21			10,000,000	99.83	9,983,000.00	98.99	9,899,050.00	83,229.17	9,982,279.17	AA-	0.20
			387,070,000		386,984,521.42		387,086,774.06	1,735,866.18	388,822,640.25		7.87
TOTAL PORTFOLIO		4	4,935,183,000	4	,927,013,919.77		4,919,727,968.16	7,883,061.10	4,927,611,029.26		100.00

** TOTAL COST DOES NOT REFLECT AMORTIZATIONS OR ACCRETIONS BUT INCLUDES PURCHASED ACCRUED INTEREST. MARKET PRICES ARE DOWNLOADED THROUGH (IDC) INTERACTIVE DATA CORP.

San Mateo County Treasurer - Asset Allocation

as of February 28, 2017



Sector:

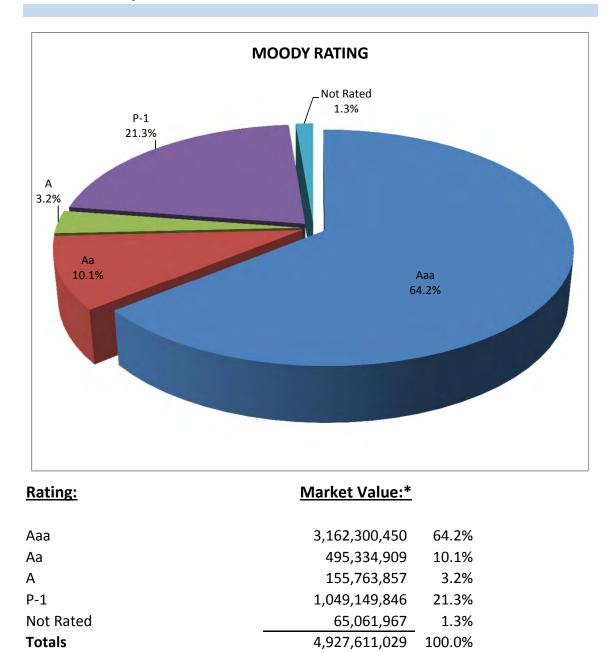
Market Value:*

Government Agency	1,745,214,485	35.4%
Commercial Paper	903,701,495	18.3%
U.S. Treasury	813,196,590	16.5%
Corporate Securities	733,543,652	14.9%
U.S. Instrumentalities	298,194,489	6.1%
Repurchase Agreements	223,250,000	4.5%
Certificate of Deposit	145,448,351	3.0%
LAIF	65,061,967	1.3%
Totals	4,927,611,029	100.0%

*Market Values listed include accrued interest for the reported period.

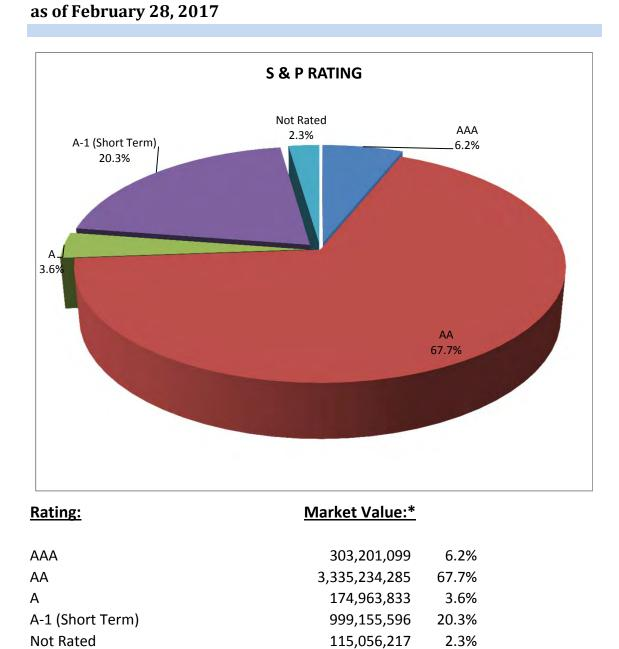
San Mateo County Treasurer - Credit Quality

as of February 28, 2017



*Market Values listed include accrued interest for the reported period.

San Mateo County Treasurer - Credit Quality



4,927,611,029

100.0%

*Market Values listed include accrued interest for the reported period.

Totals

DIVERSIFICATION REPORT

Portf. Par Value

4,935,183,000.00

February 28, 2017	CORP. BOND-fltr	CORPORATE BD	COMM. PAPER	CERTF. DEPOSIT	TOTAL	% to Portf.
Apple Inc.	30,000,000	16,275,000			46,275,000	0.94%
Bank of Montreal	31,200,000	35,000,000	30,600,000		96,800,000	1.96%
Bank of New York	5,000,000		75,000,000		80,000,000	1.62%
Bank of Nova Scotia	25,000,000	1,200,000		25,000,000	51,200,000	1.04%
Bank Tokyo-MIT UFJ NY			140,000,000		140,000,000	2.84%
Berkshire Hathaway	20,000,000	28,000,000			48,000,000	0.97%
Canadian Imperial Holding			50,000,000		50,000,000	1.01%
Chevron Corp.	15,000,000	60,000,000			75,000,000	1.52%
Cisco Systems Inc	10,000,000				10,000,000	0.20%
Eli Lilly & Co.		5,000,000			5,000,000	0.10%
Exxon Mobil	25,000,000	52,000,000	100,000,000		177,000,000	3.59%
General Electric	3,000,000	10,000,000	85,000,000		98,000,000	1.99%
Home Depot Inc.	5,000,000				5,000,000	0.10%
IBM Corp.	10,000,000	5,000,000			15,000,000	0.30%
Landesbk Baden-Wurtt NY			50,000,000		50,000,000	1.01%
3M Company		24,595,000			24,595,000	0.50%
Merck & Co. Inc.	10,000,000				10,000,000	0.20%
Microsoft Corp.		5,000,000			5,000,000	0.10%
NATIXIS NY BRANCH			140,000,000		140,000,000	2.84%
Oracle Corp.	25,000,000				25,000,000	0.51%
PNC Bank	5,000,000				5,000,000	0.10%
Cooperatieve RaboBank UA			25,000,000		25,000,000	0.51%
Royal Bank of Canada	10,000,000	15,000,000			25,000,000	0.51%
Svenska Handelsbanken AB	10,000,000				10,000,000	0.20%
Swedbank			150,000,000		150,000,000	3.04%
Toronto Dominion Bank	10,000,000	25,000,000		50,000,000	85,000,000	1.72%
Toyota Motor Credit	15,000,000	30,000,000	60,000,000		105,000,000	2.13%
US Bank of Cincinnati	12,000,000	10,000,000			22,000,000	0.45%
USB FLOAT	22,200,000				22,200,000	0.45%
Walt Disney	45 000 000	20,000,000		70 000 000	20,000,000	0.41%
Wells Fargo	45,000,000	45,000,000		70,000,000	160,000,000	3.24%
	343,400,000	387,070,000	905,600,000	145,000,000	1,781,070,000	36.09%

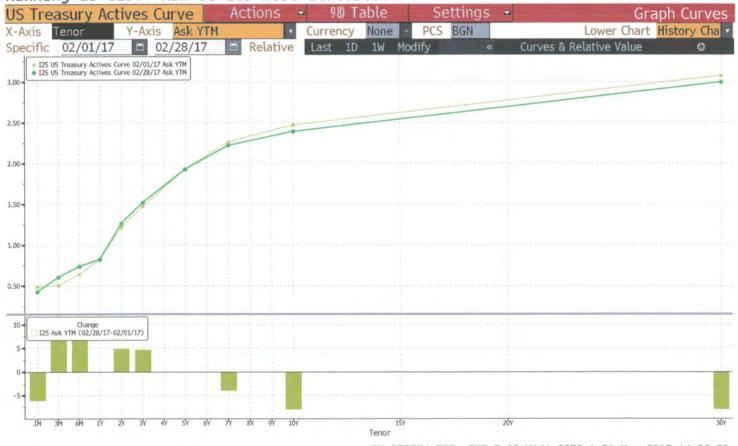
(IN 000'S)

2047

ROLLING YEAR PROJECTED CASH FLOW

	2017										2018			
	MARCH	APRIL	MAY	JUNE	JULY	AUGUST	SEPTEMBER	OCTOBER	NOVEMBER	DECEMBER	JANUARY	FEBRUARY	JUNE	TOTAL
CASH IN:														
Taxes: Secured	\$127,940.6	\$209,919.1	\$1,583.5	\$3,852.6	\$324.7	\$0.0	\$0.0	\$29,181.7	\$246,900.6	\$335,697.2	\$42,283.5	\$41,062.2	\$3,852.6	\$1,042,598.3
Unsecured Supplemental	\$0.0 \$369.7	\$0.0 \$53.0	\$0.0 \$47.3	\$13.1 \$0.0	\$1,719.9 \$69.8	\$7,001.5 \$0.0	\$1,812.9 \$176.1	\$0.0 \$57.6	\$308.4 \$266.5	\$2,502.9 \$485.6	\$3.0 \$0.0	\$0.0 \$0.0	\$13.1 \$0.0	\$13,374.8 \$1,525.0
Mixed	\$84,547.2	\$307,914.3	\$9,044.7	\$11,197.4	\$20,816.6	\$48,890.2	\$20,349.6	\$54,809.7	\$104,783.4	\$321,250.6	\$27,769.0	\$37,591.7	\$11,197.4	\$1,060,161.8
Automatics	\$35,549.0	\$28,055.5	\$38,829.3	\$45,236.6	\$36,911.8	\$34,198.4	\$47,625.1	\$61,799.6	\$32,408.3	\$35,910.4	\$34,978.5	\$40,618.1	\$45,236.6	\$517,357.4
Automatics - Schools Appt	\$24,880.5	\$10,926.4	\$9,389.1	\$14,630.8	\$873.2	\$9,987.2	\$15,032.3	\$26,173.4	\$17,791.8	\$29,912.2	\$22,084.5	\$16,271.4	\$14,630.8	\$212,583.6
Unscheduled Sub. (Lockbox)	\$40,675.8	\$28,601.4	\$21,309.2	\$31,705.9	\$20,695.1	\$20,457.5	\$87,813.1	\$20,074.9	\$22,257.9	\$26,885.4	\$26,963.9	\$21,153.5	\$31,705.9	\$400,299.5
Treasurer's Deposit	\$59,712.5	\$64,151.9	\$74,863.6	\$105,936.3	\$56,230.9	\$67,681.3	\$57,891.0	\$71,470.5	\$89,104.5	\$93,557.7	\$61,652.7	\$56,238.4	\$105,936.3	\$964,427.6
Hospitals (Treasurer's Office)	\$18,823.3	\$10,847.2	\$15,147.2	\$29,839.7	\$16,802.7	\$24,012.1	\$13,379.8	\$56,729.2	\$15,393.3	\$10,331.2	\$15,313.0	\$10,066.9	\$29,839.7	\$266,525.3
Revenue Services	\$785.8	\$413.3	\$370.1	\$764.9	\$745.3	\$752.0	\$334.4	\$296.3	\$914.0	\$1,557.3	\$1,708.7	\$642.3	\$764.9	\$10,049.3
Retirement Deposit	\$0.0	\$0.0	\$0.0	\$0.0	\$0.1	\$0.0	\$0.0	\$0.0	\$0.0	\$0.0	\$0.0	\$0.0	\$0.0	\$0.1
Housing Authority	\$3,987.3	\$3,119.5	\$6,384.0	\$5,387.4	\$4,778.1	\$3,624.0	\$3,500.7	\$2,435.6	\$2,563.7	\$3,441.9	\$2,934.3	\$4,478.9	\$5,387.4	\$52,022.8
TRAN/OTHER Deposits-county	\$250.4	\$6,192.5	\$0.0	\$0.0	\$0.0	\$241.3	\$1,868.7	\$0.0	\$759.8	\$624.5	\$0.0	\$0.0	\$0.0	\$9,937.2
TRAN/OTHER Deposits-schools	\$724.4	\$3,207.9	\$4,339.9	\$3,949.2	\$0.0	\$7,365.0	\$0.0	\$4,158.7	\$1,125.1	\$1,013.6	\$6,253.7	\$5,917.7	\$3,949.2	\$42,004.4
Bond/BANS Proceeds	\$0.0	\$205.0	\$0.0	\$0.0	\$860.9	\$1,207.7	\$0.0	\$0.0	\$0.0	\$191.7	\$0.0	\$0.0	\$0.0	\$2,465.3
Coupon Interest	\$2,403.8	\$2,844.5	\$2,106.6	\$2,351.6	\$1,136.5	\$813.5	\$1,911.9	\$2,637.3	\$1,636.3	\$1,867.4	\$803.3	\$1,691.5	\$2,351.6	\$24,555.8
LAIF WITHDRAWAL														\$0.0
TOTAL CASH IN:	\$400,650.3	<u>\$676,451.5</u>	<u>\$183,414.5</u>	<u>\$254,865.5</u>	<u>\$161,965.6</u>	\$226,231.7	<u>\$251,695.6</u>	\$329,824.5	<u>\$536,213.6</u>	<u>\$865,229.6</u>	<u>\$242,748.1</u>	<u>\$235,732.6</u>	<u>\$254,865.5</u>	\$4,619,888.7
CASH OUT:														
Tax Apportionments: checks	(\$3,704.7)	(\$106,229.5)	(\$341.0)	(\$24,688.7)	(\$4,795.9)	\$0.0	\$0.0	(\$122.7)	(\$22,783.8)	(\$141,585.6)	(\$46,439.2)	(\$20,891.3)	(\$24,688.7)	(\$396,271.1)
Outside Withdrawals	\$0.0	\$0.0	(\$14,166.7)	\$0.0	\$0.0	\$0.0	\$0.0	(\$34,421.9)	\$0.0	\$0.0	\$0.0	(\$24,593.9)	\$0.0	(\$73,182.5
Returned Checks/Miscellaneous	(\$60.2)	(\$912.3)	(\$480.9)	(\$35.4)	(\$53.3)	(\$3.6)	(\$14.2)	(\$12.0)	(\$14.8)	(\$4.6)	(\$84.7)	(\$10.0)	(\$35.4)	(\$1,721.4
TRAN/Other Payments - County	(\$208.7)	(\$9,953.3)	(\$49,808.2)	(\$18,636.0)	(\$18,935.8)	(\$392.8)	(\$208.7)	(\$19,670.3)	(\$208.7)	(\$208.7)	(\$208.7)	(\$855.5)	(\$18,636.0)	(\$137,931.6
TRAN/Other Payments - Schools	(\$3,543.4)	(\$2.0)	(\$1,115.6)	(\$61,272.3)	(\$14,684.7)	(\$121.8)	\$0.0	(\$705.6)	\$0.0	(\$1,087.3)	(\$7,190.2)	(\$1.0)	(\$61,272.3)	(\$150,996.3
GO Bond/BANS Payments	(\$22,221.1)	(\$2,648.5)	\$0.0	(\$28,304.2)	(\$35,855.8)	(\$67,746.3)	(\$75,723.5)	(\$4,992.8)	\$0.0	\$0.0	(\$13,616.3)	(\$16,852.3)	\$0.0	(\$267,960.8
Housing Authority	(\$4,924.6)	(\$3,125.4)	(\$5,313.3)	(\$5,641.7)	(\$3,979.8)	(\$3,697.9)	(\$3,170.7)	(\$3,067.8)	(\$2,412.8)	(\$3,596.6)	(\$2,979.0)	(\$3,141.1)	(\$5,641.7)	(\$50,692.4
Payroll - County	(\$37,737.8)	(\$59,272.5)	(\$47,310.1)	(\$44,360.4)	(\$38,490.1)	(\$37,934.5)	(\$34,972.8)	(\$49,490.2)	(\$42,040.7)	(\$36,803.2)	(\$37,847.1)	(\$40,223.8)	(\$44,360.4)	(\$550,843.6
Schools	(\$59,080.3)	(\$66,539.4)	(\$67,259.2)	(\$74,405.1)	(\$39,292.9)	(\$39,603.0)	(\$49,270.3)	(\$68,450.0)	(\$73,029.2)	(\$61,685.4)	(\$43,764.9)	(\$61,834.6)	(\$74,405.1)	(\$778,619.4
Retirement	(\$13,462.3)	(\$15,433.0)	(\$15,517.4)	(\$14,300.6)	(\$64,145.9)	(\$14,255.5)	(\$13,359.4)	(\$15,367.4)	(\$13,255.8)	(\$13,244.0)	(\$13,640.2)	(\$14,304.0)	(\$14,300.6)	(\$234,586.1
School Vendors	(\$61,227.4)	(\$63,668.1)	(\$61,501.3)	(\$86,208.1)	(\$63,130.3)	(\$53,570.9)	(\$51,410.5)	(\$74,224.6)	(\$51,665.7)	(\$54,715.5)	(\$42,624.1)	(\$53,308.2)	(\$86,208.1)	(\$803,462.8
Controllers EDP	(\$69,510.7)	(\$54,027.4)	(\$80,073.4)	(\$65,661.3)	(\$83,002.7)	(\$42,207.2)	(\$51,492.8)	(\$65,403.5)	(\$50,168.2)	(\$66,792.3)	(\$61,486.0)	(\$58,170.5)	(\$65,661.3)	(\$813,657.3
SMCCCD	(\$15,444.7)	(\$14,949.1)	(\$14,345.8)	(\$12,979.0)	(\$15,498.1)	(\$14,405.4)	(\$14,978.9)	(\$16,350.1)	(\$15,435.7)	(\$17,521.3)	(\$6,543.9)	(\$14,115.0)	(\$12,979.0)	(\$185,546.0
LAIF DEPOSIT														\$0.0
Other ARS Debits	(\$19,279.3)	(\$15,054.9)	(\$16,487.8)	(\$25,132.6)	(\$21,245.7)	(\$20,851.2)	(\$15,632.0)	(\$14,112.1)	(\$13,595.2)	(\$23,094.6)	(\$16,821.9)	(\$13,350.3)	(\$25,132.6)	(\$239,790.2
TOTAL CASH OUT:	(\$310,405.2)	(\$411,815.4)	(\$373,720.7)	(\$461,625.5)	(\$403,111.0)	(\$294,790.1)	(\$310,233.8)	(\$366,391.0)	(\$284,610.6)	(\$420,339.1)	(\$293,246.2)	(\$321,651.5)	(\$433,321.2)	(\$4,685,261.4
	00.045.4	264 020 4	(100 200 0)	(206 700 0)	(044 445 0)	(60 550 1)	(50,500,0)	(20 500 5)	254 000 0	444.000 5	(50,400,4)	(95.040.0)	(178,455.7)	105 070 0
	90,245.1	264,636.1	(190,306.2)	(206,760.0)	(241,145.3)	(68,558.4)	(58,538.2)	(36,566.5)	251,603.0	444,890.5	(50,498.1)	(85,918.9)	,	(65,372.8
**MATURING SECURITIES ** Excludes any overnight investment	\$538,114.0	\$205,000.0	\$650,252.0	\$543,662.0	\$422,400.0	\$25,000.0	\$155,500.0	\$107,000.0	\$45,000.0	\$85,000.0	\$37,000.0	\$30,000.0	\$147,000.0	\$2,990,928.0
Possible Calls	\$75,000.0	\$80,000.0	\$30,000.0	\$0.0	\$16,305.0	\$0.0	\$0.0	\$10,000.0	\$0.0	\$0.0	\$10,000.0	\$25,000.0	\$0.0	\$246,305.0

MONTHLY YIELD CURVE February 2017 Page 1 of 2



Running as C15. Run GC for more features.

SN 356774 EST GMT-5:00 H141-2878-1 01-Mar-2017 14:06:28

 Australia 61 2 9777 8600
 Brazil 5511 2395 9000
 Europe
 44 20 7330
 7500 Germany
 49 69 9204
 1210 Hong Kong 852 2977 6000

 Japan 81 3 3201 8900
 Singapore 65 6212 1000
 U.S. 1 212 318 2000
 Copyright 2017 Bloomberg Finance L.P.

MONTHLY YIELD CURVE

February 2017 Page 2 of 2

Running as	s C15.	Run	GC	for	more	features.
------------	--------	-----	----	-----	------	-----------

	I25 Ask YTM US Treasury Actives C	urve	I25 Ask YTM US Treasury Actives Cu	rve	I25 Ask YTM (Change)	
02/28/17			02/01/17		02/28/17-02/01/17	
Tenor Descript		Yield Descript		Yield	Yiel	
) 1M GBM Gov	/t	0.426 Same		0.487	-6	
) 3M GB3 Gov	t	0.604 Same		0.503	10	
) 6M GB6 Gov	t	0.738 Same		0.641	9	
1Y GB1 Gov	t	0.821 Same		0.821	0	
) 2Y GT2 Gov	t	1.260 Same		1.212	4	
) 3Y GT3 Gov	t	1.518 Same		1.473	4.	
) 5Y GT5 Gov	t	1.929 Same		1.929	0.	
) 7Y GT7 Gov	t	2.222 Same		2.262	-4	
) 10Y GT10 Go	vt	2.390 Same		2,470	-8.	
) 30Y GT30 Go	vt	2.995 Same		3.075	-8.	

SN 356774 EST GMT-5:00 H141-2878-1 01-Mar-2017 14:06:39

Australia 61 2 9777 8600 Brazil 5511 2395 9000 Europe 44 20 7330 7500 Germany 49 69 9204 1210 Hong Kong 852 2977 6000 Japan 81 3 3201 8900 Singapore 65 6212 1000 U.S. 1 212 318 2000 Copyright 2017 Bloomberg Finance L.P.