

Sandie Arnott

TREASURER - TAX COLLECTOR

TREASURER - TAX COLLECTOR - REVENUE SERVICES

Charles M. TovsteinCHIEF INVESTMENT OFFICER

Robin N. ElliottASSISTANT TAX COLLECTOR

DATE: February 7, 2018

TO: San Mateo County Pool Participants

FROM: Sandie Arnott, Treasurer-Tax Collector

SUBJECT: January – Monthly Investment Report

Gross earnings for the month ending January 31, 2018 were 1.400%. The current average maturity of the portfolio is .97 years with an average duration of 0.92 years. The current par value of the pool is 5.106 billion. The largest non-government aggregate position is currently Bank of Tokyo-Mitsubishi UFJ New York at 3.06%. The portfolio continues to hold no derivative products.

The San Mateo County Pool complies with Government Code Section 53646, which requires the ability to meet its expenditure requirements for the next six months.

I certify, and our investment advisor, PFM Asset Management, confirms these reports are in compliance with the investment policy dated Calendar Year 2017. Please visit our website if you wish to review PFM's monthly compliance report: http://www.sanmateocountytreasurer.org/PFMReports.html

If you have any questions regarding any of these reports, please call Charles Tovstein at (650) 363-4228 or me at (650) 363 – 4470.

Best regards,

Sandie Arnott

Treasurer-Tax Collector

SAN MATEO COUNTY PORTFOLIO

January 31, 2018

Table of Contents

Month End Pool Earnings Report	3
Total Return	4
SMC Pool vs. LAIF	5
Realized Gains and Losses	6
Fixed Income Distribution	7-8
Portfolio Appraisal	9-30
Asset Allocation Graph	31
Credit Quality Graph - Moody's Rating	32
Credit Quality Graph - S&P Rating	33
Diversification Report	34
12 Month Cash-Flow Projection	35
Historical Yield Curves	36-37

COUNTY OF SAN MATEO ESTIMATED SUMMARY OF POOL EARNINGS JANUARY 2018

	Par Value	Gross <u>Earnings</u>
Fig. 11.		
Fixed Income Securities Maturing > 1 year	EE0 000 000	¢677 244 E0
U S Treasury Notes U.S. Instrumentalities	550,000,000	\$677,344.59 \$05,534.05
Federal Agencies	79,500,000 411,305,000	\$95,531.95 412,324.33
Corporate Notes	125,000,000	189,143.68
Floating Rate Securities	204,200,000	244,278.88
ribating Nate Securities	1,370,005,000	\$1,618,623.43
Short Term Securities Maturing < 1 year	700 000 000	740.040.00
U S Treasury Notes	700,000,000	719,010.82
U.S, Instrumentalities	190,000,000	186,332.05
Federal Agencies	668,938,000	577,551.78
Corporate Notes	200,000,000	238,175.65
Floating Rate Securities LAIF	120,000,000	127,892.08
	65,000,000	74,527.40
Commercial Paper	1,085,600,000	1,180,539.15
Certificate of Deposit	235,000,000	308,258.90
U S Treasury Bills	275,000,000	278,031.27
Repurchase Agreements	196,750,000 3,736,288,000	7,323.47 \$3,697,642.57
Total Accrued Interest	5,106,293,000	\$5,316,266.00
Realized Gain/Loss & Interest Received		
U S Treasury Notes		\$27,921.23
U.S, Instrumentalities		\$24,893.15
Federal Agencies		166,220.95
Corporate Notes		5,852.14
Floating Rate Securities		214,441.15
LAIF		9,012.53
Commercial Paper		239,881.39
Repurchase Agreements		246,258.06
Total Realized Income		\$934,480.60
TOTAL DOLLAR EARNINGS		\$6,250,746.60
AVERAGE BALANCE		\$5,255,170,468.22
GROSS EARNINGS RATE / GROSS DOLLAR EARNINGS ADMINISTRATION FEES	1.400%	\$6,250,746.60 (\$468,646.02)
NET EARNINGS RATE / NET DOLLAR EARNINGS	1.295%	\$5,782,100.58
		•

MERRILL LYNCH TAXABLE BOND INDEX vs. SAN MATEO COUNTY POOL

CHARACTERISTICS

<u>INDEX</u>	1/31/18	<u>POOL</u>
2.26	AVERAGE MATURITY (yrs)	0.97
2.15	DURATION (yrs)	0.92
1.94	YIELD TO MATURITY (%)	1.68

TIME WEIGHTED/TOTAL RETURN

-0.398	1 MONTH (%)	1.391
-0.552	3 MONTHS (%)	0.495
-0.476	6 MONTHS (`%)	0.286
0.443	1 YEAR (%)	0.198

SYNTHETIC BENCHMARK

ALLOCATION OF INDEX

30%	0-1 year U.S. Government
20%	1-2.99 year U.S. Government
20%	3-5 year U.S. Government
10%	1-10 year U.S. Government
20%	1-5 year Corporate Bonds

^{***} THE MEASURE THAT CAN BE USED TO ASSESS THE PERFORMANCE OF A PORTFOLIO OVER SOME INVESTMENT HORIZON IS THE TOTAL RETURN. TOTAL RETURN IS THE SUM OF PRINCIPAL AND INTEREST PAYMENTS AS WELL AS ANY REINVESTMENT INCOME RECEIVED OVER A HOLDING PERIOD PLUS ANY CAPITAL GAIN OR LOSS.

SAN MATEO COUNTY INVESTMENT POOL vs LOCAL AGENCY INVESTMENT FUND

EARNINGS RATES ending 1/31/18

POOL		LAIF
1.400%	1 MONTH	1.350%
1.341%	3 MONTHS	1.252%
1.337%	6 MONTHS	1.182%
1.254%	1 YEAR	1.046%

SAN MATEO COUNTY TREASURER'S OFFICE REALIZED GAINS AND LOSSES - SETTLED TRADES SAN MATEO COUNTY POOL

From 01-01-18 Through 01-31-18

						Gain O	r Loss
Open Date	Close Date	Quantity	Security	Cost Basis	Proceeds	Short Term	Long Term
TOTAL GAIN	NS					0.00	69,800.00
TOTAL LOSS	SES					0.00	0.00
				143,587,863.51	143,657,663.51	0.00	69,800.00
TOTAL REAL	LIZED GAIN	/LOSS	69 800 00				

**THESE ARE GROSS PRINCIPAL FIGURES ONLY. THEY DO NOT REFLECT ANY AMORTIZATIONS OR ACCRETIONS. THE COST BASIS DOES NOT REFLECT ANY PURCHASED ACCRUED INTEREST.

SAN MATEO COUNTY TREASURER'S OFFICE FIXED INCOME DISTRIBUTION - SETTLED TRADES $SAN\ MATEO\ COUNTY\ POOL$

January 31, 2018

Summary Information

То	tals	Weighted Averag	ges
Par Value	5,106,293,000	Average YTM	1.68
Market Value	5,080,447,644.20	Average Maturity (yrs)	0.97
Total Cost	5,092,849,624.13	Average Coupon (%)	0.87
Net Gain/Loss	-12,401,979.93	Average Duration	0.92
Annual Income	44,617,268.59	Average Moody Rating	Aa1/P-1
Accrued Interest	9,609,211.99	Average S&P Rating	AA/A-1
Number of Issues	224	-	

Distribution by Maturity

Maturity	Number	Mkt Value	% Bond Holdings	Average Y T M	Average <u>Coupon</u>	Average Duration
Under 1 Yr	148	3,733,339,636.60	73.5	1.5	0.612 %	0.2
1 Yr - 3 Yrs	56	677,476,637.17	13.3	2.1	1.615 %	1.8
3 Yrs - 5 Yrs	19	621,982,381.15	12.2	2.5	1.566 %	3.7
5 Yrs - 7 Yrs	1	47,648,989.29	0.9	2.6	1.625 %	5.3

Distribution by Coupon

			% Bond	Average	Average	Average
Coupon %	N <u>umber</u>	Mkt Value	Holdings	<u>Y T M</u>	Coupon	Duration
Under 1%	94	2,422,496,605.70	47.7	1.4	0.233 %	0.2
1% - 3%	130	2,657,951,038.50	52.3	1.9	1.454 %	1.6

Distribution by Duration

	Number	Mkt Value	% Bond Holdings	Average Y T M	Average Coupon	Average Duration
Under 1 Yr	148	3,733,339,636.60	73.5	1.5	0.612 %	0.2
1 Yr - 3 Yrs	59	726,821,309.94	14.3	2.1	1.634 %	1.9
3 Yrs - 5 Yrs	16	572,637,708.37	11.3	2.4	1.537 %	3.8
5 Yrs - 7 Yrs	1	47,648,989.29	0.9	2.6	1.625 %	5.3

SAN MATEO COUNTY TREASURER'S OFFICE FIXED INCOME DISTRIBUTION - SETTLED TRADES $SAN\ MATEO\ COUNTY\ POOL$

January 31, 2018

Distribution by Moody Rating

Rating	Number	Mkt Value	% Bond Holdings	Average Y T M	Average Coupon	Average Duration
Aaa	112	3,153,681,160.67	62.1	1.7	0.943 %	1.2
Aa1	4	60,164,189.23	1.2	1.4	1.398 %	0.7
Aa2	16	188,390,327.17	3.7	1.9	1.721 %	1.0
Aa3	2	24,859,669.72	0.5	2.3	1.675 %	1.5
A1	23	269,828,878.60	5.3	1.8	1.796 %	1.6
A2	3	20,137,030.72	0.4	2.0	1.712 %	2.3
P-1	63	1,298,353,454.76	25.6	1.5	0.318 %	0.2
Not Rated	1	65,032,933.33	1.3	1.1	1.140 %	0.0

Distribution by S&P Rating

			% Bond	Average	Average	Average
Rating	Number	Mkt Value	Holdings	Y T M	Coupon	Duration
AAA	16	285,096,482.14	5.6	1.7	0.636 %	1.0
AA+	97	2,868,982,682.39	56.5	1.7	0.997 %	1.2
AA	6	58,154,867.09	1.1	1.8	1.591 %	0.7
AA-	21	250,372,261.67	4.9	1.9	1.791 %	1.3
A+	16	189,388,571.01	3.7	1.9	1.710 %	1.7
A	2	15,303,041.80	0.3	1.8	2.290 %	3.3
A-1+	29	647,887,665.00	12.8	1.5	0.296 %	0.2
A-1	36	700,229,139.76	13.8	1.6	0.316 %	0.2
Not Rated	1	65,032,933.33	1.3	1.1	1.140 %	0.0

PORTFOLIO APPRAISAL SAN MATEO COUNTY POOL

Security	Call Date One	Call Price One	Quantity	Unit Cost	Total Cost	Market Price	Market Value	Accrued Interest	Market Value + Accrued Interest	S&P	Pct Assets
CERTIFICATE OF DEPOSIT											
WELLS FARGO BANK NA			25,000,000	100.00.2	5,000,000.00	100.00	25,000,000.00	225,000.00	25,225,000.00	A-1+	0.49
1.350% Due 03-05-18			20,000,000	100.00 2	.0,000,000.00	7 100.00	20,000,000.00	220,000.00	20,220,000.00	/	0.40
WELLS FARGO BANK NA-FLT			10,000,000	100.00 1	0,000,000.00	100.00	10,000,000.00	11,194.44	10,011,194.44	A-1	0.20
1.550% Due 03-05-18					, ,		, ,	•	, ,		
TORONTO-DOMINION BANK			25,000,000	100.00 2	5,000,000.00	100.00	25,000,000.00	85,166.67	25,085,166.67	A-1+	0.49
1.460% Due 03-14-18											
BANK OF MONTREAL CHICAGO			25,000,000	100.00 2	5,000,000.00	100.00	25,000,000.00	78,604.17	25,078,604.17	A-1	0.49
1.470% Due 03-15-18 TORONTO-DOMINION BANK			05 000 000	400.00.0	F 000 000 00	100.00	05 000 000 00	405 445 00	05 405 445 00	۸	0.40
1.470% Due 03-21-18			25,000,000	100.00 2	5,000,000.00	100.00	25,000,000.00	105,145.83	25,105,145.83	A-1+	0.49
TORONTO DOMINION BANK NY			25,000,000	100.00.2	5,000,000.00	100.00	25,000,000.00	121,062.50	25,121,062.50	A-1+	0.49
1.490% Due 04-06-18			20,000,000	100.00 2	.0,000,000.00	7 100.00	20,000,000.00	121,002.00	20,121,002.00	,,,,,	0.10
BANK OF MONTREAL CHICAGO			25,000,000	100.00 2	5,000,000.00	100.00	25,000,000.00	55,812.50	25,055,812.50	A-1	0.49
1.710% Due 05-14-18											
WELLS FARGO & COMPANY			15,000,000	100.00 1	5,000,000.00	100.00	15,000,000.00	48,133.33	15,048,133.33	A-1+	0.30
1.520% Due 05-15-18							.=				
TORONTO-DOMINION BANK			15,000,000	100.00 1	5,000,000.00	100.00	15,000,000.00	43,466.67	15,043,466.67	A-1+	0.30
1.630% Due 05-23-18 WELLS FARGO BANK NA-FLT			10,000,000	100.00.1	0,000,000.00	100.00	10,000,000.00	1,341.67	10,001,341.67	A-1	0.20
1.610% Due 05-30-18			10,000,000	100.00 1	0,000,000.00	100.00	10,000,000.00	1,341.07	10,001,341.07	A-1	0.20
WELLS FARGO BANK NA-FLT			10,000,000	100.00 1	0,000,000.00	100.00	10,000,000.00	1,341.67	10,001,341.67	A-1	0.20
1.610% Due 05-30-18			, ,		,,,,,,,,,,,,,,,,,,,,,,,,,,,,,,,,,,,,,,,		, ,	,,,,,,,,,,,,,,,,,,,,,,,,,,,,,,,,,,,,,,,	, ,		
BANK OF MONTREAL CHICAGO			25,000,000	100.00 2	5,000,000.00	100.00	25,000,000.00	57,770.83	25,057,770.83	A-1	0.49
1.770% Due 06-08-18											
WELLS FARGO BANK NA-FLT			15,000,000	100.00 1	5,000,000.00	100.00	15,000,000.00	105,300.00	15,105,300.00	A-1	0.30
1.755% Due 09-07-18			45 000 000	400.00.4	5 000 000 0	. 400.00	45 000 000 00	044.40	45 000 044 40	۸.4	0.00
WELLS FARGO BANK NA-FLT 1.547% Due 09-28-18			15,000,000	100.00 1	5,000,000.00	100.00	15,000,000.00	644.48	15,000,644.48	A-1	0.30
1.547 % Due 09-26-16			265.000.000	00	5.000.000.00	_	265.000.000.00	939.984.76	265.939.984.76		5.23
			265,000,000	20	5,000,000.00)	265,000,000.00	939,984.76	265,939,984.76		5.23
COMMERCIAL PAPER											
GE CAPITAL TREASURY LLC			25,000,000	99.34 2	4,834,083.33	3 100.00	24,999,075.00	0.00	24,999,075.00	A-1+	0.49
0.000% Due 02-01-18			-,,-		, - ,		,,-		, ,		
SWEDBANK			20,000,000	99.54 1	9,908,666.67	99.97	19,993,160.00	0.00	19,993,160.00	A-1+	0.39
0.000% Due 02-09-18											
BANK TOKYO-MITSUBISHI			6,000,000	99.50	5,970,100.00	99.95	5,997,012.00	0.00	5,997,012.00	A-1	0.12
0.000% Due 02-13-18											

PORTFOLIO APPRAISAL SAN MATEO COUNTY POOL

Security	Call Date One	Call Price One	Quantity	Unit Cost	Total Cost	Market Price	Market Value	Accrued Interest	Market Value + Accrued Interest	S&P	Pct Assets
SWEDBANK			5,000,000	99.65	4,982,305.56	99.95	4,997,470.00	0.00	4,997,470.00	A-1+	0.10
0.000% Due 02-13-18 BANK TOKYO-MIT UFJ NY			25,000,000	99.87	24,966,631.94	99.93	24,982,775.00	0.00	24,982,775.00	A-1	0.49
0.000% Due 02-16-18 CANADIAN IMPERIAL HLDING 0.000% Due 02-16-18			15,000,000	99.46	14,918,750.00	99.94	14,991,660.00	0.00	14,991,660.00	A-1	0.30
GE CAPITAL TREASURY LLC 0.000% Due 02-20-18			25,000,000	99.46	24,865,250.00	99.92	24,980,917.50	0.00	24,980,917.50	A-1+	0.49
0.000% Due 02-20-18 SWEDBANK 0.000% Due 02-20-18			25,000,000	99.47	24,868,722.22	99.92	24,981,100.00	0.00	24,981,100.00	A-1+	0.49
0.000% Due 02-20-18 NATIXIS NY BRANCH 0.000% Due 02-21-18			11,000,000	99.42	10,936,062.50	99.92	10,991,343.00	0.00	10,991,343.00	A-1	0.22
CANADIAN IMPERIAL HLDING 0.000% Due 02-23-18			20,000,000	99.45	19,889,166.67	99.91	19,983,000.00	0.00	19,983,000.00	A-1	0.39
BANK OF NEW YORK MELLON 0.000% Due 02-28-18			25,000,000	99.63	24,907,013.89	99.90	24,974,725.00	0.00	24,974,725.00	A-1+	0.49
EXXON MOBIL CORP 0.000% Due 03-01-18			20,000,000	99.61	19,922,844.44	99.92	19,984,360.00	0.00	19,984,360.00	A-1+	0.39
0.000% Due 03-01-16 NATIXIS NY BRANCH 0.000% Due 03-01-18			15,000,000	99.81	14,971,333.33	99.87	14,980,665.00	0.00	14,980,665.00	A-1	0.30
BANK TOKYO-MIT UFJ NY 0.000% Due 03-02-18			15,000,000	98.95	14,841,962.50	99.88	14,982,375.00	0.00	14,982,375.00	A-1	0.30
BANK OF NEW YORK MELLON 0.000% Due 03-05-18			3,500,000	99.64	3,487,525.42	99.87	3,495,478.00	0.00	3,495,478.00	A-1+	0.07
EXXON MOBIL CORP 0.000% Due 03-05-18			25,000,000	99.64	24,911,166.67	99.89	24,971,825.00	0.00	24,971,825.00	A-1+	0.49
NATIXIS NY BRANCH 0.000% Due 03-06-18			20,000,000	99.43	19,885,155.56	99.87	19,974,320.00	0.00	19,974,320.00	A-1	0.39
BANK OF NEW YORK MELLON 0.000% Due 03-07-18			25,000,000	99.63	24,907,638.89	99.87	24,967,675.00	0.00	24,967,675.00	A-1+	0.49
BANK TOKYO-MITSUBISHI 0.000% Due 03-16-18			10,000,000	99.45	9,945,166.67	99.83	9,982,890.00	0.00	9,982,890.00	A-1	0.20
NATIXIS NY BRANCH 0.000% Due 03-16-18			20,000,000	99.40	19,880,877.78	99.83	19,965,280.00	0.00	19,965,280.00	A-1	0.39
SWEDBANK 0.000% Due 03-16-18			20,000,000	99.40	19,879,366.67	99.83	19,965,540.00	0.00	19,965,540.00	A-1+	0.39
BANK TOKYO-MIT UFJ NY 0.000% Due 03-19-18			10,000,000	99.51	9,950,522.22	99.81	9,980,940.00	0.00	9,980,940.00	A-1	0.20

PORTFOLIO APPRAISAL SAN MATEO COUNTY POOL

Security	Call Date One	Call Price One	Quantity	Unit Cost	Total Cost	Market Price	Market Value	Accrued Interest	Market Value + Accrued Interest	S&P	Pct Assets
SWEDBANK 0.000% Due 03-19-18			25,000,000	99.46 2	4,864,690.97	99.81	24,952,175.00	0.00	24,952,175.00	A-1+	0.49
BANK TOKYO-MIT UFJ NY			25,000,000	99.48 2	4,869,770.83	99.81	24,953,000.00	0.00	24,953,000.00	A-1	0.49
0.000% Due 03-20-18 BANK TOKYO-MIT UFJ NY			20,000,000	99.50 1	9,899,305.56	99.80	19,960,520.00	0.00	19,960,520.00	A-1	0.39
0.000% Due 03-21-18 SWEDBANK			20,000,000	99.49 1	9,897,800.00	99.80	19,959,440.00	0.00	19,959,440.00	A-1+	0.39
0.000% Due 03-22-18 NATIXIS NY BRANCH			20,000,000	99.56 1	9,911,200.00	99.79	19,958,060.00	0.00	19,958,060.00	A-1	0.39
0.000% Due 03-23-18 TOYOTA MOTOR CREDIT CORPORATION			20,000,000	99.42 1	9,883,333.33	99.79	19,958,000.00	0.00	19,958,000.00	A-1+	0.39
0.000% Due 03-26-18 TOYOTA MOTOR CREDIT CORPORATION			20,000,000	99.47 1	9,894,222.22	99.79	19,958,000.00	0.00	19,958,000.00	A-1+	0.39
0.000% Due 03-26-18 TOYOTA MOTOR CREDIT CORPORATION			20,000,000		9,855,805.56		19,942,000.00	0.00	19,942,000.00	A-1+	0.39
0.000% Due 04-13-18 BANK OF NEW YORK MELLON			6,100,000		6,075,837.22	99.67	6,079,778.50	0.00	6,079,778.50	A-1+	0.12
0.000% Due 04-18-18 GE CAPITAL TREASURY LLC			31,000,000		0,773,080.00		30,904,520.00	0.00	30,904,520.00	A-1+	0.61
0.000% Due 04-18-18 TOYOTA MOTOR CREDIT CORPORATION			25,000,000				24,919,800.00	0.00			0.49
0.000% Due 04-18-18					4,860,416.67	99.68	, ,		24,919,800.00	A-1+	
BANK OF NEW YORK MELLON 0.000% Due 04-24-18			40,000,000		9,829,333.33		39,852,440.00	0.00	39,852,440.00	A-1	0.79
BANK TOKYO-MITSUBISHI 0.000% Due 04-27-18			10,000,000		9,939,225.00		9,963,450.00	0.00	9,963,450.00	A-1	0.20
BANK OF NEW YORK MELLON 0.000% Due 05-03-18			25,000,000	99.55 2	4,886,562.50	99.58	24,894,575.00	0.00	24,894,575.00	A-1	0.49
TOYOTA MOTOR CREDIT CORP 0.000% Due 05-09-18			33,000,000	99.41 3	2,805,208.33	99.54	32,847,276.00	0.00	32,847,276.00	A-1+	0.65
RABOBANK USA FIN CORP 0.000% Due 05-11-18			25,000,000	99.40 2	4,850,000.00	99.56	24,888,900.00	0.00	24,888,900.00	A-1	0.49
SWEDBANK 0.000% Due 05-11-18			25,000,000	99.43 2	4,857,777.78	99.56	24,888,900.00	0.00	24,888,900.00	A-1+	0.49
CANADIAN IMPERIAL HLDING 0.000% Due 05-16-18			25,000,000	99.39 2	4,847,604.17	99.52	24,879,700.00	0.00	24,879,700.00	A-1	0.49
NATIXIS NY BRANCH 0.000% Due 05-18-18			20,000,000	99.44 1	9,888,000.00	99.50	19,900,140.00	0.00	19,900,140.00	A-1	0.39

PORTFOLIO APPRAISAL SAN MATEO COUNTY POOL

Security	Call Date One	Call Price One	Quantity	Unit Cost	Total Cost	Market Price	Market Value	Accrued Interest	Market Value + Accrued Interest	S&P	Pct Assets
BANK TOKYO-MITSUBISHI			20,000,000	99.39	19,878,066.67	99.45	19,890,860.00	0.00	19,890,860.00	A-1	0.39
0.000% Due 05-22-18 GE CAPITAL TREASURY LLC			25,000,000	00 21 7	24,802,104.25	99.49	24,873,650.00	0.00	24,873,650.00	A-1+	0.49
0.000% Due 05-24-18			, ,			33.43	, ,			A-1+	
RABOBANK USA FIN CORP 0.000% Due 05-24-18			25,000,000	99.34 2	24,835,555.56	99.50	24,874,450.00	0.00	24,874,450.00	A-1	0.49
RABOBANK NEDERLAND NY			25,000,000	99.29 2	24,823,347.22	99.50	24,874,925.00	0.00	24,874,925.00	A-1	0.49
0.000% Due 05-25-18 CANADIAN IMPERIAL HLDING			15,000,000	99.23	14,884,133.33	99.47	14,920,995.00	0.00	14,920,995.00	A-1	0.29
0.000% Due 05-31-18 TOYOTA MOTOR CREDIT CORPORATION			25,000,000	99.36 2	24,841,111.11	99.41	24,852,100.00	0.00	24,852,100.00	A-1+	0.49
0.000% Due 06-01-18 COOPERATIEVE RABOBANK UA			25,000,000	99.19 2	24,797,381.94	99.42	24,855,100.00	0.00	24,855,100.00	A-1	0.49
0.000% Due 06-08-18 RABOBANK NEDERLAND NY			25,000,000	99.17 2	24,792,500.00	99.39	24,846,675.00	0.00	24,846,675.00	A-1	0.49
0.000% Due 06-13-18 BANK TOKYO-MITSUBISHI			15,000,000	99.20	14,880,400.00	99.24	14,885,760.00	0.00	14,885,760.00	A-1	0.29
0.000% Due 06-29-18 CANADIAN IMPERIAL HLDING			20,000,000	99.26	19,851,027.78	99.28	19,856,800.00	0.00	19,856,800.00	A-1	0.39
0.000% Due 06-29-18 CREDIT SUISSE FB USA INC			20,000,000	99.21	19,842,416.67	99.24	19,848,520.00	0.00	19,848,520.00	A-1	0.39
0.000% Due 06-29-18 GENERAL ELECTRIC CO			25,000,000		24,788,833.33		24,812,725.00	0.00	24,812,725.00	A-1+	0.49
0.000% Due 06-29-18				33.10 2		33.23	24,012,723.00		24,012,723.00	Α-11	
		1	,085,600,000	1,07	79,336,364.26		1,082,176,820.00	0.00	1,082,176,820.00		21.34
LOCAL AGENCY INVESTMENT FUND LAIF 1.350% Due 02-02-18			65,000,000	100.00 6	65,000,000.00	100.00	65,000,000.00	32,933.33	65,032,933.33	NR	1.28
REPURCHASE AGREEMENTS REPURCHASE AGREEMENT(U.S. TREAS NTS COLLAT) 1.340% Due 02-01-18			196,750,000	100.00	196,750,000.0 0	100.00	196,750,000.00	0.00	196,750,000.00	AA+	3.88
UNITED STATES TREASURY-BILLS UNITED STATES TREAS BILL 0.000% Due 02-22-18			25,000,000	99.45 2	24,861,604.17	99.93	24,982,525.00	0.00	24,982,525.00	AA+	0.49

PORTFOLIO APPRAISAL SAN MATEO COUNTY POOL

Security	Call Date One	Call Price One	Quantity	Unit Cost	Total Cost	Market Price	Market Value	Accrued Interest	Market Value + Accrued Interest	S&P	Pct Assets
UNITED STATES TREAS BILL 0.000% Due 02-22-18			50,000,000	99.45	49,723,208.33	99.93	49,965,050.00	0.00	49,965,050.00	AA+	0.99
UNITED STATES TREAS BILL 0.000% Due 03-08-18			10,000,000	99.59	9,958,680.56	99.87	9,986,890.00	0.00	9,986,890.00	AA+	0.20
UNITED STATES TREAS BILL 0.000% Due 03-08-18			50,000,000	99.58	49,790,375.00	99.87	49,934,450.00	0.00	49,934,450.00	AA+	0.98
UNITED STATES TREAS BILL 0.000% Due 03-15-18			50,000,000	99.55	49,773,472.22	99.85	49,922,600.00	0.00	49,922,600.00	AA+	0.98
UNITED STATES TREAS BILL 0.000% Due 03-22-18			50,000,000	99.51	49,756,250.00	99.82	49,909,750.00	0.00	49,909,750.00	AA+	0.98
UNITED STATES TREAS BILL 0.000% Due 03-22-18			20,000,000	99.55	19,909,066.60	99.82	19,963,900.00	0.00	19,963,900.00	AA+	0.39
UNITED STATES TREAS BILL 0.000% Due 05-24-18			4,000,000	99.30	3,972,113.33	99.54	3,981,572.00	0.00	3,981,572.00	AA+	0.08
UNITED STATES TREAS BILL 0.000% Due 05-24-18			16,000,000	99.30	15,888,453.33	99.54	15,926,288.00	0.00	15,926,288.00	AA+	0.31
			275,000,000	2	73,633,223.54		274,573,025.00	0.00	274,573,025.00		5.41
UNITED STATES TREASURY-NOTES UNITED STATES TREAS NTS 0.875% Due 03-31-18			25,000,000	99.94	24,985,652.04	99.92	24,978,975.00	73,918.27	25,052,893.27	AA+	0.49
UNITED STATES TREAS NTS 0.875% Due 03-31-18			25,000,000	99.94	24,985,276.44	99.92	24,978,975.00	73,918.27	25,052,893.27	AA+	0.49
UNITED STATES TREAS NTS 0.875% Due 03-31-18			25,000,000	99.94	24,985,877.40	99.92	24,978,975.00	73,918.27	25,052,893.27	AA+	0.49
UNITED STATES TREAS NTS 0.875% Due 03-31-18			25,000,000	99.94	24,985,877.40	99.92	24,978,975.00	73,918.27	25,052,893.27	AA+	0.49
UNITED STATES TREAS NTS 0.750% Due 03-31-18			25,000,000	99.88	24,970,445.58	99.90	24,974,025.00	63,708.56	25,037,733.56	AA+	0.49
UNITED STATES TREAS NTS 0.750% Due 03-31-18			50,000,000	99.89	49,947,072.46	99.90	49,948,050.00	127,417.13	50,075,467.13	AA+	0.99
UNITED STATES TREAS NTS 0.750% Due 03-31-18			50,000,000	99.95	49,976,626.89	99.90	49,948,050.00	127,417.13	50,075,467.13	AA+	0.99
UNITED STATES TREAS NTS 0.750% Due 03-31-18			50,000,000	99.95	49,976,626.89	99.90	49,948,050.00	127,417.13	50,075,467.13	AA+	0.99
UNITED STATES TREAS NTS 0.750% Due 03-31-18			25,000,000	100.00	24,998,755.15	99.90	24,974,025.00	63,708.56	25,037,733.56	AA+	0.49

PORTFOLIO APPRAISAL SAN MATEO COUNTY POOL

Security	Call Date One	Call Price One	Quantity	Unit Cost	Total Cost	Market Price	Market Value	Accrued Interest	Market Value + Accrued Interest	S&P	Pct Assets
UNITED STATES TREAS NTS			25,000,000	99.82	24,956,146.41	99.83	24,957,450.00	28,846.15	24,986,296.15	AA+	0.49
0.750% Due 04-30-18 UNITED STATES TREAS NTS			50,000,000	99.41	49,707,031.25	99.80	49,899,800.00	79,419.89	49,979,219.89	AA+	0.98
0.625% Due 04-30-18 UNITED STATES TREAS NTS			50,000,000	99.19	49,593,750.00	99.80	49,899,800.00	79,419.89	49,979,219.89	AA+	0.98
0.625% Due 04-30-18 UNITED STATES TREAS NTS			50,000,000		49,867,187.50		49,894,550.00	77,777.78	49,972,327.78	AA+	0.98
0.875% Due 05-31-18			, ,		, ,			•			
UNITED STATES TREAS NTS 1.000% Due 05-31-18			50,000,000	99.62	49,812,500.00	99.82	49,908,200.00	85,164.84	49,993,364.84	AA+	0.98
UNITED STATES TREAS NTS 1.000% Due 05-31-18			50,000,000	99.82	49,911,379.64	99.82	49,908,200.00	85,164.84	49,993,364.84	AA+	0.98
UNITED STATES TREAS NTS			50,000,000	99.83	49,917,088.78	99.82	49,908,200.00	85,164.84	49,993,364.84	AA+	0.98
1.000% Due 05-31-18 UNITED STATES TREAS NTS			25,000,000	99.90 2	24,975,500.09	99.82	24,954,100.00	42,582.42	24,996,682.42	AA+	0.49
1.000% Due 05-31-18 UNITED STATES TREAS NTS			50,000,000	99.98	49,990,770.95	99.82	49,908,200.00	85,164.84	49,993,364.84	AA+	0.98
1.000% Due 05-31-18 UNITED STATES TREAS NTS			50,000,000	100.00	50,000,000.00	95.78	47,890,600.00	0.00	47,890,600.00	AA+	0.94
1.125% Due 07-31-21 UNITED STATES TREAS NTS			50,000,000	99.62	49,812,500.00	95.63	47,816,400.00	238,451.09	48,054,851.09	AA+	0.94
1.125% Due 08-31-21			, ,		, ,			•	, ,		
UNITED STATES TREAS NTS 1.125% Due 08-31-21			50,000,000	99.75	49,875,000.00	95.63	47,816,400.00	238,451.09	48,054,851.09	AA+	0.94
UNITED STATES TREAS NTS 1.125% Due 09-30-21			50,000,000	99.78	49,890,625.00	95.52	47,757,800.00	191,125.69	47,948,925.69	AA+	0.94
UNITED STATES TREAS NTS			50,000,000	100.00	50,000,000.00	95.84	47,921,900.00	159,684.07	48,081,584.07	AA+	0.95
1.250% Due 10-31-21 UNITED STATES TREAS NTS			50,000,000	99.67	49,835,527.45	96.22	48,111,350.00	274,553.57	48,385,903.57	AA+	0.95
1.625% Due 08-31-22 UNITED STATES TREAS NTS			50,000,000	99.74	49,868,432.35	97.20	48,601,550.00	311,641.48	48,913,191.48	AA+	0.96
1.875% Due 09-30-22 UNITED STATES TREAS NTS			50,000,000	99.90	49,947,546.19	97.69	48,845,700.00	310,439.56	49,156,139.56	AA+	0.96
2.000% Due 10-31-22 UNITED STATES TREAS NTS			50,000,000		49,746,093.75		48,820,300.00	161.111.11	48,981,411.11	AA+	0.96
2.000% Due 11-30-22			, ,		, ,			- ,	, ,		
UNITED STATES TREAS NOTE 2.125% Due 12-31-22			50,000,000	99.36	49,679,730.66	98.14	49,068,350.00	67,881.94	49,136,231.94	AA+	0.97

PORTFOLIO APPRAISAL SAN MATEO COUNTY POOL

Security	Call Date One	Call Price One	Quantity	Unit Cost	Total Cost	Market Price	Market Value	Accrued Interest	Market Value + Accrued Interest	S&P	Pct Assets
UNITED STATES TREAS NTS 1.625% Due 10-31-23			50,000,000	100.16	50,078,125.00	94.88	47,441,400.00	207,589.29	47,648,989.29	AA+	0.94
			1,250,000,000	1,2	247,277,145.27		1,229,038,350.00	3,614,975.94	1,232,653,325.94		24.24
FEDERAL AGENCY - FLOATING RATE SEC	CURITIES										
FEDERAL FARM CREDIT BANK-FRN 1.709% Due 03-15-19			5,000,000	100.00	5,000,000.00	100.30	5,014,795.00	3,798.78	5,018,593.78	AA+	0.10
FEDERAL FARM CREDIT BANK-FRN 1.747% Due 08-19-19			5,000,000	100.00	5,000,000.00	100.42	5,020,860.00	10,436.46	5,031,296.46	AA+	0.10
FEDERAL FARM CREDIT BANK-FRN 1.552% Due 05-26-20			10,000,000	100.00	10,000,000.00	100.00	10,000,360.00	2,155.74	10,002,515.74	AA+	0.20
1.552% Due 05-26-20			20,000,000		20,000,000.00		20,036,015.00	16,390.97	20,052,405.97		0.40
FEDERAL AGENCY SECURITIES FEDL HOME LOAN BK CONS DISC NT 0.000% Due 02-01-18			17,412,000	99.48	17,321,268.97	100.00	17,412,000.00	0.00	17,412,000.00	AA+	0.34
FEDERAL HOME LOAN BANK DISC NT			5,866,000	99.26	5,822,803.43	100.00	5,865,788.82	0.00	5,865,788.82	AA+	0.12
0.000% Due 02-02-18 FEDERAL NATIONAL MORTGAGE ASSOCIATION			5,000,000	99.72	4,986,150.00	99.99	4,999,405.00	21,024.31	5,020,429.31	AA+	0.10
0.875% Due 02-08-18 FEDERAL HOME LOAN BANK DISC NT 0.000% Due 02-09-18			24,345,000	99.45	24,211,697.60	99.97	24,337,964.29	0.00	24,337,964.29	AA+	0.48
FEDERAL HOME LOAN BANK-DISCOUNT NOTE			25,000,000	99.65	24,913,281.25	99.95	24,988,275.00	0.00	24,988,275.00	AA+	0.49
0.000% Due 02-14-18 FARM CREDIT DISCOUNT NOTE 0.000% Due 02-16-18			10,000,000	99.05	9,905,208.33	99.95	9,994,580.00	0.00	9,994,580.00	AA+	0.20
FARM CREDIT DISCOUNT NOTE			10,000,000	99.05	9,905,208.33	99.95	9,994,580.00	0.00	9,994,580.00	AA+	0.20
0.000% Due 02-16-18 FEDERAL MORTGAGE CORPORATION DN			4,000,000	99.45	3,977,836.67	99.95	3,997,832.00	0.00	3,997,832.00	AA+	0.08
0.000% Due 02-16-18 FEDL HOME LOAN BK CONS DISC NT 0.000% Due 02-21-18			1,000,000	99.43	994,337.78	99.93	999,278.00	0.00	999,278.00	AA+	0.02
0.000% Due 02-21-16 FEDL HOME LOAN BK CONS DISC NT 0.000% Due 02-23-18			30,000,000	99.44	29,832,933.33	99.92	29,976,180.00	0.00	29,976,180.00	AA+	0.59

PORTFOLIO APPRAISAL SAN MATEO COUNTY POOL

Security	Call Date One	Call Price One	Quantity	Unit Cost	Total Cost	Market Price	Market Value	Accrued Interest	Market Value + Accrued Interest	S&P	Pct Assets
FEDERAL HOME LOAN MORTGAGE CORPORATION-B			5,000,000	100.00	5,000,000.00	99.98	4,999,010.00	22,604.17	5,021,614.17	AA+	0.10
1.050% Due 02-26-18 FEDERAL HOME LOAN MORTGAGE CORPORATION-B			5,000,000	100.00	5,000,000.00	99.98	4,999,010.00	22,604.17	5,021,614.17	AA+	0.10
1.050% Due 02-26-18 FEDERAL HOME LOAN BANK-DISCOUNT NOTE			7,000,000	99.59	6,971,294.17	99.84	6,989,136.00	0.00	6,989,136.00	AA+	0.14
0.000% Due 03-15-18 FEDERAL HOME LOAN BANK-DISCOUNT NOTE 0.000% Due 03-15-18			15,000,000	99.59	14,938,487.50	99.84	14,976,720.00	0.00	14,976,720.00	AA+	0.30
0.000% Due 03-15-16 FEDERAL HOME LOAN BANK 0.875% Due 03-19-18			10,000,000	99.97	9,996,900.00	99.94	9,993,620.00	32,083.33	10,025,703.33	AA+	0.20
FEDERAL HOME LOAN BANK 0.875% Due 03-19-18			10,000,000	99.97	9,996,900.00	99.94	9,993,620.00	32,083.33	10,025,703.33	AA+	0.20
FEDERAL NATIONAL MORTGAGE ASSOCIATION			10,000,000	99.80	9,980,000.00	99.90	9,989,900.00	29,895.83	10,019,795.83	AA+	0.20
0.875% Due 03-28-18 FEDERAL NATIONAL MORTGAGE ASSOCIATION			15,000,000	99.84	14,976,450.00	99.87	14,980,155.00	35,000.00	15,015,155.00	AA+	0.30
0.750% Due 04-09-18 FEDERAL HOME LOAN BANK 1.125% Due 04-25-18			10,000,000	99.95	9,995,400.00	99.90	9,990,500.00	30,000.00	10,020,500.00	AA+	0.20
FEDERAL HOME LOAN BANK 1.125% Due 04-25-18			5,000,000	99.95	4,997,700.00	99.90	4,995,250.00	15,000.00	5,010,250.00	AA+	0.10
FEDERAL HOME LOAN BANK 1.125% Due 04-25-18			5,000,000	99.94	4,997,250.00	99.90	4,995,250.00	15,000.00	5,010,250.00	AA+	0.10
FEDERAL HOME LOAN BANK 1.125% Due 04-25-18			10,000,000	99.95	9,995,400.00	99.90	9,990,500.00	30,000.00	10,020,500.00	AA+	0.20
FEDERAL HOME LOAN BANK 1.125% Due 04-25-18			10,000,000	99.95	9,995,400.00	99.90	9,990,500.00	30,000.00	10,020,500.00	AA+	0.20
FEDERAL HOME LOAN BANK 1.125% Due 04-25-18			10,000,000	99.95	9,995,400.00	99.90	9,990,500.00	30,000.00	10,020,500.00	AA+	0.20
FEDERAL HOME LOAN BANK- DISCOUNT NOTE 0.000% Due 04-27-18			20,000,000	99.47	19,894,641.67	99.66	19,932,940.00	0.00	19,932,940.00	AA+	0.39

PORTFOLIO APPRAISAL SAN MATEO COUNTY POOL

Security	Call Date One	Call Price One	Quantity	Unit Cost	Total Cost	Market Price	Market Value	Accrued Interest	Market Value + Accrued Interest	S&P	Pct Assets
FEDERAL NATIONAL MORTGAGE ASSOCIATION-B		100.00	2,500,000	100.00	2,500,000.00	99.88	2,496,992.50	6,250.00	2,503,242.50	AA+	0.05
1.000% Due 04-30-18 FEDERAL NATIONAL MORTGAGE ASSOCIATION-B 1.000% Due 04-30-18		100.00	2,500,000	100.00	2,500,000.00	99.88	2,496,992.50	6,250.00	2,503,242.50	AA+	0.05
FEDERAL NATIONAL MORTGAGE ASSOCIATION-B 1.000% Due 04-30-18		100.00	2,500,000	100.00	2,500,000.00	99.88	2,496,992.50	6,250.00	2,503,242.50	AA+	0.05
FEDERAL NATIONAL MORTGAGE ASSOCIATION 0.875% Due 05-21-18			10,000,000	99.79	9,978,600.00	99.80	9,980,180.00	17,013.89	9,997,193.89	AA+	0.20
FEDERAL NATIONAL MORTGAGE ASSOCIATION 0.875% Due 05-21-18			5,000,000	99.79	4,989,300.00	99.80	4,990,090.00	8,506.94	4,998,596.94	AA+	0.10
FEDERAL NATIONAL MORTGAGE ASSOCIATION 0.875% Due 05-21-18			5,000,000	99.79	4,989,300.00	99.80	4,990,090.00	8,506.94	4,998,596.94	AA+	0.10
FEDERAL NATIONAL MORTGAGE ASSOCIATION 0.875% Due 05-21-18			8,000,000	99.79	7,982,880.00		7,984,144.00	13,611.11	7,997,755.11	AA+	0.16
FARM CREDIT DISCOUNT NOTE 0.000% Due 06-15-18			1,815,000	99.19	1,800,251.62	99.43	1,804,596.42	0.00	1,804,596.42	AA+	0.04
FEDERAL HOME LOAN BANK DISCOUN NOTE 0.000% Due 06-15-18	Т		25,000,000	99.27	24,816,736.11	99.43	24,856,700.00	0.00	24,856,700.00	AA+	0.49
FEDERAL HOME LOAN BANK-B	03-22-18	100.00	10,000,000	100.00	10,000,000.00	99.82	9,982,450.00	12,458.33	9,994,908.33	AA+	0.20
1.150% Due 06-22-18 FEDERAL HOME LOAN MORTGAGE CORPB 1.060% Due 06-22-18	03-22-18	100.00	10,000,000	99.80	9,979,800.00	99.77	9,977,280.00	11,777.78	9,989,057.78	AA+	0.20
FEDERAL HOME LOAN MORTGAGE CORPORATION-1 1.250% Due 06-22-18			10,000,000	100.00	10,000,000.00	99.89	9,989,290.00	13,541.67	10,002,831.67	AA+	0.20
FEDERAL HOME LOAN MORTGAGE CORPORATION-1 1.250% Due 06-22-18			5,000,000	100.00	5,000,000.00	99.89	4,994,645.00	6,770.83	5,001,415.83	AA+	0.10

PORTFOLIO APPRAISAL SAN MATEO COUNTY POOL

Security	Call Date One	Call Price One	Quantity	Unit Cost	Total Cost	Market Price	Market Value	Accrued Interest	Market Value + Accrued Interest	S&P	Pct Assets
FEDERAL HOME LOAN BANK 0.875% Due 06-29-18			17,000,000	99.76	16,959,030.00	99.71	16,950,581.00	13,222.22	16,963,803.22	AA+	0.33
FEDERAL HOME LOAN BANK			10,000,000	99.76	9,975,900.00	99.71	9,970,930.00	7,777.78	9,978,707.78	AA+	0.20
0.875% Due 06-29-18 FEDERAL HOME LOAN BANK			10,000,000	99.76	9,975,900.00	99.71	9,970,930.00	7,777.78	9,978,707.78	AA+	0.20
0.875% Due 06-29-18 FEDERAL HOME LOAN BANK			10,000,000	99.76	9,975,900.00	99.71	9,970,930.00	7,777.78	9,978,707.78	AA+	0.20
0.875% Due 06-29-18 FEDERAL HOME LOAN BANK			10,000,000	99.76	9,975,900.00	99.71	9,970,930.00	7,777.78	9,978,707.78	AA+	0.20
0.875% Due 06-29-18 FEDERAL HOME LOAN MORTGAGE CORPORATION-1			5,000,000	100.00	5,000,000.00	99.79	4,989,485.00	4,444.44	4,993,929.44	AA+	0.10
1.000% Due 06-29-18 FEDERAL HOME LOAN MORTGAGE CORPORATION-1			5,000,000	100.00	5,000,000.00	99.79	4,989,485.00	4,444.44	4,993,929.44	AA+	0.10
1.000% Due 06-29-18 FEDERAL HOME LOAN MORTGAGE CORPORATION-1			5,000,000	100.00	5,000,000.00	99.79	4,989,485.00	4,444.44	4,993,929.44	AA+	0.10
1.000% Due 06-29-18 FEDERAL HOME LOAN MORTGAGE CORPORATION-1			5,000,000	100.00	5,000,000.00	99.79	4,989,485.00	4,444.44	4,993,929.44	AA+	0.10
1.000% Due 06-29-18 FEDERAL HOME LOAN MORTGAGE CORPORATION-1			10,000,000	100.00	10,000,000.00	99.79	9,978,970.00	8,888.89	9,987,858.89	AA+	0.20
1.000% Due 06-29-18 FEDERAL HOME LOAN MORTGAGE CORPORATION-1			5,000,000	100.00	5,000,000.00	99.79	4,989,485.00	4,444.44	4,993,929.44	AA+	0.10
1.000% Due 06-29-18 FEDERAL NATIONAL MORTGAGE ASSOCIATION			10,000,000	99.82	9,981,700.00	99.75	9,974,580.00	3,437.50	9,978,017.50	AA+	0.20
1.125% Due 07-20-18 FEDERAL HOME LOAN MORTGAGE CORPORATION-B	04-27-18	100.00	5,000,000	100.00	5,000,000.00	99.69	4,984,630.00	583.33	4,985,213.33	AA+	0.10
1.050% Due 07-27-18 FEDERAL NATIONAL MORTGAGE ASSOCIATION-B 0.875% Due 07-27-18	04-27-18	100.00	2,500,000	100.00	2,500,000.00	99.64	2,490,942.50	243.06	2,491,185.56	AA+	0.05

PORTFOLIO APPRAISAL SAN MATEO COUNTY POOL

Security	Call Date One	Call Price One	Quantity	Unit Cost	Total Cost	Market Price	Market Value	Accrued Interest	Market Value + Accrued Interest	S&P	Pct Assets
FEDERAL NATIONAL MORTGAGE ASSOCIATION-B	04-27-18	100.00	2,500,000	100.00	2,500,000.00	99.64	2,490,942.50	243.06	2,491,185.56	AA+	0.05
0.875% Due 07-27-18 FEDERAL NATIONAL MORTGAGE ASSOCIATION-B	04-27-18	100.00	2,500,000	100.00	2,500,000.00	99.64	2,490,942.50	243.06	2,491,185.56	AA+	0.05
0.875% Due 07-27-18 FEDERAL NATIONAL MORTGAGE ASSOCIATION-B	04-27-18	100.00	2,500,000	100.00	2,500,000.00	99.64	2,490,942.50	243.06	2,491,185.56	AA+	0.05
0.875% Due 07-27-18 FEDERAL HOME LOAN MORTGAGE CORPORATION-B	03-13-18	100.00	5,000,000	99.97	4,998,750.00	99.54	4,977,020.00	21,083.33	4,998,103.33	AA+	0.10
1.100% Due 09-13-18 FEDERAL HOME LOAN MORTGAGE CORPORATION-B 1.100% Due 09-13-18	03-13-18	100.00	5,000,000	100.00	5,000,000.00	99.54	4,977,020.00	21,083.33	4,998,103.33	AA+	0.10
FEDERAL HOME LOAN MORTGAGE CORPORATION-B 1.100% Due 09-13-18	03-13-18	100.00	10,000,000	100.00	10,000,000.00	99.54	9,954,040.00	42,166.67	9,996,206.67	AA+	0.20
FEDERAL HOME LOAN MORTGAGE CORPORATION-B 1.100% Due 09-13-18	03-13-18	100.00	10,000,000	100.00	10,000,000.00	99.54	9,954,040.00	42,166.67	9,996,206.67	AA+	0.20
FEDERAL HOME LOAN MORTGAGE CORPORATION-1 1.050% Due 09-28-18			5,000,000	100.00	5,000,000.00	99.51	4,975,280.00	17,937.50	4,993,217.50	AA+	0.10
FEDERAL HOME LOAN MORTGAGE CORPORATION-1 1.050% Due 09-28-18			2,500,000	100.00	2,500,000.00	99.51	2,487,640.00	8,968.75	2,496,608.75	AA+	0.05
FEDERAL HOME LOAN MORTGAGE CORPORATION-1 1.050% Due 09-28-18			2,500,000	100.00	2,500,000.00	99.51	2,487,640.00	8,968.75	2,496,608.75	AA+	0.05
FEDERAL HOME LOAN MORTGAGE CORPORATION-1 1.050% Due 09-28-18			5,000,000	100.00	5,000,000.00	99.51	4,975,280.00	17,937.50	4,993,217.50	AA+	0.10
FEDERAL HOME LOAN MORTGAGE CORPORATION-1 1.050% Due 09-28-18			5,000,000	100.00	5,000,000.00	99.51	4,975,280.00	17,937.50	4,993,217.50	AA+	0.10

PORTFOLIO APPRAISAL SAN MATEO COUNTY POOL

Security	Call Date One	Call Price One	Quantity	Unit Cost	Total Cost	Market Price	Market Value	Accrued Interest	Market Value + Accrued Interest	S&P	Pct Assets
FEDERAL HOME LOAN MORTGAGE CORPORATION-1			5,000,000	100.00	5,000,000.00	99.51	4,975,280.00	17,937.50	4,993,217.50	AA+	0.10
1.050% Due 09-28-18 FEDERAL HOME LOAN BANK			20,000,000	99.93	19,986,400.00	99.37	19,873,540.00	58,333.33	19,931,873.33	AA+	0.39
0.875% Due 10-01-18 FEDERAL HOME LOAN BANK 0.875% Due 10-01-18			5,000,000	99.93	4,996,600.00	99.37	4,968,385.00	14,583.33	4,982,968.33	AA+	0.10
0.875% Due 10-01-18 FEDERAL HOME LOAN BANK 0.875% Due 10-01-18			5,000,000	99.93	4,996,600.00	99.37	4,968,385.00	14,583.33	4,982,968.33	AA+	0.10
FEDERAL HOME LOAN BANK 0.875% Due 10-01-18			5,000,000	99.93	4,996,600.00	99.37	4,968,385.00	14,583.33	4,982,968.33	AA+	0.10
FEDERAL NATIONAL MORTGAGE ASSOCIATION-B	04-29-18	100.00	5,000,000	100.00	5,000,000.00	99.45	4,972,550.00	14,375.00	4,986,925.00	AA+	0.10
1.125% Due 10-29-18 FEDERAL NATIONAL MORTGAGE ASSOCIATION-B	04-29-18	100.00	5,000,000	100.00	5,000,000.00	99.45	4,972,550.00	14,375.00	4,986,925.00	AA+	0.10
1.125% Due 10-29-18 FEDERAL NATIONAL MORTGAGE ASSOCIATION-B	04-29-18	100.00	5,000,000	100.00	5,000,000.00	99.45	4,972,550.00	14,375.00	4,986,925.00	AA+	0.10
1.125% Due 10-29-18 FEDERAL NATIONAL MORTGAGE ASSOCIATION-B	04-29-18	100.00	5,000,000	100.00	5,000,000.00	99.45	4,972,550.00	14,375.00	4,986,925.00	AA+	0.10
1.125% Due 10-29-18 FEDERAL NATIONAL MORTGAGE ASSOCIATION-B	04-29-18	100.00	10,000,000	100.00	10,000,000.00	99.45	9,945,100.00	28,750.00	9,973,850.00	AA+	0.20
1.125% Due 10-29-18 FEDERAL NATIONAL MORTGAGE ASSOCIATION			10,000,000	99.85	9,985,100.00	99.31	9,931,490.00	14,687.50	9,946,177.50	AA+	0.20
1.125% Due 12-14-18 FEDERAL HOME LOAN BANK			5,000,000	100.00	4,999,800.00	99.34	4,966,825.00	2,604.17	4,969,429.17	AA+	0.10
1.250% Due 01-16-19 FEDERAL HOME LOAN BANK 1.250% Due 01-16-19			10,000,000	100.00	9,999,600.00	99.34	9,933,650.00	5,208.33	9,938,858.33	AA+	0.20
FEDERAL HOME LOAN BANK 1,250% Due 01-16-19			10,000,000	100.00	9,999,600.00	99.34	9,933,650.00	5,208.33	9,938,858.33	AA+	0.20
FEDERAL HOME LOAN BANK-1 1.625% Due 01-18-19			2,500,000	100.62	2,515,500.00	99.64	2,491,067.50	1,467.01	2,492,534.51	AA+	0.05

PORTFOLIO APPRAISAL SAN MATEO COUNTY POOL

Security	Call Date One	Call Price One	Quantity	Unit Cost	Total Cost	Market Price	Market Value	Accrued Interest	Market Value + Accrued Interest	S&P	Pct Assets
FEDERAL HOME LOAN BANK-1 1.625% Due 01-18-19			2,500,000	100.62	2,515,500.00	99.64	2,491,067.50	1,467.01	2,492,534.51	AA+	0.05
FEDERAL HOME LOAN BANK-1			2,500,000	100.62	2,515,500.00	99.64	2,491,067.50	1,467.01	2,492,534.51	AA+	0.05
1.625% Due 01-18-19 FEDERAL HOME LOAN BANK-1			2,500,000	100.62	2,515,500.00	99.64	2,491,067.50	1,467.01	2,492,534.51	AA+	0.05
1.625% Due 01-18-19 FEDERAL NATIONAL MORTGAGE ASSOCIATION			5,000,000	100.00	5,000,000.00	99.07	4,953,345.00	833.33	4,954,178.33	AA+	0.10
1.000% Due 01-25-19 FEDERAL HOME LOAN MORTGAGE CORPORATION-1	07-30-18	100.00	2,500,000	100.00	2,500,000.00	98.86	2,471,607.50	0.00	2,471,607.50	AA+	0.05
0.950% Due 01-30-19 FEDERAL HOME LOAN MORTGAGE CORPORATION-1	07-30-18	100.00	2,500,000	100.00	2,500,000.00	98.86	2,471,607.50	0.00	2,471,607.50	AA+	0.05
0.950% Due 01-30-19 FEDERAL HOME LOAN MORTGAGE CORPORATION-1	02-28-18	100.00	5,000,000	100.00	5,000,000.00	99.22	4,960,755.00	29,218.75	4,989,973.75	AA+	0.10
1.375% Due 02-28-19 FEDERAL HOME LOAN MORTGAGE CORPORATION-1	02-28-18	100.00	5,000,000	100.00	5,000,000.00	99.22	4,960,755.00	29,218.75	4,989,973.75	AA+	0.10
1.375% Due 02-28-19 FEDERAL HOME LOAN MORTGAGE CORPORATION-1	02-28-18	100.00	5,000,000	100.00	5,000,000.00	99.22	4,960,755.00	29,218.75	4,989,973.75	AA+	0.10
1.375% Due 02-28-19 FEDERAL HOME LOAN MORTGAGE CORPORATION-1	02-28-18	100.00	10,000,000	100.00	10,000,000.00	99.22	9,921,510.00	58,437.50	9,979,947.50	AA+	0.20
1.375% Due 02-28-19 FEDERAL HOME LOAN BANK			5,000,000	99.77	4,988,400.00	99.31	4,965,495.00	25,399.31	4,990,894.31	AA+	0.10
1.375% Due 03-18-19 FEDERAL HOME LOAN BANK			5,000,000	99.81	4,990,550.00	99.13	4,956,365.00	12,031.25	4,968,396.25	AA+	0.10
1.375% Due 05-28-19 FEDERAL HOME LOAN BANK			5,000,000	99.81	4,990,550.00	99.13	4,956,365.00	12,031.25	4,968,396.25	AA+	0.10
1.375% Due 05-28-19 FEDERAL NATIONAL MORTGAGE ASSOCIATION			5,000,000	99.95	4,997,350.00	99.58	4,979,210.00	9,965.28	4,989,175.28	AA+	0.10
1.750% Due 06-20-19 FEDERAL HOME LOAN BANK 1.125% Due 06-21-19			10,000,000	99.96	9,995,800.00	98.70	9,869,790.00	12,500.00	9,882,290.00	AA+	0.19

PORTFOLIO APPRAISAL SAN MATEO COUNTY POOL

Security	Call Date One	Call Price One	Quantity	Unit Cost	Total Cost	Market Price	Market Value	Accrued Interest	Market Value + Accrued Interest	S&P	Pct Assets
FEDERAL HOME LOAN BANK 1.125% Due 06-21-19			10,000,000	99.96	9,995,800.00	98.70	9,869,790.00	12,500.00	9,882,290.00	AA+	0.19
FEDERAL HOME LOAN BANK 1.125% Due 06-21-19			10,000,000	99.96	9,995,800.00	98.70	9,869,790.00	12,500.00	9,882,290.00	AA+	0.19
FEDERAL NATIONAL MORTGAGE ASSOCIATION			5,000,000	100.00	5,000,000.00	98.35	4,917,655.00	75,694.44	4,993,349.44	AA+	0.10
1.000% Due 07-26-19 FEDERAL NATIONAL MORTGAGE ASSOCIATION			2,500,000	100.00	2,500,000.00	98.35	2,458,827.50	37,847.22	2,496,674.72	AA+	0.05
1.000% Due 07-26-19 FEDERAL NATIONAL MORTGAGE ASSOCIATION			2,500,000	100.00	2,500,000.00	98.35	2,458,827.50	37,847.22	2,496,674.72	AA+	0.05
1.000% Due 07-26-19 FEDERAL NATIONAL MORTGAGE ASSOCIATION			2,500,000	100.00	2,500,000.00	98.35	2,458,827.50	37,847.22	2,496,674.72	AA+	0.05
1.000% Due 07-26-19 FEDERAL NATIONAL MORTGAGE ASSOCIATION			2,500,000	100.00	2,500,000.00	98.35	2,458,827.50	37,847.22	2,496,674.72	AA+	0.05
1.000% Due 07-26-19 FEDERAL NATIONAL MORTGAGE ASSOCIATION-1			10,000,000	100.00	10,000,000.00	98.59	9,858,540.00	1,562.50	9,860,102.50	AA+	0.19
1.125% Due 07-26-19 FEDERAL NATIONAL MORTGAGE ASSOCIATION-1			3,805,000	99.98	3,804,429.25	98.59	3,751,174.47	594.53	3,751,769.00	AA+	0.07
1.125% Due 07-26-19 FEDERAL HOME LOAN BANK 0.875% Due 08-05-19			5,000,000	99.81	4,990,400.00	98.16	4,908,065.00	65,260.42	4,973,325.42	AA+	0.10
FEDERAL HOME LOAN BANK			5,000,000	99.81	4,990,400.00	98.16	4,908,065.00	65,260.42	4,973,325.42	AA+	0.10
0.875% Due 08-05-19 FEDERAL HOME LOAN BANK			5,000,000	99.81	4,990,400.00	98.16	4,908,065.00	65,260.42	4,973,325.42	AA+	0.10
0.875% Due 08-05-19 FEDERAL HOME LOAN BANK-B	02-28-18	100.00	2,500,000	100.00	2,500,000.00	98.89	2,472,267.50	16,468.75	2,488,736.25	AA+	0.05
1.550% Due 08-28-19 FEDERAL HOME LOAN BANK-B	02-28-18	100.00	2,500,000	100.00	2,500,000.00	98.89	2,472,267.50	16,468.75	2,488,736.25	AA+	0.05
1.550% Due 08-28-19 FEDERAL HOME LOAN BANK-B 1.550% Due 08-28-19	02-28-18	100.00	2,500,000	100.00	2,500,000.00	98.89	2,472,267.50	16,468.75	2,488,736.25	AA+	0.05

PORTFOLIO APPRAISAL SAN MATEO COUNTY POOL

Security	Call Date One	Call Price One	Quantity	Unit Cost	Total Cost	Market Price	Market Value	Accrued Interest	Market Value + Accrued Interest	S&P	Pct Assets
FEDERAL HOME LOAN BANK-B 1.550% Due 08-28-19	02-28-18	100.00	2,500,000	100.00	2,500,000.00	98.89	2,472,267.50	16,468.75	2,488,736.25	AA+	0.05
FEDERAL NATIONAL MORTGAGE ASSOCIATION			5,000,000	99.44	4,971,850.00	99.39	4,969,735.00	33,784.72	5,003,519.72	AA+	0.10
1.750% Due 09-12-19 FEDERAL NATIONAL MORTGAGE ASSOCIATION 1.750% Due 09-12-19			5,000,000	99.44	4,971,850.00	99.39	4,969,735.00	33,784.72	5,003,519.72	AA+	0.10
FEDERAL HOME LOAN BANK 1.000% Due 09-26-19			5,000,000	99.91	4,995,650.00	98.19	4,909,425.00	17,361.11	4,926,786.11	AA+	0.10
FEDERAL HOME LOAN BANK 1.000% Due 09-26-19			10,000,000	99.91	9,991,300.00	98.19	9,818,850.00	34,722.22	9,853,572.22	AA+	0.19
FEDERAL HOME LOAN BANK 1.000% Due 09-26-19			10,000,000	99.91	9,991,300.00	98.19	9,818,850.00	34,722.22	9,853,572.22	AA+	0.19
FEDERAL NATIONAL MORTGAGE ASSOCIATION-1			2,500,000	99.95	2,498,750.00	98.24	2,455,995.00	7,944.44	2,463,939.44	AA+	0.05
1.100% Due 10-17-19 FEDERAL NATIONAL MORTGAGE ASSOCIATION-1			2,500,000	99.95	2,498,750.00	98.24	2,455,995.00	7,944.44	2,463,939.44	AA+	0.05
1.100% Due 10-17-19 FEDERAL NATIONAL MORTGAGE ASSOCIATION-1			2,500,000	99.95	2,498,750.00	98.24	2,455,995.00	7,944.44	2,463,939.44	AA+	0.05
1.100% Due 10-17-19 FEDERAL NATIONAL MORTGAGE ASSOCIATION-1			2,500,000	99.95	2,498,750.00	98.24	2,455,995.00	7,944.44	2,463,939.44	AA+	0.05
1.100% Due 10-17-19 FEDERAL HOME LOAN BANK 1.500% Due 10-21-19			5,000,000	99.82	4,991,150.00	98.92	4,945,895.00	22,916.67	4,968,811.67	AA+	0.10
FEDERAL HOME LOAN BANK 1.500% Due 10-21-19			5,000,000	99.82	4,991,150.00	98.92	4,945,895.00	22,916.67	4,968,811.67	AA+	0.10
FEDERAL HOME LOAN BANK 1.500% Due 10-21-19			10,000,000	99.82	9,982,300.00	98.92	9,891,790.00	45,833.33	9,937,623.33	AA+	0.20
FEDERAL HOME LOAN BANK 1.500% Due 10-21-19			10,000,000	99.82	9,982,300.00	98.92	9,891,790.00	45,833.33	9,937,623.33	AA+	0.20
FEDERAL HOME LOAN BANK			5,000,000	99.98	4,998,850.00	98.68	4,933,985.00	14,513.89	4,948,498.89	AA+	0.10
1.375% Due 11-15-19 FEDERAL HOME LOAN BANK 1.375% Due 11-15-19			5,000,000	99.98	4,998,850.00	98.68	4,933,985.00	14,513.89	4,948,498.89	AA+	0.10

PORTFOLIO APPRAISAL SAN MATEO COUNTY POOL

Security	Call Date One	Call Price One	Quantity	Unit Cost	Total Cost	Market Price	Market Value	Accrued Interest	Market Value + Accrued Interest	S&P	Pct Assets
FEDERAL HOME LOAN BANK 1.375% Due 11-15-19			5,000,000	99.98	4,998,850.00	98.68	4,933,985.00	14,513.89	4,948,498.89	AA+	0.10
FEDERAL HOME LOAN BANK 1.375% Due 11-15-19			10,000,000	99.98	9,997,700.00	98.68	9,867,970.00	29,027.78	9,896,997.78	AA+	0.19
FEDERAL NATIONAL MORTGAGE ASSOCIATION			7,500,000	99.55	7,466,550.00	99.28	7,446,045.00	24,062.50	7,470,107.50	AA+	0.15
1.750% Due 11-26-19 FEDERAL NATIONAL MORTGAGE ASSOCIATION			10,000,000	99.90	9,989,900.00	98.97	9,897,420.00	4,513.89	9,901,933.89	AA+	0.20
1.625% Due 01-21-20 FEDERAL NATIONAL MORTGAGE ASSOCIATION-B 1.650% Due 01-27-20	04-27-18	100.00	2,500,000	100.00	2,500,000.00	98.89	2,472,317.50	458.33	2,472,775.83	AA+	0.05
FEDERAL HOME LOAN BANK 1.700% Due 05-15-20	05-15-19	100.00	2,500,000	100.00	2,500,000.00	98.70	2,467,590.00	8,972.22	2,476,562.22	AA+	0.05
FEDERAL HOME LOAN BANK	05-15-19	100.00	5,000,000	100.00	5,000,000.00	98.70	4,935,180.00	17,944.44	4,953,124.44	AA+	0.10
1.700% Due 05-15-20 FEDERAL HOME LOAN BANK 1.700% Due 05-15-20	05-15-19	100.00	10,000,000	100.00	10,000,000.00	98.70	9,870,360.00	35,888.89	9,906,248.89	AA+	0.19
FEDERAL HOME LOAN BANK 1.700% Due 05-15-20	05-15-19	100.00	5,000,000	100.00	5,000,000.00	98.70	4,935,180.00	17,944.44	4,953,124.44	AA+	0.10
FEDERAL HOME LOAN BANK 1.700% Due 05-15-20	05-15-19	100.00	2,500,000	100.00	2,500,000.00	98.70	2,467,590.00	8,972.22	2,476,562.22	AA+	0.05
FEDERAL NATIONAL MORTGAGE ASSOCIATION			10,000,000	99.65	9,965,100.00	98.29	9,829,250.00	16,250.00	9,845,500.00	AA+	0.19
1.500% Due 06-22-20 FEDERAL HOME LOAN BANK			5,000,000	99.68	4,983,950.00	97.66	4,882,950.00	23,489.58	4,906,439.58	AA+	0.10
1.375% Due 09-28-20 FEDERAL HOME LOAN BANK			10,000,000	99.68	9,967,900.00	97.66	9,765,900.00	46,979.17	9,812,879.17	AA+	0.19
1.375% Due 09-28-20 FEDERAL HOME LOAN MORTGAGE CORPORATION			15,000,000	99.82	14,972,850.00	98.24	14,735,340.00	82,604.17	14,817,944.17	AA+	0.29
1.625% Due 09-29-20 FEDERAL HOME LOAN MORTGAGE CORPORATION-1 2.250% Due 11-24-20	05-24-18	100.00	5,000,000	100.44	5,022,037.50	99.69	4,984,645.00	28,125.00	5,012,770.00	AA+	0.10

PORTFOLIO APPRAISAL SAN MATEO COUNTY POOL

Security	Call Date One	Call Price One	Quantity	Unit Cost	Total Cost	Market Price	Market Value	Accrued Interest	Market Value + Accrued Interest	S&P	Pct Assets
FEDERAL HOME LOAN MORTGAGE CORPORATION-1	05-24-18	100.00	7,500,000	100.44	7,533,056.25	99.69	7,476,967.50	42,187.50	7,519,155.00	AA+	0.15
2.250% Due 11-24-20 FEDERAL HOME LOAN MORTGAGE CORPORATION-1	05-24-18	100.00	7,500,000	100.44	7,533,056.25	99.69	7,476,967.50	42,187.50	7,519,155.00	AA+	0.15
2.250% Due 11-24-20 FEDERAL NATIONAL MORTGAGE ASSOCIATION			5,000,000	99.91	4,995,350.00	97.83	4,891,335.00	12,500.00	4,903,835.00	AA+	0.10
1.500% Due 11-30-20 FEDERAL FARM CR BKS FDG CORP 1.564% Due 12-11-20			5,000,000	100.00	5,000,000.00	100.15	5,007,620.00	1,927.91	5,009,547.91	AA+	0.10
FEDERAL HOME LOAN BANK 2,200% Due 01-29-21	01-29-19	100.00	2,500,000	100.00	2,500,000.00	99.51	2,487,837.50	305.56	2,488,143.06	AAA	0.05
FEDERAL HOME LOAN BANK	01-29-19	100.00	2,500,000	100.00	2,500,000.00	99.51	2,487,837.50	305.56	2,488,143.06	AAA	0.05
2.200% Due 01-29-21 FEDERAL HOME LOAN BANK	01-29-20	100.00	5,000,000	100.00	5,000,000.00	99.59	4,979,540.00	625.00	4,980,165.00	AAA	0.10
2.250% Due 01-29-21 FEDERAL HOME LOAN BANK	01-29-20	100.00	2,500,000	100.00	2,500,000.00	99.59	2,489,770.00	312.50	2,490,082.50	AAA	0.05
2.250% Due 01-29-21	0. 20 20								, ,		
FEDERAL HOME LOAN BANK 1.125% Due 07-14-21			5,000,000	99.51	4,975,350.00	95.76	4,787,935.00	2,656.25	4,790,591.25	AA+	0.09
FEDERAL HOME LOAN BANK			5,000,000	99.51	4,975,350.00	95.76	4,787,935.00	2,656.25	4,790,591.25	AA+	0.09
1.125% Due 07-14-21 FEDERAL HOME LOAN BANK			5,000,000	99.51	4,975,350.00	95.76	4,787,935.00	2,656.25	4,790,591.25	AA+	0.09
1.125% Due 07-14-21 FEDERAL HOME LOAN BANK			5,000,000	99.51	4,975,350.00	95.76	4,787,935.00	2,656.25	4,790,591.25	AA+	0.09
1.125% Due 07-14-21				99.51	4,973,330.00	93.70	4,707,933.00	2,030.23	4,790,391.23	ДДТ	0.03
FEDERAL HOME LOAN BANK			5,000,000	99.51	4,975,350.00	95.76	4,787,935.00	2,656.25	4,790,591.25	AA+	0.09
1.125% Due 07-14-21 FEDERAL NATIONAL MORTGAGE ASSOCIATION			10,000,000	99.59	9,959,500.00	95.96	9,596,110.00	56,944.44	9,653,054.44	AA+	0.19
1.250% Due 08-17-21			1,060,243,000	1,0)58,358,176.01		1,052,501,395.01	2,592,522.44 1	,055,093,917.45		20.76
US INSTRUMENTALITIES INTL BK RECON & DEVELOP 0.000% Due 02-05-18			25,000,000	99.68	24,920,666.67	99.99	24,996,400.00	0.00	24,996,400.00	AAA	0.49

PORTFOLIO APPRAISAL SAN MATEO COUNTY POOL

Security	Call Date One	Call Price One	Quantity	Unit Cost	Total Cost	Market Price	Market Value	Accrued Interest	Market Value + Accrued Interest	S&P	Pct Assets
WORLD BANK DISCOUNT NOTE 0.000% Due 02-14-18			25,000,000	99.64	24,910,541.67	99.95	24,988,275.00	0.00	24,988,275.00	AAA	0.49
IBRD DISCOUNT NOTE			40,000,000	99.62	39,846,822.40	99.91	39,963,880.00	0.00	39,963,880.00	AAA	0.79
0.000% Due 02-26-18 IBRD DISCOUNT NOTE			20,000,000	99.60	19,919,111.11	99.83	19,966,020.00	0.00	19,966,020.00	AAA	0.39
0.000% Due 03-19-18 INTER-AMERICAN DEVEL BK 0.000% Due 05-29-18			25,000,000	99.27	24,817,743.06	99.52	24,880,550.00	0.00	24,880,550.00	AAA	0.49
0.000% Due 05-29-16 INTER-AMERICAN DEVEL BK 0.000% Due 06-20-18			25,000,000	99.20	24,800,305.50	99.41	24,851,350.00	0.00	24,851,350.00	AAA	0.49
INTL BK RECON & DEVELOP 0.875% Due 07-19-18			15,000,000	99.82	14,973,450.00	99.59	14,938,500.00	37,187.50	14,975,687.50	AAA	0.29
INTL BK RECON & DEVELOP 0.875% Due 07-19-18			15,000,000	99.82	14,973,450.00	99.59	14,938,500.00	37,187.50	14,975,687.50	AAA	0.29
INTL BK RECON & DEVELOP 1,250% Due 04-26-19			2,500,000	100.00	2,500,000.00	98.88	2,471,965.00	8,246.53	2,480,211.53	AAA	0.05
INTL BK RECON & DEVELOP 1,250% Due 04-26-19			2,500,000	100.00	2,500,000.00	98.88	2,471,965.00	8,246.53	2,480,211.53	AAA	0.05
INTL BK RECON & DEVELOP 1,250% Due 04-26-19			2,500,000	100.00	2,500,000.00	98.88	2,471,965.00	8,246.53	2,480,211.53	AAA	0.05
INTL BK RECON & DEVELOP 1,250% Due 04-26-19			2,500,000	100.00	2,500,000.00	98.88	2,471,965.00	8,246.53	2,480,211.53	AAA	0.05
INTL BK RECON & DEVELOP 1,250% Due 04-26-19			4,500,000	99.75	4,488,750.00	98.88	4,449,537.00	14,843.75	4,464,380.75	AAA	0.09
INTL BK RECON & DEVELOP 1.875% Due 04-21-20			10,000,000	99.91	9,991,300.00	99.07	9,906,800.00	52,083.33	9,958,883.33	AAA	0.20
INTL BK RECON & DEVELOP 1.625% Due 09-04-20			5,000,000	99.98	4,998,950.00	98.08	4,904,060.00	34,305.56	4,938,365.56	AAA	0.10
1.025% Due 09-04-20 INTL BK RECON & DEVELOP 1.625% Due 03-09-21			20,000,000	99.85	19,969,400.00	97.50	19,500,800.00	128,194.44	19,628,994.44	AAA	0.38
INTL BK RECON & DEVELOP			20,000,000	99.74	19,948,000.00	96.47	19,293,400.00	51,180.56	19,344,580.56	AAA	0.38
1.375% Due 05-24-21 INTL BK RECON & DEVELOP 2.000% Due 01-26-22			10,000,000	99.46	9,945,700.00	97.88	9,788,460.00	2,777.78	9,791,237.78	AAA	0.19
2.000 /0 Due 01-20-22			269,500,000	2	268,504,190.41		267,254,392.00	390,746.53	267,645,138.53		5.27

PORTFOLIO APPRAISAL SAN MATEO COUNTY POOL

Security	Call Date One	Call Price One	Quantity	Unit Cost	Total Cost	Market Price	Market Value	Accrued Interest	Market Value + Accrued Interest	S&P	Pct Assets
FLOATING RATE SECURITIES											
IBM CORPFRN			10,000,000	100.00	10,000,000.00	100.00	10,000,070.00	35,873.23	10,035,943.23	A+	0.20
1.502% Due 02-06-18 APPLE INCFRN			15 000 000	100.00	15,000,000.00	100.06	15 000 215 00	E7 070 77	15 067 105 77	۸۸.	0.20
1.561% Due 05-03-18			15,000,000	100.00	15,000,000.00	100.06	15,009,315.00	57,870.77	15,067,185.77	AA+	0.30
APPLE INCFRN			10,000,000	100.08	10,008,400.00	100.06	10,006,210.00	38,580.51	10,044,790.51	AA+	0.20
1.561% Due 05-03-18			10,000,000	100.00	10,000,400.00	100.00	10,000,210.00	00,000.01	10,044,700.01	7011	0.20
APPLE INCFRN			5,000,000	100.08	5,004,200.00	100.06	5,003,105.00	19,290.26	5,022,395.26	AA+	0.10
1.561% Due 05-03-18					, ,		, ,	,			
MERCK & CO INCFRN			10,000,000	100.00	10,000,000.00	100.09	10,009,430.00	33,999.14	10,043,429.14	AA	0.20
1.677% Due 05-18-18											
CISCO SYSTEMS INCFRN			10,000,000	100.00	10,000,000.00	100.10	10,010,340.00	24,785.84	10,035,125.84	AA-	0.20
1.898% Due 06-15-18 ROYAL BANK OF CANADA-FRN			40,000,000	400.00	40 000 000 00	400.00	40.007.000.00	500 77	40 000 400 77	^ ^	0.00
1.918% Due 07-30-18			10,000,000	100.00	10,000,000.00	100.26	10,027,600.00	532.77	10,028,132.77	AA-	0.20
BERKSHIRE HATHAWAY FINFRN			10,000,000	100.00	10,000,000.00	100 21	10,021,000.00	10,858.72	10,031,858.72	AA	0.20
1.955% Due 01-11-19			10,000,000	100.00	10,000,000.00	100.21	10,021,000.00	10,000.72	10,001,000.72	701	0.20
TORONTO-DOMINION BANK-FRN			10,000,000	100.00	10,000,000.00	100.31	10,031,190.00	7,778.62	10,038,968.62	AA-	0.20
2.154% Due 01-18-19					, ,		, ,	,	, ,		
US BANKCORP-FRN			12,200,000	99.99	12,198,292.00	100.31	12,237,649.20	3,593.75	12,241,242.95	A+	0.24
1.767% Due 04-25-19											
BANK OF MONTREAL-FRN			7,000,000	100.00	7,000,000.00	100.66	7,046,543.00	6,026.42	7,052,569.42	A+	0.14
2.384% Due 07-18-19			00 000 000	400.00		400.47	00 004 400 00	54 507 47	00 000 057 47		0.40
IBM CREDIT CORP-FRN 1.658% Due 09-06-19			20,000,000	100.00	20,000,000.00	100.17	20,034,460.00	51,597.47	20,086,057.47	A+	0.40
SVENSKA HANDELSBANKEN AB-FRN			10,000,000	100.00	10,000,000.00	100.54	10,053,960.00	31,087.62	10,085,047.62	AA-	0.20
1.998% Due 09-06-19			10,000,000	100.00	10,000,000.00	100.54	10,033,300.00	31,007.02	10,000,047.02	AA-	0.20
TORONTO-DOMINION BANK			10,000,000	100.00	10,000,000.00	100.00	9,999,890.00	2,945.37	10,002,835.37	AA-	0.20
1.515% Due 10-24-19			, ,		, ,		0,000,000	_,,,,,,,,,,,,,,,,,,,,,,,,,,,,,,,,,,,,,,	,		
BANK OF MONTREAL-FRN			5,000,000	100.00	5,000,000.00	100.62	5,031,060.00	14,623.64	5,045,683.64	A+	0.10
2.149% Due 12-12-19											
BERKSHIRE HATHAWAY FIN FRN			10,000,000	100.00	10,000,000.00	100.45	10,044,540.00	11,830.12	10,056,370.12	AA	0.20
2.028% Due 01-10-20			05 000 000	400.00	05 000 000 00	100.10	05 000 000 00	40.740.04	05 000 540 04		0.40
WELLS FARGO & COMPANY CB FLOATER			25,000,000	100.00	25,000,000.00	100.12	25,028,800.00	10,749.94	25,039,549.94	AA-	0.49
1.935% Due 01-15-20											
US BANK NA CINCINNATI-FRN-1			10.000.000	100.00	10,000,000.00	100 24	10,023,650.00	3,275.92	10,026,925.92	AA-	0.20
1.685% Due 01-24-20			.0,000,000	100.00	. 0,000,000.00	100.2-7	10,020,000.00	0,210.02	10,020,020.02	, , ,	0.20

PORTFOLIO APPRAISAL SAN MATEO COUNTY POOL

Security	Call Date One	Call Price One	Quantity	Unit Cost	Total Cost	Market Price	Market Value	Accrued Interest	Market Value + Accrued Interest	S&P	Pct Assets
ROYAL BANK OF CANADA-FRN 1.867% Due 03-02-20			15,000,000	100.00	15,000,000.00	100.33	15,049,950.00	46,684.50	15,096,634.50	AA-	0.30
APPLE INCFRN			5,000,000	100.00	5,000,000.00	99.97	4,998,650.00	15,515.66	5,014,165.66	AA+	0.10
1.379% Due 05-11-20 BANK OF MONTREAL-FRN 2.028% Due 06-15-20			15,000,000	100.00	15,000,000.00	100.49	15,073,185.00	39,724.60	15,112,909.60	A+	0.30
BANK OF NY MELLON CORPFRN			5,000,000	100.00	5,000,000.00	101.46	5,072,765.00	22,751.77	5,095,516.77	Α	0.10
2.184% Due 08-17-20 CANADIAN IMPERIAL BK OF COMM NY CD FLTR			25,000,000	100.00	25,000,000.00	100.11	25,027,500.00	36,218.18	25,063,718.18	A+	0.49
2.006% Due 10-05-20 TORONTO-DOMINION BANK 1.984% Due 01-25-21			5,000,000	100.00	5,000,000.00	100.05	5,002,360.00	1,653.72	5,004,013.72	AA-	0.10
UNITED PARCEL SERVICE-FRN			10,000,000	100.00	10,000,000.00	100.00	10,000,400.00	13,024.08	10,013,424.08	A+	0.20
1.563% Due 04-01-21 WELLS FARGO & COMPANY-FRN-1 2.343% Due 02-11-22	02-11-21	100.00	10,000,000	100.00	10,000,000.00	101.55	10,154,810.00	52,715.02	10,207,525.02	Α	0.20
UNITED PARCEL SERVICE-FRN 1.694% Due 05-16-22			5,000,000	100.00	5,000,000.00	100.63	5,031,710.00	39,530.63	5,071,240.63	A+	0.10
			294,200,000	2	294,210,892.00		295,030,142.20	633,118.29	295,663,260.49		5.82
CORPORATE BONDS IBM CORP.			5,000,000	99.69	4,984,750.00	99.99	4,999,500.00	10,937.50	5,010,437.50	A+	0.10
1.125% Due 02-06-18 IBM CORP.			5,000,000	100.29	5,014,293.75	99.99	4,999,500.00	10,937.50	5,010,437.50	A+	0.10
1.125% Due 02-06-18 ELI LILLY & CO 1.250% Due 03-01-18			5,000,000	99.91	4,995,600.00	99.96	4,997,905.00	26,041.67	5,023,946.67	AA-	0.10
EXXON MOBIL CORPORATION			20,000,000	100.49	20,098,328.89	99.99	19,998,400.00	17,587.78	20,015,987.78	AA+	0.39
1.439% Due 03-01-18 CHEVRON CORP 1.365% Due 03-02-18			15,000,000	100.00	15,000,000.00	99.99	14,998,200.00	84,743.75	15,082,943.75	AA-	0.30
CHEVRON CORP			10,000,000	100.03	10,003,000.00	99.99	9,998,800.00	56,495.83	10,055,295.83	AA-	0.20
1.365% Due 03-02-18 EXXON MOBIL CORPORATION 1.305% Due 03-06-18			12,000,000	100.00	12,000,000.00	99.98	11,997,120.00	63,075.00	12,060,195.00	AA+	0.24
BANK OF MONTREAL 1.400% Due 04-10-18			15,000,000	99.94	14,990,400.00	99.92	14,988,600.00	64,750.00	15,053,350.00	A+	0.30

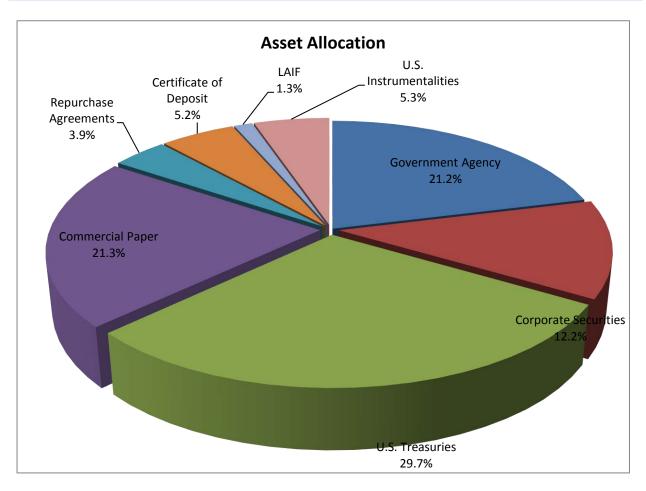
PORTFOLIO APPRAISAL SAN MATEO COUNTY POOL

Security	Call Date One	Call Price One	Quantity	Unit Cost	Total Cost	Market Price	Market Value	Accrued Interest	Market Value + Accrued Interest	S&P	Pct Assets
MICROSOFT CORP.			5,000,000	99.94	4,996,850.00	99.85	4,992,310.00	12,500.00	5,004,810.00	AAA	0.10
1.000% Due 05-01-18 APPLE INC.			15,000,000	99.63	14,944,650.00	99.84	14,976,150.00	36,666.67	15,012,816.67	AA+	0.30
1.000% Due 05-03-18 BERKSHIRE HATHAWAY FIN.			8,000,000	99.94	7,995,360.00	99.80	7,984,008.00	21,955.56	8,005,963.56	AA	0.16
1.300% Due 05-15-18 BERKSHIRE HATHAWAY FIN.			15,000,000	99.72	14,958,300.00	99.80	14,970,015.00	41,166.67	15,011,181.67	AA	0.30
1.300% Due 05-15-18 CHEVRON CORP			10,000,000	100.00	10,000,000.00	99.96	9,995,600.00	17,657.22	10,013,257.22	AA-	0.20
1.718% Due 06-24-18 BERKSHIRE HATHAWAY INC			5,000,000	99.99	4,999,400.00	99.59	4,979,550.00	26,513.89	5,006,063.89	AA	0.10
1.150% Due 08-15-18 BANK OF MONTREAL			10,000,000	100.00	9,999,600.00	99.65	9,965,330.00	57,375.00	10,022,705.00	A+	0.20
1.350% Due 08-28-18 TORONTO-DOMINION BANK			15,000,000	99.98	14,997,300.00	99.65	14,947,065.00	87,604.17	15,034,669.17	AA-	0.29
1.450% Due 09-06-18 CHEVRON CORP			10,000,000	100.00	10,000,000.00	99.89	9,988,520.00	37,291.67	10,025,811.67	AA-	0.20
1.790% Due 11-16-18 WELLS FARGO BANK NA			20,000,000	99.92	19,983,400.00	99.78	19,956,500.00	63,000.00	20,019,500.00	AA-	0.39
1.800% Due 11-28-18 EXXON MOBIL CORPORATION			5,000,000	100.26	5,013,150.00	99.49	4,974,280.00	35,583.33	5,009,863.33	AA+	0.10
1.708% Due 03-01-19 EXXON MOBIL CORPORATION			15,000,000	100.00	15,000,000.00	99.71	14,956,065.00	103,076.67	15,059,141.67	AA+	0.29
1.819% Due 03-15-19 PEPSICO INC.			10,000,000	99.92	9,992,500.00	99.19	9,919,140.00	38,319.44	9,957,459.44	A+	0.20
1.550% Due 05-02-19 3M COMPANY			15,000,000	99.43	14,915,100.00	99.11	14,867,115.00	31,145.83	14,898,260.83	AA-	0.29
1.625% Due 06-15-19 WALT DISNEY COMPANY/THE			5,000,000	99.66	4,983,200.00	98.06	4,903,250.00	2,309.03	4,905,559.03	A+	0.10
0.875% Due 07-12-19 BANK OF MONTREAL			10,000,000	99.90	9,990,400.00	98.65	9,864,570.00	5,416.67	9,869,986.67	A+	0.19
1.500% Due 07-18-19 PROCTER & GAMBLE CO			10,000,000	99.96	9,996,500.00	99.14	9,913,770.00	47,638.89	9,961,408.89	AA-	0.20
1.750% Due 10-25-19 US BANK NA			10,000,000	99.91	9,991,000.00	99.46	9,946,220.00	54,895.83	10,001,115.83	AA-	0.20
2.125% Due 10-28-19 ROYAL BANK OF CANADA 2.150% Due 03-06-20			15,000,000	99.90	14,985,150.00	99.26	14,889,090.00	129,895.83	15,018,985.83	AA-	0.29

PORTFOLIO APPRAISAL SAN MATEO COUNTY POOL

Security	Call Date One	Call Price One	Quantity	Unit Cost	Total Cost	Market Price	Market Value	Accrued Interest	Market Value + Accrued Interest	S&P	Pct Assets
UNITED PARCEL SERVICE 2.050% Due 04-01-21			20,000,000	99.84	19,968,400.00	98.50	19,699,180.00	136,666.67	19,835,846.67	A+	0.39
TORONTO-DOMINION BANK 2.125% Due 04-07-21			10,000,000	99.83	9,983,000.00	98.13	9,812,540.00	67,291.67	9,879,831.67	AA-	0.19
2.120% 540 01 07 21			325,000,000	3	324,779,632.64		323,478,293.00	1,388,539.72	324,866,832.72		6.38
TOTAL PORTFOLIO		:	5,106,293,000	5,0	092,849,624.13		5,070,838,432.21	9,609,211.99	5,080,447,644.20		100.00

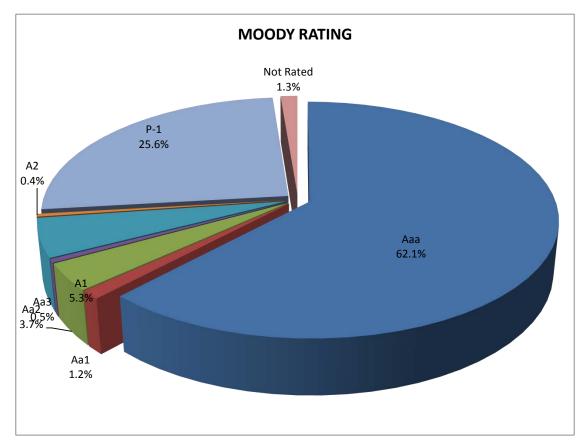
San Mateo County Treasurer - Asset Allocation as of January 31, 2018



Sector:	Market Value:*	
Government Agency	1,075,146,323	21.2%
Corporate Securities	620,530,093	12.2%
U.S. Treasuries	1,507,226,351	29.7%
Commercial Paper	1,082,176,820	21.3%
Repurchase Agreements	196,750,000	3.9%
Certificate of Deposit	265,939,985	5.2%
LAIF	65,032,933	1.3%
U.S. Instrumentalities	267,645,139	5.3%
Totals	5,080,447,644	100.0%

^{*}Market Values listed include accrued interest for the reported period.

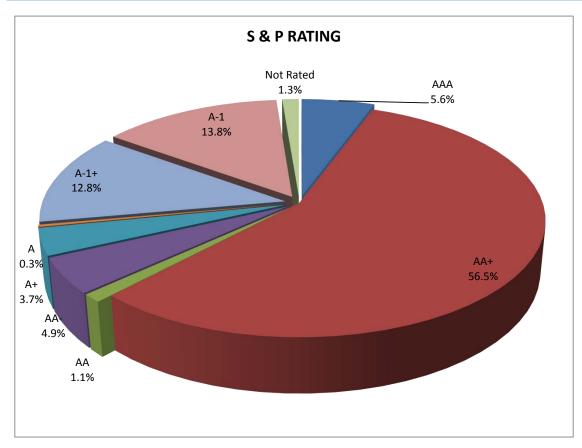
San Mateo County Treasurer - Credit Quality as of January 31, 2018



Rating:	Market Value:*	
	2.452.604.464	60.40/
Aaa	3,153,681,161	62.1%
Aa1	60,164,189	1.2%
Aa2	188,390,327	3.7%
Aa3	24,859,670	0.5%
A1	269,828,879	5.3%
A2	20,137,031	0.4%
P-1	1,298,353,455	25.6%
Not Rated	65,032,933	1.3%
Totals	5,080,447,644	100.0%

^{*}Market Values listed include accrued interest for the reported period.

San Mateo County Treasurer - Credit Quality as of January 31, 2018



Rating:	Market Value:*	
AAA	285,096,482	5.6%
AA+	2,868,982,682	56.5%
AA	58,154,867	1.1%
AA-	250,372,262	4.9%
A+	189,388,571	3.7%
A	15,303,042	0.3%
A-1+	647,887,665	12.8%
A-1	700,229,140	13.8%
Not Rated	65,032,933	1.3%
Totals	5,080,447,644	100.0%

^{*}Market Values listed include accrued interest for the reported period.

DIVERSIFICATION REPORT

Portf. Par Value 5,106,293,000.00
January 31, 2018 3% = 153,188,790

January 31, 2010					370 -	153,188,790	
	US INSTRUMENTALITIES	CORP. BOND-fltr	CORPORATE BD	COMM. PAPER	CERTF. DEPOSIT	TOTAL	% to Portfolio
Apple Inc.		35,000,000	15,000,000			50,000,000	0.98%
Bank of Montreal		27,000,000	35,000,000		75,000,000	137,000,000	2.68%
Bank of New York		5,000,000		124,600,000		129,600,000	2.54%
Bank Tokyo-MIT UFJ NY				156,000,000		156,000,000	3.06%
Berkshire Hathaway		20,000,000	28,000,000			48,000,000	0.94%
Canadian Imperial Holding		25,000,000		95,000,000		120,000,000	2.35%
Chevron Corp.			45,000,000			45,000,000	0.88%
Cisco Systems Inc		10,000,000				10,000,000	0.20%
Cooperatieve RaboBank UA				125,000,000		125,000,000	2.45%
Credit Suisse				20,000,000		20,000,000	0.39%
Eli Lilly & Co.			5,000,000			5,000,000	0.10%
Exxon Mobil			52,000,000	45,000,000		97,000,000	1.90%
General Electric				131,000,000		131,000,000	2.57%
Intl Bk Recon & Develop	269,500,000					269,500,000	5.28% ехемрт
IBM Corp.		30,000,000	10,000,000			40,000,000	0.78%
3M Company			15,000,000			15,000,000	0.29%
Merck & Co. Inc.		10,000,000				10,000,000	0.20%
Microsoft Corp.			5,000,000			5,000,000	0.10%
NATIXIS NY BRANCH				106,000,000		106,000,000	2.08%
PG			10,000,000			10,000,000	0.20%
PEP			10,000,000			10,000,000	0.20%
Royal Bank of Canada		25,000,000	15,000,000			40,000,000	0.78%
Svenska Handelsbanken AB		10,000,000				10,000,000	0.20%
Swedbank				140,000,000		140,000,000	2.74%
Toronto Dominion Bank		25,000,000	25,000,000		90,000,000	140,000,000	2.74%
Toyota Motor Credit				143,000,000		143,000,000	2.80%
United Parcel Service		15,000,000	20,000,000			35,000,000	0.69%
US Bank of Cincinnati		22,200,000	10,000,000			32,200,000	0.63%
Walt Disney			5,000,000			5,000,000	0.10%
Wells Fargo		35,000,000	20,000,000		100,000,000	155,000,000	3.04%
	269,500,000	294,200,000	325,000,000	1,085,600,000	265,000,000	2,239,300,000	43.85%

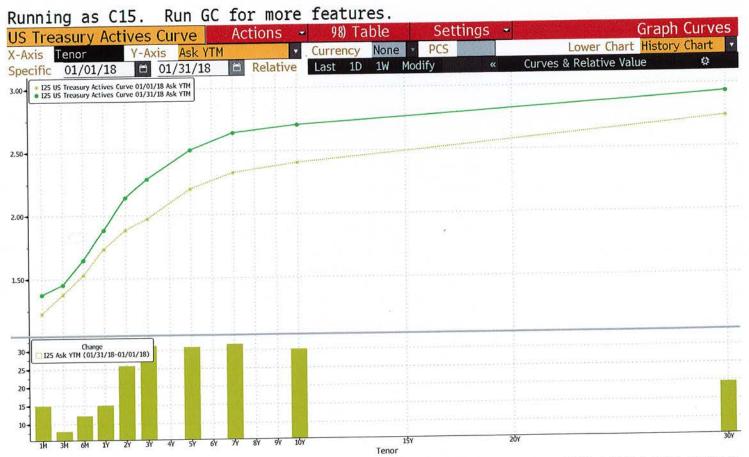
ROLLING YEAR PROJECTED CASH FLOW

Last updated: 01/31/18					<u>RUI</u>	LLING YEAR	PROJECTI	ED CASH FL	<u>Ovv</u>				
n (000s)	FEBRUARY	MARCH	APRIL	MAY	<u>JUNE</u>	<u>JULY</u>	AUGUST	SEPTEMBER	OCTOBER	NOVEMBER	DECEMBER	<u>JANUARY</u>	TOTAL
CASH IN: Taxes:													
Secured	\$44,844.5	\$139,708.2	\$185,361.2	\$6,902.7	\$1,688.4	\$73.3	\$0.0	\$0.0	\$165,211.8	\$250,494.0	\$353,868.7	\$54,242.5	\$1,202,39
Unsecured	\$0.0	\$2.3	\$40.4	\$0.0	\$0.0	\$903.5	\$0.0	\$5.3	\$39.2	\$25.4	\$0.0	\$0.0	\$1,01
Supplemental Mixed	\$477.8 \$41,341.2	\$56.4 \$127,544.8	\$40.3 \$340,233.8	\$37.7 \$15,257.3	\$117.8 \$9,871.6	\$4,125.7 \$7,508.5	\$26,322.8 \$61,938.7	\$1,081.2 \$15,414.1	\$1,244.1 \$106,159.6	\$9.0 \$217,117.3	\$284.3 \$560,945.6	\$0.0 \$88,556.1	\$33,79 \$1,591,88
Automatics	\$47,745.5	\$46,184.4	\$27,827.4	\$56,522.0	\$46,758.6	\$56,291.2	\$39,911.7	\$4,092.8	\$61,799.6	\$4,216.6	\$500.0	\$22,514.1	\$414,36
Automatics - Schools Appt	\$16,271.5	\$24,880.5	\$10,926.4	\$9,389.1	\$14,630.8	\$873.2	\$9,987.2	\$15,032.3	\$26,173.4	\$16,708.6	\$36,009.9	\$19,084.3	\$199,96
Unscheduled Sub. (Lockbox)	\$25,020.3	\$25,635.4	\$25,560.9	\$9,976.0	\$10,382.2	\$18,505.0	\$27,397.2	\$35,353.9	\$22,552.8	\$17,962.6	\$43,053.3	\$23,438.3	\$284,837
Treasurer's Deposit	\$59,322.8	\$79,463.8	\$97,315.6	\$92,433.0	\$95,792.4	\$46,425.8	\$79,797.9	\$117,731.1	\$97,939.1	\$162,738.4	\$102,043.4	\$89,788.4	\$1,120,79
Hospitals (Treasurer's Office)	\$7,062.3	\$9,684.3	\$8,268.9	\$26,264.8	\$9,227.1	\$13,852.2	\$12,929.2	\$10,532.3	\$58,005.5	\$11,567.9	\$12,159.7	\$15,900.2	\$195,45
Revenue Services	\$271.6	\$352.0	\$270.4	\$308.6	\$401.2	\$276.3	\$316.4	\$269.9	\$285.6	\$303.8	\$221.1	\$248.2	\$3,52
Retirement Deposit	\$0.0	\$0.0	\$0.0	\$0.0	\$0.0	\$0.0	\$0.0	\$0.0	\$0.0	\$0.0	\$0.0	\$0.0	\$(
Housing Authority	\$3,059.7	\$3,726.4	\$2,874.4	\$4,534.9	\$7,998.5	\$7,169.8	\$3,864.0	\$3,128.6	\$3,539.8	\$3,130.6	\$6,931.9	\$5,216.8	\$55,175
TRAN	\$0.0	\$0.0	\$11,264.4	\$0.0	\$15,014.5	\$49,057.1	\$5,370.5	\$0.0	\$0.0	\$0.0	\$0.0	\$0.0	\$80,706
Other Deposits	\$4,197.7	\$2,375.4	\$1,651.8	\$6,358.6	\$4,300.5	\$656.2	\$5,861.4	\$15,481.3	\$40,343.1	\$10,386.2	\$18,775.5	\$11,201.9	\$121,589
Bond/BANS Proceeds	\$0.0	\$29,776.4	\$0.0	\$0.0	\$819.7	\$34,543.1	\$17,618.1	\$0.0	\$0.0	\$0.0	\$0.0	\$0.0	\$82,757
Coupon Interest	\$1,951.4	\$4,392.4	\$3,799.3	\$3,153.0	\$1,827.9	\$1,534.3	\$173.8	\$347.9	\$316.4	\$79.2	\$123.9	\$1,565.0	\$19,264
LAIF Withdrawal	\$0.0	\$0.0	\$0.0	\$0.0	\$0.0	\$0.0	\$0.0	\$0.0	\$0.0	\$0.0	\$0.0	\$0.0	\$
TOTAL CASH IN:	<u>\$251,566.3</u>	<u>\$493,782.7</u>	<u>\$715,435.2</u>	<u>\$231,137.7</u>	<u>\$218,831.2</u>	<u>\$241,795.2</u>	<u>\$291,488.9</u>	<u>\$218,470.7</u>	<u>\$583,610.0</u>	<u>\$694,739.6</u>	<u>\$1,134,917.3</u>	<u>\$331,755.8</u>	\$5,407,530
CASH OUT: Fax Apportionments: checks	(\$20,905.1)	(\$13,865.2)	(\$90,521.4)	(\$14,568.5)	(\$27,760.3)	\$0.0	\$0.0	\$0.0	\$0.0	(\$0.8)	\$0.0	(\$15,922.7)	(\$183,544
Outside Withdrawals	(\$34,252.3)	(\$32,215.8)	(\$38,149.8)	(\$16,551.6)	(\$43,343.4)	(\$35,958.9)	(\$25,755.0)	(\$19,575.3)	(\$23,671.3)	(\$40,996.7)	(\$101,514.9)	(\$12,432.9)	(\$424,417
Returned Checks/Miscellaneous	(\$10.0)	(\$20.1)	(\$15.5)	(\$10.3)	(\$4.8)	(\$30.6)	(\$166.3)	(\$13.5)	(\$130.9)	(\$19.1)	(\$64.7)	(\$31.8)	(\$51
TRAN	\$0.0	\$0.0	(\$19,575.8)	\$0.0	(\$78,370.1)	(\$30,228.8)	(\$70,005.5)	\$0.0	\$0.0	\$0.0	\$0.0	\$0.0	(\$198,18
Other Payments	(\$1,343.5)	(\$25,655.1)	(\$2,869.0)	(\$2,801.8)	\$0.0	(\$2,478.9)	(\$2,500.0)	(\$57,863.9)	(\$32,097.4)	(\$7,453.9)	(\$44,898.6)	(\$48,548.2)	(\$228,51
O Bond/BANS Payments	(\$18,631.1)	(\$25,655.1)	(\$2,868.9)	\$0.0	\$0.0	(\$30,228.7)	(\$70,005.5)	(\$83,967.3)	(\$7,105.9)	\$0.0	\$0.0	(\$13,517.5)	(\$251,98
lousing Authority	(\$3,012.9)	(\$3,394.4)	(\$3,354.0)	(\$3,828.3)	(\$8,143.1)	(\$4,662.4)	(\$3,297.3)	(\$2,695.0)	(\$3,415.4)	(\$4,721.2)	(\$5,856.2)	(\$6,997.3)	(\$53,37
Payroll - County	(\$43,660.2)	(\$59,087.0)	(\$47,793.7)	(\$50,455.0)	(\$44,056.3)	(\$44,151.4)	(\$44,528.2)	(\$59,098.8)	(\$51,725.4)	(\$46,648.1)	(\$45,122.2)	(\$46,042.0)	(\$582,36
Schools	(\$68,379.9)	(\$67,914.8)	(\$68,100.4)	(\$57,563.6)	(\$79,678.1)	(\$44,640.8)	(\$46,994.8)	(\$66,145.0)	(\$71,090.2)	(\$70,390.1)	(\$88,008.9)	(\$51,942.6)	(\$780,84
Retirement	(\$15,288.9)	(\$14,980.2)	(\$16,133.5)	(\$27,108.0)	(\$16,133.0)	(\$16,543.1)	(\$16,539.6)	(\$15,988.9)	(\$16,165.0)	(\$16,133.7)	(\$16,268.2)	(\$16,268.2)	(\$203,55
School Vendors	(\$58,013.7)	(\$60,865.4)	(\$56,555.5)	(\$66,802.2)	(\$73,474.6)	(\$60,713.1)	(\$79,316.2)	(\$58,001.6)	(\$65,730.9)	(\$51,883.5)	(\$61,783.4)	(\$49,920.7)	(\$743,06
Controllers 10090	(\$51,138.9)	(\$84,958.0)	(\$60,448.0)	(\$63,204.9)	(\$70,629.2)	(\$86,147.2)	(\$45,084.0)	(\$57,318.9)	(\$63,633.0)	(\$64,095.4)	(\$211,827.1)	(\$125,559.1)	(\$984,04
SMCCCD	(\$15,746.0)	(\$22,796.0)	(\$16,896.9)	(\$15,800.6)	(\$15,221.6)	(\$18,039.3)	(\$16,442.5)	(\$18,630.6)	(\$21,300.7)	(\$21,926.3)	(\$28,894.0)	(\$28,894.0)	(\$211,69
Other ARS Debits	(\$16,653.4)	(\$19,964.6)	(\$10,819.8)	(\$31,437.1)	(\$30,955.7)	(\$25,556.1)	(\$15,704.3)	(\$11,952.5)	(\$18,952.6)	(\$15,720.3)	(\$27,561.6)	(\$19,623.5)	(\$244,90
LAIF	\$0.0	\$0.0	\$0.0	\$0.0	\$0.0	\$0.0	\$0.0	\$0.0	\$0.0	\$0.0	\$0.0	\$0.0	\$(
OTAL CASH OUT:	(\$347,035.9)	(\$431,371.7)	(\$434,102.2)	(\$350,131.9)	(\$487,770.2)	(\$399,379.3)	(\$436,339.2)	(\$451,251.3)	(\$375,018.7)	(\$339,989.1)	(\$631,799.8)	(\$435,700.5)	(\$5,119,889
TOTAL ESTIMATED CASH FLOW QUARTERLY CASH FLOW TOTALS	(95,469.7)	62,411.0 (33,058.7)	281,333.0	(118,994.2)	(268,939.0) (106,600.1)	(157,584.1)	(144,850.2)	(232,780.6) (535,214.9)	208,591.3	354,750.5	503,117.5 1,066,459.4	(103,944.7)	\$287,64 \$391,58
*MATURING SECURITIES	\$529,623.0	\$1,057,500.0	\$389,600.0	\$789,000.0	\$378,815.0	\$65,000.0	\$15,000.0	\$100,000.0	\$65,000.0	\$50,000.0	\$10,000.0	\$65,000.0	\$3,514,538
* Excludes any overnight investment													
Possible Calls	\$25,000.0	\$50,000.0	\$47,500.0	\$20,000.0	\$0.0	\$15,000.0	\$0.0	\$0.0	\$0.0	\$0.0	\$0.0	\$7,500.0	\$165,000

MONTHLY YIELD CURVE

January 31, 2018

Page 1 of 2

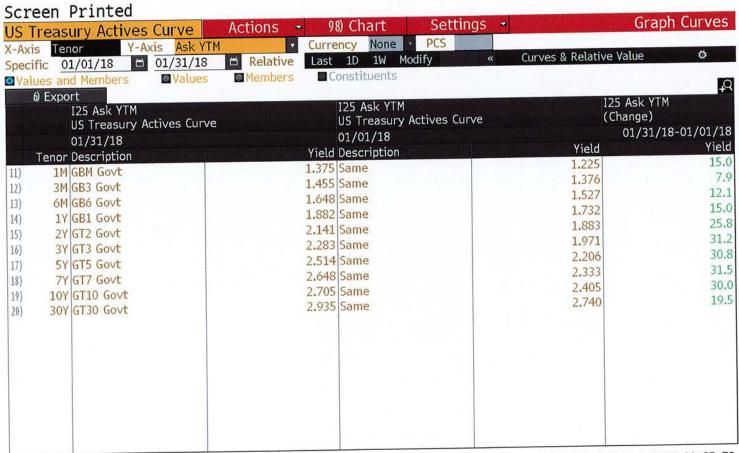


SN 852982 EST GMT-5:00 G599-5352-1 01-Feb-2018 11:02:42

MONTHLY YIELD CURVE

January 31, 2018

Page 2 of 2



SN 852982 EST GMT-5:00 G599-5352-1 01-Feb-2018 11:02:50